



# Inductive proximity sensors XS, inductive sensor XS8 40x40x70, PBT, Sn20 mm, 12...48 VDC, M12

XS8C2A1PCM12

#### Main

Range of product	Telemecanique Inductive proximity sensors XS
Series name	General purpose
Sensor type	Inductive proximity sensor
Device application	Mobile equipment
Sensor name	XS8
Sensor design	Form 40 x 40 x 70
Size	70 mm
Body type	Fixed
Detector flush mounting acceptance	Flush mountable
Material	Plastic
Enclosure material	PBT
Type of output signal	Discrete
Wiring technique	3-wire
[Sn] nominal sensing distance	20 mm
Discrete output function	1 NO + 1 NC
Output circuit type	DC
Discrete output type	PNP
Electrical connection	Male connector M12, 4 pins
[Us] rated supply voltage	1248 V DC with reverse polarity protection
Switching capacity in mA	<= 200 mA with overload and short-circuit protection
IP degree of protection	IP67 conforming to IEC 60529 IP65 conforming to IEC 60529 IP69K conforming to DIN 40050

#### Complementary

Safety level	SIL 2 conforming to EN/IEC 61508	
	PL = d conforming to EN/ISO 13849-1	
	SILCL 2 conforming to IEC 62061	

Safety reliability data MTTFd = 1546 years PFHd = 7.4E-8 1/h

SFF = 92 %

DC = 75 % with appropriate safety controller

Detection face	5 positions turret head
Front material	PBT
Operating zone	016 mm
Differential travel	315% of Sr
Repeat accuracy	<= 3% of Sr
Status LED	Supply on: 1 LED (green) Output state: 1 LED (yellow)
Supply voltage limits	1058 V DC
Switching frequency	<= 300 Hz
Maximum voltage drop	<2 V (closed)
Current consumption	015 mA no-load
Maximum delay first up	7.5 ms
Maximum delay response	1.2 ms
Maximum delay recovery	1.8 ms
Marking	CE
Height	40 mm
Length	40 mm
Width	70 mm
Net weight	0.149 kg
Environment	
Product certifications	CCC TÜV E2 UL CSA
Ambient air temperature for operation	-2570 °C
Ambient air temperature for storage	-4085 °C
Vibration resistance	25 gn amplitude = +/- 2 mm (f = 1055 Hz) conforming to IEC 60068-2-6
Shock resistance	50 gn for 11 ms conforming to EN 60068-2-27
Packing Units	
Unit Type of Package 1	PCE
Number of Units in Package 1	1
Package 1 Height	8.9 cm
Package 1 Width	4.3 cm
Package 1 Length	4.7 cm
Package 1 Weight	150.0 g
Unit Type of Package 2	S02
Number of Units in Package 2	42

15 cm

30 cm

40 cm

6.728 kg

P06

Package 2 Height

Package 2 Width

Package 2 Length

Package 2 Weight

Unit Type of Package 3

Number of Units in Package 3	672
Package 3 Height	75 cm
Package 3 Width	60 cm
Package 3 Length	80 cm
Package 3 Weight	117 kg
Offer Sustainability	
Sustainable offer status	Green Premium product
REACh Regulation	REACh Declaration
EU RoHS Directive	Pro-active compliance (Product out of EU RoHS legal scope) EU RoHS Declaration
Mercury free	Yes
RoHS exemption information	Yes
Environmental Disclosure	Product Environmental Profile
California proposition 65	WARNING: This product can expose you to chemicals including: Diisononyl phthalate (DINP), which is known to the State of California to cause cancer, and Di-isodecyl phthalate (DIDP), which is known to the State of California to cause birth defects or other reproductive harm. For more information go to www.P65Warnings.ca.gov

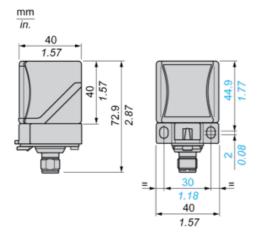
## **Contractual warranty**

Warranty 18 months

# XS8C2A1PCM12

**Dimensions Drawings** 

#### **Dimensions**

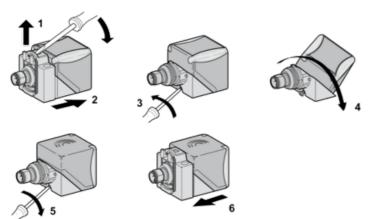


# XS8C2A1PCM12

Mounting and Clearance

#### Mounting

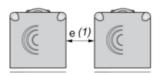
#### **Head Positions**



#### **Setting-up Precautions**

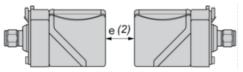
#### **Minimum Mounting Distances (mm)**

Side by Side



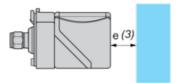
**e (1) ≥** 80

Face to Face



**e (2) ≥** 160

Facing a Metal Object



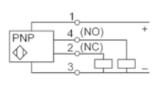
**e (3) ≥** 60

# XS8C2A1PCM12

Connections and Schema

#### Wiring Schemes

#### 4-Wire DC

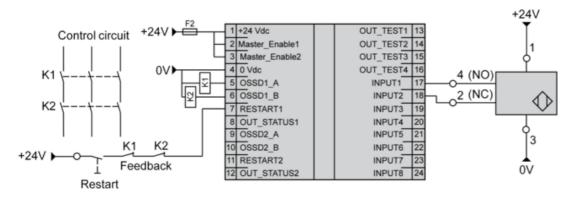


## XS8C2A1PCM12

Connections and Schema

#### SIL 2 Wiring Scheme

#### With Preventa XPSMF40 Safety PLC



SFF : (Safe Failure Fraction): 92,68 % DC : (Diagnosis Coverage): 75,8 %

#### Recommended replacement(s)