



Power relay, Harmony, DIN rail or panel mount relay, 30A, 2NO, 24V DC

RPF2ABD

Main

Range of product	Harmony Electromechanical Relays
Series name	Power
Product or component type	DIN rail/panel mount relay
Device short name	RPF
Contacts type and composition	2 NO
[Uc] control circuit voltage	24 V DC
Control type	Without lockable test button
Shape of pin	Flat
Contacts material	Silver tin oxide
[Ithe] conventional enclosed thermal current	25 A at -4055 °C relays side by side without a gap 30 A at -4055 °C 13 mm gap between two relays
Resistive rated load	25 A at 28 V DC 30 A at 250 V AC
Utilisation coefficient	10 %

Complementary

Mounting support	DIN rail Panel
Control circuit voltage limits	19.226.4 V
[le] rated operational current	30 A at 277 V (AC) NO conforming to UL 20 A at 28 V (DC) NO conforming to UL 30 A at 250 V (AC) NO conforming to IEC 25 A at 28 V (DC) NO conforming to IEC
[Ui] rated insulation voltage	250 V conforming to IEC 300 V conforming to UL
[Uimp] rated impulse withstand voltage	4 kV during 1.2/50 μs
Maximum switching voltage	250 V conforming to IEC
Maximum switching capacity	7500 VA/700 W
Minimum recommended switching capacity	6000 mW 500 mA / 12 V for NO
Operating rate	<= 1200 cycles/hour under load <= 18000 cycles/hour no-load
Mechanical durability	5000000 cycles

Electrical durability	100000 cycles for resistive load
Average coil consumption	1.7 W
Drop-out voltage threshold	>= 0.1 Uc
Operate time	25 ms
Release time	25 ms
Average resistance	350 Ohm at 20 °C +/- 10 %
Safety reliability data	B10d = 100000
Protection category	RT II
Test levels	Level A group mounting
Operating position	Any position
CAD overall width	33.7 mm
CAD overall height	68.5 mm
CAD overall depth	39.2 mm
Net weight	0.082 kg
Device presentation	Complete product
Environment	
Dielectric strength	2000 V AC between poles with basic 4000 V AC between coil and contact with reinforced 1500 V AC between contacts with micro disconnection
Standards	CSA C22.2 No 14 UL 508 EN/IEC 61810-1
Product certifications	CSA CE GOST UL
Ambient air temperature for storage	CE GOST
Ambient air temperature for	CE GOST UL
Ambient air temperature for storage Ambient air temperature for	CE GOST UL -4085 °C
Ambient air temperature for storage Ambient air temperature for operation	CE GOST UL -4085 °C -4055 °C 3 gn, amplitude = +/- 1 mm (f = 10150 Hz)5 cycles in operation
Ambient air temperature for storage Ambient air temperature for operation Vibration resistance	CE GOST UL -4085 °C -4055 °C 3 gn, amplitude = +/- 1 mm (f = 10150 Hz)5 cycles in operation 10 gn, amplitude = +/- 1 mm (f = 10150 Hz)5 cycles not operating
Ambient air temperature for storage Ambient air temperature for operation Vibration resistance IP degree of protection	CE GOST UL -4085 °C -4055 °C 3 gn, amplitude = +/- 1 mm (f = 10150 Hz)5 cycles in operation 10 gn, amplitude = +/- 1 mm (f = 10150 Hz)5 cycles not operating IP40 conforming to EN/IEC 60529 10 gn for in operation
Ambient air temperature for storage Ambient air temperature for operation Vibration resistance IP degree of protection Shock resistance Pollution degree	CE GOST UL -4085 °C -4055 °C 3 gn, amplitude = +/- 1 mm (f = 10150 Hz)5 cycles in operation 10 gn, amplitude = +/- 1 mm (f = 10150 Hz)5 cycles not operating IP40 conforming to EN/IEC 60529 10 gn for in operation 30 gn for not operating
Ambient air temperature for storage Ambient air temperature for operation Vibration resistance IP degree of protection Shock resistance Pollution degree Packing Units	CE GOST UL -4085 °C -4055 °C 3 gn, amplitude = +/- 1 mm (f = 10150 Hz)5 cycles in operation 10 gn, amplitude = +/- 1 mm (f = 10150 Hz)5 cycles not operating IP40 conforming to EN/IEC 60529 10 gn for in operation 30 gn for not operating 3
Ambient air temperature for storage Ambient air temperature for operation Vibration resistance IP degree of protection Shock resistance Pollution degree Packing Units Unit Type of Package 1	CE GOST UL -4085 °C -4055 °C 3 gn, amplitude = +/- 1 mm (f = 10150 Hz)5 cycles in operation 10 gn, amplitude = +/- 1 mm (f = 10150 Hz)5 cycles not operating IP40 conforming to EN/IEC 60529 10 gn for in operation 30 gn for not operating 3 Db
Ambient air temperature for storage Ambient air temperature for operation Vibration resistance IP degree of protection Shock resistance Pollution degree Packing Units Unit Type of Package 1 Number of Units in Package 1	CE GOST UL -4085 °C -4055 °C 3 gn, amplitude = +/- 1 mm (f = 10150 Hz)5 cycles in operation 10 gn, amplitude = +/- 1 mm (f = 10150 Hz)5 cycles not operating IP40 conforming to EN/IEC 60529 10 gn for in operation 30 gn for not operating 3 Db
Ambient air temperature for storage Ambient air temperature for operation Vibration resistance IP degree of protection Shock resistance Pollution degree Packing Units Unit Type of Package 1 Number of Units in Package 1 Package 1 Height	CE GOST UL -4085 °C -4055 °C 3 gn, amplitude = +/- 1 mm (f = 10150 Hz)5 cycles in operation 10 gn, amplitude = +/- 1 mm (f = 10150 Hz)5 cycles not operating IP40 conforming to EN/IEC 60529 10 gn for in operation 30 gn for not operating 3 Db 1 4.5 cm
Ambient air temperature for storage Ambient air temperature for operation Vibration resistance IP degree of protection Shock resistance Pollution degree Packing Units Unit Type of Package 1 Number of Units in Package 1 Package 1 Height Package 1 Width	CE GOST UL -4085 °C -4055 °C 3 gn, amplitude = +/- 1 mm (f = 10150 Hz)5 cycles in operation 10 gn, amplitude = +/- 1 mm (f = 10150 Hz)5 cycles not operating IP40 conforming to EN/IEC 60529 10 gn for in operation 30 gn for not operating 3 Db 1 4.5 cm
Ambient air temperature for storage Ambient air temperature for operation Vibration resistance IP degree of protection Shock resistance Pollution degree Packing Units Unit Type of Package 1 Number of Units in Package 1 Package 1 Height	CE GOST UL -4085 °C -4055 °C 3 gn, amplitude = +/- 1 mm (f = 10150 Hz)5 cycles in operation 10 gn, amplitude = +/- 1 mm (f = 10150 Hz)5 cycles not operating IP40 conforming to EN/IEC 60529 10 gn for in operation 30 gn for not operating 3 Db 1 4.5 cm
Ambient air temperature for storage Ambient air temperature for operation Vibration resistance IP degree of protection Shock resistance Pollution degree Packing Units Unit Type of Package 1 Number of Units in Package 1 Package 1 Height Package 1 Width	CE GOST UL -4085 °C -4055 °C 3 gn, amplitude = +/- 1 mm (f = 10150 Hz)5 cycles in operation 10 gn, amplitude = +/- 1 mm (f = 10150 Hz)5 cycles not operating IP40 conforming to EN/IEC 60529 10 gn for in operation 30 gn for not operating 3 Db 1 4.5 cm
Ambient air temperature for storage Ambient air temperature for operation Vibration resistance IP degree of protection Shock resistance Pollution degree Packing Units Unit Type of Package 1 Number of Units in Package 1 Package 1 Height Package 1 Width Package 1 Length	CE GOST UL -4085 °C -4055 °C 3 gn, amplitude = +/- 1 mm (f = 10150 Hz)5 cycles in operation 10 gn, amplitude = +/- 1 mm (f = 10150 Hz)5 cycles not operating IP40 conforming to EN/IEC 60529 10 gn for in operation 30 gn for not operating 3 Db 1 4.5 cm 19.8 cm
Ambient air temperature for storage Ambient air temperature for operation Vibration resistance IP degree of protection Shock resistance Pollution degree Packing Units Unit Type of Package 1 Number of Units in Package 1 Package 1 Height Package 1 Width Package 1 Length Package 1 Weight	CE GOST UL -4085 °C -4055 °C 3 gn, amplitude = +/- 1 mm (f = 10150 Hz)5 cycles in operation 10 gn, amplitude = +/- 1 mm (f = 10150 Hz)5 cycles not operating IP40 conforming to EN/IEC 60529 10 gn for in operation 30 gn for not operating 3 Db 1 4.5 cm 19.8 cm

14.5 cm

Package 2 Width

Package 2 Length	19.8 cm
Package 2 Weight	879 g
Unit Type of Package 3	S02
Number of Units in Package 3	60
Package 3 Height	15 cm
Package 3 Width	30 cm
Package 3 Length	40 cm
Package 3 Weight	5.743 kg

Offer Sustainability

Sustainable offer status	Green Premium product
REACh Regulation	REACh Declaration
REACh free of SVHC	Yes
EU RoHS Directive	Pro-active compliance (Product out of EU RoHS legal scope) EU RoHS Declaration
Toxic heavy metal free	Yes
Mercury free	Yes
China RoHS Regulation	China RoHS declaration
RoHS exemption information	Yes
Environmental Disclosure	Product Environmental Profile
WEEE	The product must be disposed on European Union markets following specific waste collection and never end up in rubbish bins
California proposition 65	WARNING: This product can expose you to chemicals including: Nickel compounds, which is known to the State of California to cause cancer, and Di-isodecyl phthalate (DIDP), which is known to the State of California to cause birth defects or other reproductive harm. For more information go to www.P65Warnings.ca.gov

Contractual warranty

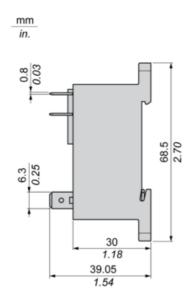
Warranty 18 months

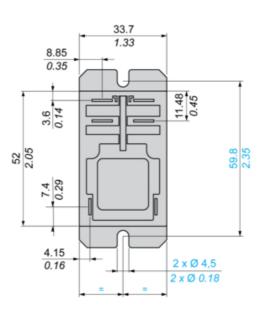
Product data sheet

RPF2ABD

Dimensions Drawings

Dimensions



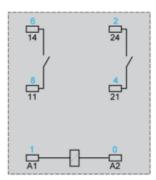


Product data sheet

RPF2ABD

Connections and Schema

Wiring Diagram



Symbols shown in blue correspond to Nema marking.

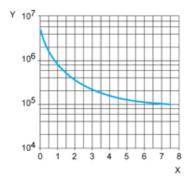
Product data sheet

RPF2ABD

Performance Curves

Electrical Durability of Contacts

AC Resistive load

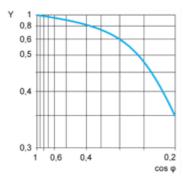


X Switching capacity (kVA)

Y Durability (number of operating cycles)

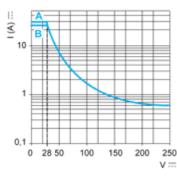
AC Reduction coefficient for inductive load (depending on power factor $\cos \phi$)

Durability (inductive load) = durability (resistive load) x reduction coefficient.



Y reduction coefficient

Maximum switching capacity on DC resistive load



A 30 A

B 25 A

Note: These are typical curves, actual durability depends on load, environment, duty cycle, etc.

Recommended replacement(s)