Product datasheet

Specification





3-phase control relay, Harmony Control Relays, 8A, 2CO, undervoltage detection, 380…480V AC

RM22TU23

Main

Range Of Product	Harmony Control Relays	
Relay Type	Control relay	
Product Or Component Type	3-phase control relay	
Network Number Of Phases	3 phases	
Relay Name	RM22TR	
Relay Monitored Parameters	Undervoltage detection Phase sequence Phase failure detection	
Time Delay Type	Without	
Switching Capacity In Va	2000 VA	
Measurement Range	380480 V voltage AC	
Contacts Type And Composition	2 C/O	

Complementary

Joinpromontar y	
Reset Time	1500 ms at maximum voltage
Maximum Switching Voltage	250 V AC
Minimum Switching Current	10 mA at 5 V DC
Maximum Switching Current	8 A AC
[Us] Rated Supply Voltage	AC/DC
Supply Voltage Limits	304576 V AC
Operating Limits	- 20 % + 20 % Un
Power Consumption In Va	15 VA at 480 V AC 60 Hz
Voltage Detection Threshold	< 100 V AC
Supply Voltage Frequency	5060 Hz +/- 10 %
Output Contacts	2 C/O
Setting Accuracy Of The Switching Threshold	+/- 10 % of the full scale
Switching Threshold Drift	<= 0.05 % per degree centigrade depending permissible ambient air temperature <= 1 % within the supply voltage range
Setting Accuracy Of Time Delay	10 P
Time Delay Drift	<= 0.05 % per degree centigrade depending permissible ambient air temperature <= 1 % within the supply voltage range
Hysteresis	2 % fixed of selectable
Run-Up Delay At Power-Up	650 ms

Maximum Measuring Cycle	150 ms measurement cycle as true rms value	
Threshold Adjustment Voltage	220 % of Un selected	
Voltage Range	380480 V phase to phase	
Repeat Accuracy	+/- 0.5 % for input and measurement circuit	
Measurement Error	< 1 % over the whole range with voltage variation < 0.05 %/°C with temperature variation	
Response Time	<= 300 ms	
Overvoltage Category	III conforming to IEC 60664-1 III conforming to UL 508	
Insulation Resistance	> 100 MOhm at 500 V DC conforming to IEC 60255-27	
Mounting Position	Any position	
Connections - Terminals	Screw terminals, 2 x 0.52 x 2.5 mm² (AWG 20AWG 14) solid without cable end Screw terminals, 2 x 0.22 x 1.5 mm² (AWG 24AWG 16) flexible with cable end Screw terminals, 1 x 0.51 x 3.3 mm² (AWG 20AWG 12) solid without cable end Screw terminals, 1 x 0.21 x 2.5 mm² (AWG 24AWG 14) flexible with cable end	
Tightening Torque	0.61 N.m conforming to IEC 60947-1	
Housing Material	Self-extinguishing plastic	
Status Led	LED (yellow) relay ON LED (green) power ON	
Mounting Support	35 mm DIN rail conforming to IEC 60715	
Electrical Durability	100000 cycles	
Mechanical Durability	10000000 cycles	
Utilisation Category	AC-15 conforming to IEC 60947-5-1 DC-13 conforming to IEC 60947-5-1 AC-1 conforming to IEC 60947-4-1 DC-1 conforming to IEC 60947-4-1	
[Un] Rated Nominal Voltage	, self-powered	
Safety Reliability Data	MTTFd = 388.1 years B10d = 350000	
Contacts Material	Cadmium free	
Control Type	With test button	
Width	22.5 mm	
Net Weight	0.09 kg	

Environment

Immunity To Microbreaks 10 ms

Electromagnetic Compatibility	Immunity for residential, commercial and light-industrial environments conforming to			
	IEC 61000-6-1			
	Immunity for industrial environments conforming to IEC 61000-6-2 Emission standard for residential, commercial and light-industrial environments			
	conforming to IEC 61000-6-3			
	Emission standard for industrial environments conforming to IEC 61000-6-4 Electrostatic discharge - test level: 6 kV level 3 (contact discharge) conforming to IEC 61000-4-2 Electrostatic discharge - test level: 8 kV level 3 (air discharge) conforming to IEC 61000-4-2 Radiated radio-frequency electromagnetic field immunity test - test level: 10 V/m level 3 conforming to IEC 61000-4-3 Electrical fast transient/burst immunity test - test level: 4 kV level 4 (direct) conforming to IEC 61000-4-4			
				Electrical fast transient/burst immunity test - test level: 2 kV level 4 (capacitive coupling) conforming to IEC 61000-4-4
				Surge immunity test - test level: 4 kV level 4 (common mode) conforming to IEC 61000-4-5
				Surge immunity test - test level: 2 kV level 4 (differential mode) conforming to IEC 61000-4-5
	Conducted and radiated emissions class B group 1 conforming to CISPR 11 Conducted and radiated emissions class B conforming to CISPR 22			
Standards	IEC 60255-1			
Product Certifications	CSA RCM			
	KCM UL			
	GL			
	CE			
	CCC EAC			
Ambient Air Temperature For Storage	-4070 °C			
Ambient Air Temperature For Operation	-2050 °C at 60 Hz -2060 °C at 50 Hz AC/DC			
Relative Humidity	9397 % at 2555 °C conforming to IEC 60068-2-30			
Vibration Resistance	0.075 mm (f= 1058.1 Hz) not in operation conforming to IEC 60068-2-6			
	1 gn (f= 1058.1 Hz) not in operation conforming to IEC 60068-2-6			
	0.035 mm (f= 58.1150 Hz) in operation conforming to IEC 60068-2-6 0.5 gn (f= 58.1150 Hz) in operation conforming to IEC 60068-2-6			
Shock Resistance	15 gn (duration = 11 ms) for not in operation conforming to IEC 60068-2-27			
	5 gn (duration = 11 ms) for in operation conforming to IEC 60068-2-27			
Ip Degree Of Protection	IP20 (terminals) conforming to IEC 60529			
	IP40 (housing) conforming to IEC 60529 IP50 (front panel) conforming to IEC 60529			
Pollution Degree	3 conforming to IEC 60664-1			
	3 conforming to IEC 60664-1			
Dielectric Test Voltage	2.5 kV, 1 min AC 50 Hz conforming to IEC 60255-27			
Packing Units				
Unit Type Of Package 1	PCE			
Number Of Units In Package 1	1			
Package 1 Height	2.6 cm			
Package 1 Width	8.2 cm			
Package 1 Length	9.5 cm			
Package 1 Weight	103.0 g			
Unit Type Of Package 2	S02			
Number Of Units In Package 2	40			
Package 2 Height	15.0 cm			
Package 2 Width	30.0 cm			

Package 2 Length	40.0 cm
Package 2 Weight	4.656 kg
Unit Type Of Package 3	P06
Number Of Units In Package 3	640
Package 3 Height	75.0 cm
Package 3 Width	60.0 cm
Package 3 Length	80.0 cm
Package 3 Weight	82.996 kg



Green PremiumTM **label** is Schneider Electric's commitment to delivering products with best-inclass environmental performance. Green Premium promises compliance with the latest regulations, transparency on environmental impacts, as well as circular and low-CO₂ products.

Guide to assessing product sustainability is a white paper that clarifies global eco-label standards and how to interpret environmental declarations.

Learn more about Green Premium >

Guide to assess a product's sustainability >





Transparency RoHS/REACh

Well-being performance



Mercury Free



Rohs Exemption Information

Yes

Certifications & Standards

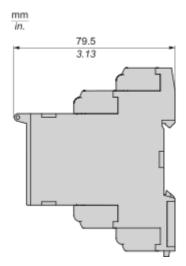
Reach Regulation	REACh Declaration
Eu Rohs Directive	Pro-active compliance (Product out of EU RoHS legal scope)
China Rohs Regulation	China RoHS declaration
Environmental Disclosure	Product Environmental Profile
Circularity Profile	End of Life Information

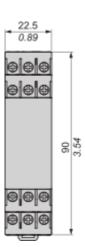
Product datasheet

RM22TU23

Dimensions Drawings

Dimensions



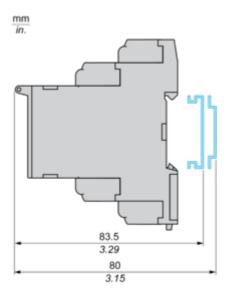


RM22TU23

Mounting and Clearance

Mounting and Clearance

Rail Mounting



Product datasheet

RM22TU23

Connections and Schema

3-Phase Undervoltage Control Relay

Wiring Diagram



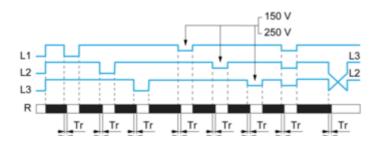
L1,L2,L3: Supply to be monitored 11-14,12: 1st C/O contact of output relay 21-24,22: 2nd C/O contact of output relay

RM22TU23

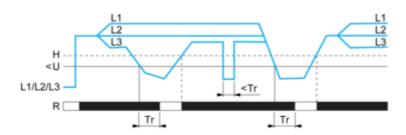
Technical Description

Function Diagrams

Phase Sequence Control and Phase failure Detection



Undervoltage Control



Legend

Tr: Response time after cross the threshold

U<: Undervoltage threshold

L1, L2, L3: Phases of the supply voltage monitored

R: Relay output 11-12/11-14, 21-22/21-24

H: Hysteresis

Relay status: black color = energized.