

variable speed drive ATV12 - 2.2kW - 3hp - 200..240V - 1ph - with heat sink

ATV12HU22M2

Main

Range of product	Altivar 12
Product or component type	Variable speed drive
Product specific application	Simple machine
Mounting mode	Cabinet mount
Communication port protocol	Modbus
Supply frequency	50/60 Hz +/- 5 %
[Us] rated supply voltage	200240 V - 1510 %
Nominal output current	10 A
Motor power hp	3 hp
Motor power kW	2.2 kW
	3 hp
EMC filter	Integrated
IP degree of protection	IP20

Complementary

•	
Discrete input number	4
Discrete output number	2
Analogue input number	1
Analogue output number	1
Relay output number	1
Physical interface	2-wire RS 485
Connector type	1 RJ45
Continuous output current	10 A at 4 kHz
Method of access	Server Modbus serial
Speed drive output frequency	0.5400 Hz
Speed range	120
Sampling duration	20 ms, tolerance +/- 1 ms for logic input 10 ms for analogue input
Linearity error	+/- 0.3 % of maximum value for analogue input
Frequency resolution	Analog input: converter A/D, 10 bits

Time constant	20 ms +/- 1 ms for reference change
Transmission rate	9.6 kbit/s 19.2 kbit/s 38.4 kbit/s
Transmission frame	RTU
Number of addresses	1247
Data format	8 bits, configurable odd, even or no parity
Communication service	Read holding registers (03) 29 words Write single register (06) 29 words Write multiple registers (16) 27 words Read/write multiple registers (23) 4/4 words Read device identification (43)
Type of polarization	No impedance
4 quadrant operation possible	False
Asynchronous motor control profile	Sensorless flux vector control Quadratic voltage/frequency ratio Voltage/frequency ratio (V/f)
Maximum output frequency	4 kHz
Transient overtorque	150170 % of nominal motor torque depending on drive rating and type of motor
Acceleration and deceleration ramps	Linear from 0 to 999.9 s U S
Motor slip compensation	Adjustable Preset in factory
Switching frequency	216 kHz adjustable 416 kHz with derating factor
Nominal switching frequency	4 kHz
Braking to standstill	By DC injection
Brake chopper integrated	False
Line current	24.0 A at 100 V (heavy duty) 20.2 A at 120 V (heavy duty)
Maximum input current	20.2 A
Maximum output voltage	240 V
Apparent power	4.8 kVA at 240 V (heavy duty)
Maximum transient current	15.0 A during 60 s (heavy duty) 16.5 A during 2 s (heavy duty)
Network frequency	5060 Hz
Relative symmetric network frequency tolerance	5 %
Prospective line Isc	1 kA
Base load current at high overload	10.0 A
Power dissipation in W	Forced cooling: 93.0 W
With safety function Safely Limited Speed (SLS)	False
With safety function Safe brake management (SBC/SBT)	False
With safety function Safe Operating Stop (SOS)	False
With safety function Safe Position (SP)	False
With safety function Safe programmable logic	False

False
False
Line supply overvoltage Line supply undervoltage Overcurrent between output phases and earth Overheating protection Short-circuit between motor phases Against input phase loss in three-phase Thermal motor protection via the drive by continuous calculation of I²t
1.2 N.m
Electrical between power and control
Set of 1
105 mm
142 mm
156.2 mm
1.4 kg
> 10002000 m with current derating 1 % per 100 m <= 1000 m without derating
Vertical +/- 10 degree
NOM CSA C-Tick UL GOST RCM KC
CE
UL 508C UL 618000-5-1 EN/IEC 61800-5-1 EN/IEC 61800-3
With heat sink
Electrical fast transient/burst immunity test level 4 conforming to EN/IEC 61000-4-4 Electrostatic discharge immunity test level 3 conforming to EN/IEC 61000-4-2 Immunity to conducted disturbances level 3 conforming to EN/IEC 61000-4-6 Radiated radio-frequency electromagnetic field immunity test level 3 conforming to EN/IEC 61000-4-3 Surge immunity test level 3 conforming to EN/IEC 61000-4-5 Voltage dips and interruptions immunity test conforming to EN/IEC 61000-4-11
Class 3C3 according to IEC 60721-3-3 Class 3S2 according to IEC 60721-3-3
150 m/s² at 11 ms
10 m/s² at 13200 Hz
1.5 mm at 213 Hz
16 m3/h

Overvoltage category	Class III
Regulation loop	Adjustable PID regulator
Electromagnetic emission	Radiated emissions environment 1 category C2 conforming to EN/IEC 61800-3 216 kHz shielded motor cable Conducted emissions with integrated EMC filter environment 1 category C1 conforming to EN/IEC 61800-3 2, 4, 8, 12 and 16 kHz shielded motor cable <5 m Conducted emissions with additional EMC filter environment 1 category C1 conforming to EN/IEC 61800-3 412 kHz shielded motor cable <20 m Conducted emissions with additional EMC filter environment 1 category C2 conforming to EN/IEC 61800-3 412 kHz shielded motor cable <50 m Conducted emissions with additional EMC filter environment 2 category C3 conforming to EN/IEC 61800-3 412 kHz shielded motor cable <50 m Conducted emissions with integrated EMC filter environment 1 category C2 conforming to EN/IEC 61800-3 416 kHz shielded motor cable <5 m Conducted emissions with integrated EMC filter environment 1 category C2 conforming to EN/IEC 61800-3 2, 4, 8, 12 and 16 kHz shielded motor cable <10 m
Vibration resistance	1 gn (f = 13200 Hz) conforming to EN/IEC 60068-2-6 1.5 mm peak to peak (f = 313 Hz) - drive unmounted on symmetrical DIN rail - conforming to EN/IEC 60068-2-6
Shock resistance	15 gn conforming to EN/IEC 60068-2-27 for 11 ms
Relative humidity	595 % without condensation conforming to IEC 60068-2-3 595 % without dripping water conforming to IEC 60068-2-3
Noise level	45 dB
Pollution degree	2
Ambient air transport temperature	-2570 °C
Ambient air temperature for operation	-1050 °C without derating 5060 °C with current derating 2.2 % per °C
Ambient air temperature for storage	-2570 °C
Packing Units	
Unit Type of Package 1	Db
Number of Units in Package 1	1
Package 1 Height	20.000 cm
Package 1 Width	18.000 cm
Package 1 Length	20.000 cm
Package 1 Weight	1.753 kg
Unit Type of Package 2	P06
Number of Units in Package 2	30
Package 2 Height	75.000 cm
Package 2 Width	60.000 cm
Package 2 Length	80.000 cm
Package 2 Weight	65.950 kg
Offer Sustainability	
Sustainable offer status	Green Premium product
REACh Regulation	REACh Declaration
EU RoHS Directive	Pro-active compliance (Product out of EU RoHS legal scope) EU RoHS Declaration
Mercury free	Yes
China RoHS Regulation	China RoHS declaration
RoHS exemption information	Yes
Environmental Disclosure	Product Environmental Profile

Circularity Profile	End of Life Information
WEEE	The product must be disposed on European Union markets following specific waste collection and never end up in rubbish bins
Contractual warranty	

18 months

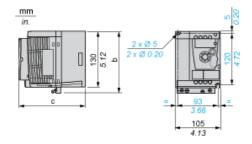
Warranty

ATV12HU22M2

Dimensions Drawings

Dimensions

Drive without EMC Conformity Kit



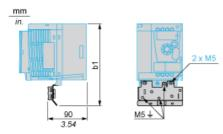
Dimensions in mm

b	С
142	156.2

Dimensions in in.

b	С
5.59	6.15

Drive with EMC Conformity Kit



Dimensions in mm

b1	
188.2	

Dimensions in in.

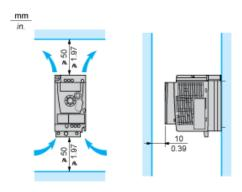
b1	
7.41	

ATV12HU22M2

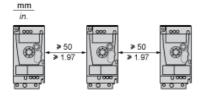
Mounting and Clearance

Mounting Recommendations

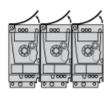
Clearance for Vertical Mounting



Mounting Type A

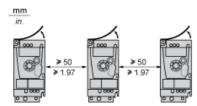


Mounting Type B



Remove the protective cover from the top of the drive.

Mounting Type C

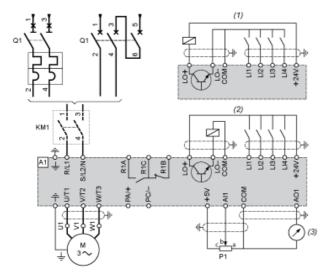


Remove the protective cover from the top of the drive.

ATV12HU22M2

Connections and Schema

Single-Phase Power Supply Wiring Diagram



Drive Contactor (only if a control circuit is needed) 2.2 k Ω reference potentiometer. This can be replaced by a 10 k Ω potentiometer (maximum). Circuit breaker Negative logic (Sink) Positive logic (Source) (factory set configuration) 0...10 V or 0...20 mA

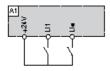
A1 KM1 P1 Q1 (1) (2) (3)

ATV12HU22M2

Connections and Schema

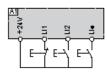
Recommended Schemes

2-Wire Control for Logic I/O with Internal Power Supply



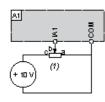
LI1: Forward LI•: Reverse **A1**: Drive

3-Wire Control for Logic I/O with Internal Power Supply



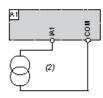
LI1: Stop LI2: Forward Reverse

Analog Input Configured for Voltage with Internal Power Supply



(1) A1 : 2.2 $k\Omega...10~k\Omega$ reference potentiometer

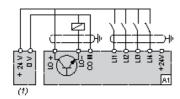
Analog Input Configured for Current with Internal Power Supply



0-20 mA 4-20 mA supply

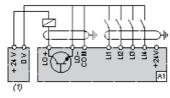
Drive

Connected as Positive Logic (Source) with External 24 vdc Supply



24 vdc supply

Connected as Negative Logic (Sink) with External 24 vdc supply

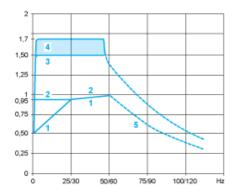


24 vdc supply

ATV12HU22M2

Performance Curves

Torque Curves



- 1: Self-cooled motor: continuous useful torque (1)
- 2: Force-cooled motor: continuous useful torque
- 3: Transient overtorque for 60 s 4: Transient overtorque for 2 s
- 5: Torque in overspeed at constant power (2)
- For power ratings ≤ 250 W, derating is 20% instead of 50% at very low frequencies.
- (1) (2) The nominal motor frequency and the maximum output frequency can be adjusted from 0.5 to 400 Hz. The mechanical overspeed capability of the

Recommended replacement(s)