

Main

Range of product	Altivar 12	
Product or component type	Variable speed drive	
Product specific application	Simple machine	
Mounting mode	Cabinet mount	
Communication port protocol	Modbus	
Supply frequency	50/60 Hz +/- 5 %	
[Us] rated supply voltage	200240 V - 1510 %	
Nominal output current	7.5 A	
Motor power hp	2 hp	
Motor power kW	1.5 kW	
	2 hp	
EMC filter	Without EMC filter	
IP degree of protection	IP20	
Complementary		
Discrete input number	4	
Discrete output number	2	
Analogue input number	1	
Analogue output number	1	
Relay output number	1	
Physical interface	2-wire RS 485	
Connector type	1 RJ45	
Continuous output current	7.5 A at 4 kHz	
Method of access	Server Modbus serial	
Speed drive output frequency	0.5400 Hz	
Speed range	120	
Sampling duration	20 ms, tolerance +/- 1 ms for logic input 10 ms for analogue input	
Linearity error	+/- 0.3 % of maximum value for analogue input	
Frequency resolution	Analog input: converter A/D, 10 bits	

Time constant	20 ms +/- 1 ms for reference change
Transmission rate	9.6 kbit/s 19.2 kbit/s 38.4 kbit/s
Transmission frame	RTU
Number of addresses	1247
Data format	8 bits, configurable odd, even or no parity
Communication service	Read holding registers (03) 29 words Write single register (06) 29 words Write multiple registers (16) 27 words Read/write multiple registers (23) 4/4 words Read device identification (43)
Type of polarization	No impedance
4 quadrant operation possible	False
Asynchronous motor control profile	Quadratic voltage/frequency ratio Voltage/frequency ratio (V/f) Sensorless flux vector control
Maximum output frequency	4 kHz
Transient overtorque	150170 % of nominal motor torque depending on drive rating and type of motor
Acceleration and deceleration ramps	Linear from 0 to 999.9 s U S
Motor slip compensation	Adjustable Preset in factory
Switching frequency	216 kHz adjustable 416 kHz with derating factor
Nominal switching frequency	4 kHz
Braking to standstill	By DC injection
Brake chopper integrated	False
Line current	11.1 A at 100 V (heavy duty) 9.3 A at 120 V (heavy duty)
Maximum input current	9.3 A
Maximum output voltage	240 V
Apparent power	3.9 kVA at 240 V (heavy duty)
Maximum transient current	11.2 A during 60 s (heavy duty) 12.4 A during 2 s (heavy duty)
Network frequency	5060 Hz
Relative symmetric network frequency tolerance	5 %
Prospective line Isc	5 kA
Base load current at high overload	7.5 A
Power dissipation in W	Forced cooling: 73.0 W
With safety function Safely Limited Speed (SLS)	False
With safety function Safe brake management (SBC/SBT)	False
With safety function Safe Operating Stop (SOS)	False
With safety function Safe Position (SP)	False
With safety function Safe programmable logic	False

With safety function Safe Speed Monitor (SSM)	False	
With safety function Safe Stop 1 (SS1)	False	
With sft fct Safe Stop 2 (SS2)	False	
With safety function Safe torque off (STO)	False	
With safety function Safely Limited Position (SLP)	False	
With safety function Safe Direction (SDI)	False	
Protection type	Line supply overvoltage Line supply undervoltage Overcurrent between output phases and earth Overheating protection Short-circuit between motor phases Against input phase loss in three-phase Thermal motor protection via the drive by continuous calculation of I²t	
Tightening torque	1.2 N.m	
Insulation	Electrical between power and control	
Quantity per set	Set of 1	
Width	105 mm	
Height	143 mm	
Depth	131.2 mm	
Net weight	1.2 kg	
Environment	4000 m. What I develop	
Operating altitude	<= 1000 m without derating > 10003000 m with current derating 1 % per 100 m	
Operating position	Vertical +/- 10 degree	
Product certifications	NOM CSA C-Tick UL GOST RCM KC	
	CE	
Standards	UL 508C UL 618000-5-1 EN/IEC 61800-5-1 EN/IEC 61800-3	
Assembly style	With heat sink	
Electromagnetic compatibility	Electrical fast transient/burst immunity test level 4 conforming to EN/IEC 61000-4-4 Electrostatic discharge immunity test level 3 conforming to EN/IEC 61000-4-2 Immunity to conducted disturbances level 3 conforming to EN/IEC 61000-4-6 Radiated radio-frequency electromagnetic field immunity test level 3 conforming to EN/IEC 61000-4-3 Surge immunity test level 3 conforming to EN/IEC 61000-4-5 Voltage dips and interruptions immunity test conforming to EN/IEC 61000-4-11	
Environmental class (during operation)	Class 3C3 according to IEC 60721-3-3 Class 3S2 according to IEC 60721-3-3	
Maximum acceleration under shock impact (during operation)	150 m/s² at 11 ms	
Maximum acceleration under vibrational stress (during operation)	10 m/s² at 13200 Hz	
Maximum deflection under vibratory load (during operation)	1.5 mm at 213 Hz	
Volume of cooling air	14.8 m3/h	

Overvoltage category	Class III	
Regulation loop	Adjustable PID regulator	
Electromagnetic emission	Radiated emissions environment 1 category C2 conforming to EN/IEC 61800-3 216 kHz shielded motor cable Conducted emissions with additional EMC filter environment 1 category C1 conforming to EN/IEC 61800-3 412 kHz shielded motor cable <5 m Conducted emissions with additional EMC filter environment 1 category C2 conforming to EN/IEC 61800-3 412 kHz shielded motor cable <20 m Conducted emissions with additional EMC filter environment 2 category C3 conforming to EN/IEC 61800-3 412 kHz shielded motor cable <20 m	
Vibration resistance	1 gn (f = 13200 Hz) conforming to EN/IEC 60068-2-6 1.5 mm peak to peak (f = 313 Hz) - drive unmounted on symmetrical DIN rail - conforming to EN/IEC 60068-2-6	
Shock resistance	15 gn conforming to EN/IEC 60068-2-27 for 11 ms	
Relative humidity	595 % without condensation conforming to IEC 60068-2-3 595 % without dripping water conforming to IEC 60068-2-3	
Noise level	50 dB	
Pollution degree	2	
Ambient air transport temperature	-2570 °C	
Ambient air temperature for operation	-1050 °C without derating 5060 °C with current derating 2.2 % per °C	
Ambient air temperature for storage	-2570 °C	
Packing Units		
Unit Type of Package 1	Db	
Number of Units in Package 1	1	
Package 1 Height	20 cm	
Package 1 Width	18 cm	
Package 1 Length	20 cm	
Package 1 Weight	1.515 kg	
Unit Type of Package 2	P06	
Number of Units in Package 2	30	
Package 2 Height	75 cm	
Package 2 Width	60 cm	
Package 2 Length	80 cm	
Package 2 Weight	58.45 kg	
Offer Sustainability		
REACh Regulation	REACh Declaration	
EU RoHS Directive	Pro-active compliance (Product out of EU RoHS legal scope) EU RoHS Declaration	
Mercury free	Yes	
China RoHS Regulation	China RoHS declaration	
RoHS exemption information	Yes	
WEEE	The product must be disposed on European Union markets following specific waste collection and never end up in rubbish bins	
California proposition 65	WARNING: This product can expose you to chemicals including: Lead and lead compounds, which is known to the State of California to cause cancer and birth defects or other reproductive harm. For mor information go to www.P65Warnings.ca.gov	

Contractual warranty

Warranty

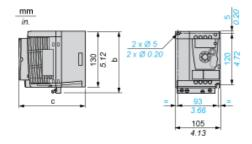
18 months

ATV12HU15M3

Dimensions Drawings

Dimensions

Drive without EMC Conformity Kit



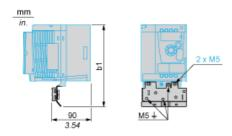
Dimensions in mm

b	С
143	131.2

Dimensions in in.

b	С
5.63	5.16

Drive with EMC Conformity Kit



Dimensions in mm

b1	
189.3	

Dimensions in in.

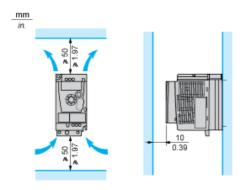
7.45	b1	
	7.45	

ATV12HU15M3

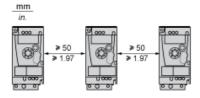
Mounting and Clearance

Mounting Recommendations

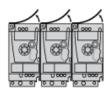
Clearance for Vertical Mounting



Mounting Type A

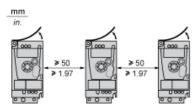


Mounting Type B



Remove the protective cover from the top of the drive.

Mounting Type C

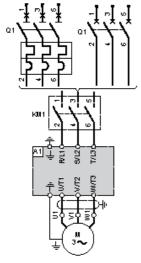


Remove the protective cover from the top of the drive.

ATV12HU15M3

Connections and Schema

Three-Phase Power Supply Wiring Diagram



A1 KM1 Contactor (only if a control circuit is needed) Circuit breaker

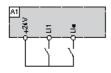
Q1

ATV12HU15M3

Connections and Schema

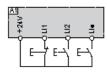
Recommended Schemes

2-Wire Control for Logic I/O with Internal Power Supply



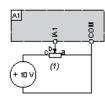
LI1: Forward LI•: Reverse **A1**: Drive

3-Wire Control for Logic I/O with Internal Power Supply



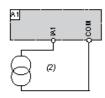
LI1: Stop LI2: Forward Reverse

Analog Input Configured for Voltage with Internal Power Supply



(1) A1 : 2.2 $k\Omega...10~k\Omega$ reference potentiometer

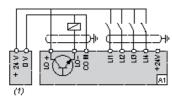
Analog Input Configured for Current with Internal Power Supply



0-20 mA 4-20 mA supply

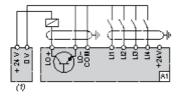
Drive

Connected as Positive Logic (Source) with External 24 vdc Supply



24 vdc supply

Connected as Negative Logic (Sink) with External 24 vdc supply

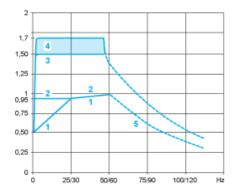


24 vdc supply

ATV12HU15M3

Performance Curves

Torque Curves



- 1: Self-cooled motor: continuous useful torque (1)
- 2: Force-cooled motor: continuous useful torque
- 3: Transient overtorque for 60 s 4: Transient overtorque for 2 s
- 5: Torque in overspeed at constant power (2)
- For power ratings ≤ 250 W, derating is 20% instead of 50% at very low frequencies.
- (1) (2) The nominal motor frequency and the maximum output frequency can be adjusted from 0.5 to 400 Hz. The mechanical overspeed capability of the

Recommended replacement(s)