Product datasheet

Specifications





voltage transformer - 230..400 V - 1 x 230 V - 25 VA

ABL6TS02U

() To be discontinued on: 01-Jun-2024

() To be end-of-service on: 01-Jun-2025

(!) Discontinued

Main

Range Of Product	Modicon Transformer Optimized				
Product Or Component Type	Safety and isolation transformer				
Rated Power In Va	25 VA				
Input Voltage	230 V AC single phase, terminal(s): N-L1 400 V AC phase to phase, terminal(s): L1-L2				
Output Voltage	230 V AC				
Secondary Winding	Single				
Protective Cover	Without				
Ambient Air Temperature For Operation	-2050 °C				

Complementary

· · · · · · · · · · · · · · · · · ·						
Input Voltage Limits	360440 V 207253 V					
Network Frequency Limits	4763 Hz					
Input Voltage Tolerance	+/- 15 V					
Efficiency	79 %					
Power Dissipation In W	6.6 W					
Output Sustained Overvoltage	9 % (no load, hot state)					
Maximum Voltage Drop At Rated Load	5.9 %					
No Load Losses	3 W					
Short-Circuit Voltage	0,1434					
Output Protection Type	Against overload, protection technology: with additional protection fuses or circuit- breakers in Selection of Protection Against overvoltage, protection technology: with additional protection fuses or circuit- breakers in Selection of Protection Against short-circuits, protection technology: with additional protection fuses or circuit-breakers in Selection of Protection					
Connections - Terminals	For input connection: screw type terminals, connection capacity: 5 x 4 mm ² AWG 11 For input ground connection: screw type terminals, connection capacity: 1 x 4 mm ² AWG 11 For output connection: screw type terminals, connection capacity: 2 x 4 mm ² AWG 11					
Marking	CE					
Fixing Mode	By 4 screws diameter: 4.8 mm on vertical panel, operating position: horizontal By 4 screws diameter: 4.8 mm on vertical panel, operating position: vertical By clips (with mounting plate) on 35 mm symmetrical DIN rail By 4 screws diameter: 4.8 mm on horizontal panel with derating to 90 %					

Operating Altitude	3000 m
Electrical Insulation Class	Class B
Width	66.0 mm
Height	65.0 mm
Depth	81.0 mm
Net Weight	0.72 kg

Environment

Product Certifications	EAC UR DNV-GL				
Standards	UL 506				
Ip Degree Of Protection	IP20				
Environmental Characteristic	EMC conforming to EN 62041 Safety conforming to EN 61558-1 Safety conforming to EN 61558-2-4				
Protective Treatment	TC				
Ambient Air Temperature For Storage	-4080 °C				
Overvoltage Category	Class I conforming to VDE 0106-1				
Dielectric Strength	2000 V between winding and ground 4000 V between primary and secondary				

Packing Units

Unit Type Of Package 1	PCE
Number Of Units In Package 1	1
Package 1 Height	18.500 cm
Package 1 Width	12.500 cm
Package 1 Length	15.000 cm
Package 1 Weight	930.000 g
Unit Type Of Package 2	P06
Number Of Units In Package 2	30
Package 2 Height	75.000 cm
Package 2 Width	60.000 cm
Package 2 Length	80.000 cm
Package 2 Weight	40.900 kg

Contractual warranty

Warranty

18 months

Sustainability Screen Premium

Green PremiumTM label is Schneider Electric's commitment to delivering products with best-inclass environmental performance. Green Premium promises compliance with the latest regulations, transparency on environmental impacts, as well as circular and low-CO₂ products.

Guide to assessing product sustainability is a white paper that clarifies global eco-label standards and how to interpret environmental declarations.

Learn more about Green Premium >

Guide to assess a product's sustainability >



Transparency RoHS/REACh

Well-being performance

Mercury Free
Rohs Exemption Information Yes
Pvc Free

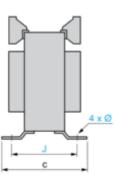
Certifications & Standards

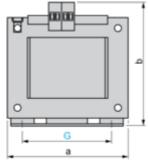
Reach Regulation	REACh Declaration				
Eu Rohs Directive	Pro-active compliance (Product out of EU RoHS legal scope)				
China Rohs Regulation	China RoHS declaration				
Environmental Disclosure	Product Environmental Profile				
Circularity Profile	No need of specific recycling operations Circularity Profile				

Product datasheet

Dimensions Drawings

Dimensions





Dimensions in mm

а	b	с	G	J	Ø
66	81	65	50	42	4.8

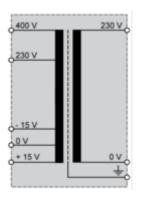
Dimensions in in.

а	b	с	G	J	Ø
2.60	3.19	2.56	1.97	1.65	0.19

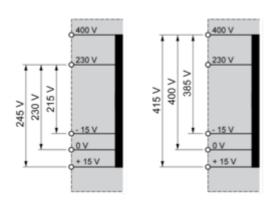
Product datasheet

Connections and Schema

Internal Scheme



Primary Voltage Wiring



Secondary Voltage Wiring

