3VT1708-2DC36-0AA0

Data sheet



circuit breaker 3VT1 standard breaking capacity Icu=25kA, 415V AC 3-pole, line protection trip unit TM, LI In=80A rated current IR=63...80A overload protection II=400...800A, short-circuit protection without auxiliary release without auxiliary/alarm switch

| Model | |
|---|-------------------------------------|
| product brand name | SENTRON |
| product designation | 3VT1_5 molded case circuit breakers |
| design of the actuating element | toggle handle |
| type of the driving mechanism motor drive | No |
| design of the overcurrent release | TM |
| General technical data | |
| number of poles | 3 |
| size of the circuit-breaker | 3VT1 |
| mechanical service life (operating cycles) typical | 20 000 |
| electrical endurance (operating cycles) typical | 6 000 |
| utilization category | A |
| performance class for circuit breaker | N |
| operating frequency maximum | 120 1/h |
| Voltage | |
| surge voltage resistance rated value | 8 kV |
| Protection class | |
| protection class IP | IP40 |
| protection function of the overcurrent release | LI |
| Dissipation | |
| power loss [W] for rated value of the current at AC in hot operating state per pole | 2.33 W |
| Main circuit | |
| operating frequency | |
| • 1 rated value | 50 Hz |
| • 2 rated value | 60 Hz |
| operational current rated value | 80 A |
| Auxiliary circuit | |
| number of CO contacts for auxiliary contacts | 0 |
| number of NC contacts for auxiliary contacts | 0 |
| number of NO contacts for auxiliary contacts | 0 |
| Suitability | |
| suitability for use | system protection |
| disconnecting means | Yes |
| Adjustable parameters | |
| adjustable current response value current of the current- dependent overload release initial value | 63 A |
| Product details | |
| product component | |
| • trip indicator | No |

| auxiliary switch | No |
|---|---|
| voltage trigger | No |
| undervoltage release | No |
| undervoltage release with leading contact | No |
| product extension optional motor drive | Yes |
| Product function | |
| product function | |
| of thermal overload trip unit | adjustable |
| grounding protection | No |
| for neutral conductors short-circuit and overload proof | No |
| phase failure detection | No |
| overload protection | Yes |
| Short circuit | |
| operating short-circuit current breaking capacity (lcs) | |
| at 240 V rated value | 20 kA |
| • at 415 V rated value | 13 kA |
| at 500 V rated value | 6 kA |
| at 690 V rated value | 3 kA |
| maximum short-circuit current breaking capacity (lcu) | |
| • at 240 V rated value | 40 kA |
| at 415 V rated value | 25 kA |
| at 500 V rated value | 12 kA |
| at 690 V rated value | 6 kA |
| Connections | |
| arrangement of electrical connectors for main current circuit | front side |
| type of electrical connection for main current circuit | box terminal |
| Mechanical Design | |
| height | 130 mm |
| width | 75 mm |
| depth | 80 mm |
| fastening method | fixed mounting |
| mounting position | with vertical mounting surface +/-180° rotatable, with vertical mounting surface +/- 30° tiltable to the front and back |
| net weight | 1.062 kg |
| Environmental conditions | |
| ambient temperature during operation | |
| • minimum | -40 °C |
| • maximum | 55 °C |
| ambient temperature during storage | 40.00 |
| • minimum | -40 °C |
| maximum Certificates | 55 °C |
| | |
| reference code | 0 |
| according to EC 81346-2 according to EC 81346-2 | Q Q |
| according to IEC 81346-2 Approvals Certificates | W. |
| | Tool Contilication |
| General Product Approval | Test Certificates |

UK CD





Confirmation



Type Test Certificates/Test Report

other Environment

Miscellaneous Confirmation

Environmental Confirmations

Further information

Information on the packaging

https://support.industry.siemens.com/cs/ww/en/view/109813875

Information- and Downloadcenter (Catalogs, Brochures,...)

Industry Mall (Online ordering system)

Service&Support (Manuals, Certificates, Characteristics, FAQs,...)

https://support.industry.siemens.com/cs/ww/en/ps/3VT1708-2DC36-0AA0

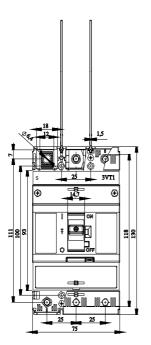
Image database (product images, 2D dimension drawings, 3D models, device circuit diagrams, ...) http://www.automation.siemens.com/bilddb/cax_en.aspx?mlfb=3VT1708-2DC36-0AA0

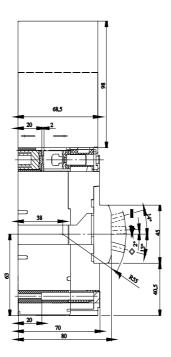
CAx-Online-Generator

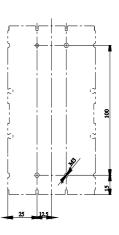
http://www.siemens.com/cax

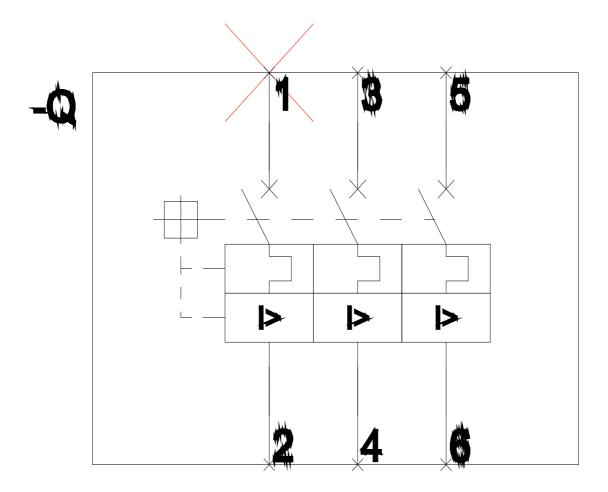
Tender specifications

http://www.siemens.com/specifications









last modified: 8/14/2021 🖸