Data sheet



circuit breaker 3VT1 standard breaking capacity Icu=25kA, 415V AC 3-pole, line protection trip unit TM, LI In=80A rated current IR=63...80A overload protection II=400...800A, short-circuit protection without auxiliary release without auxiliary/alarm switch

Model	
product brand name	SENTRON
product designation	3VT1_5 molded case circuit breakers
design of the actuating element	toggle handle
type of the driving mechanism motor drive	No
design of the overcurrent release	TM
General technical data	
number of poles	3
size of the circuit-breaker	3VT1
mechanical service life (operating cycles) typical	20 000
electrical endurance (operating cycles) typical	6 000
utilization category	A
performance class for circuit breaker	N
operating frequency maximum	120 1/h
Voltage	
surge voltage resistance rated value	8 kV
Protection class	
protection class IP	IP40
protection function of the overcurrent release	Ц
Dissipation	
power loss [W] for rated value of the current at AC in hot operating state per pole	2.33 W
Main circuit	
operating frequency	
• 1 rated value	50 Hz
• 2 rated value	60 Hz
operational current rated value	80 A
Auxiliary circuit	
number of CO contacts for auxiliary contacts	0
number of NC contacts for auxiliary contacts	0
number of NO contacts for auxiliary contacts	0
Suitability	
suitability for use	system protection
disconnecting means	Yes
Adjustable parameters	
adjustable current response value current of the current- dependent overload release initial value	63 A
Product details	
product component	
◆ trip indicator	No

auxiliary switch	No
voltage trigger	No
undervoltage release	No
undervoltage release with leading contact	No
product extension optional motor drive	Yes
Product function	
product function	
of thermal overload trip unit	adjustable
grounding protection	No
for neutral conductors short-circuit and overload proof	No
phase failure detection	No
 overload protection 	Yes
Short circuit	
operating short-circuit current breaking capacity (lcs)	
at 240 V rated value	20 kA
• at 415 V rated value	13 kA
 at 500 V rated value 	6 kA
at 690 V rated value	3 kA
maximum short-circuit current breaking capacity (lcu)	
• at 240 V rated value	40 kA
at 415 V rated value	25 kA
at 500 V rated value	12 kA
at 690 V rated value	6 kA
Connections	
arrangement of electrical connectors for main current circuit	front side
type of electrical connection for main current circuit	box terminal
Mechanical Design	
height	130 mm
width	75 mm
depth	80 mm
fastening method	fixed mounting
mounting position	with vertical mounting surface +/-180° rotatable, with vertical mounting surface +/- 30° tiltable to the front and back
net weight	1.062 kg
Environmental conditions	
ambient temperature during operation	
• minimum	-40 °C
• maximum	55 °C
ambient temperature during storage	40.00
• minimum	-40 °C
maximum Certificates	55 °C
reference code	0
according to EC 81346-2 according to EC 81346-2	Q Q
according to IEC 81346-2 Approvals Certificates	W.
	Tool Contilication
General Product Approval	Test Certificates

UK





Confirmation



Type Test Certificates/Test Report

other

Miscellaneous

Confirmation

Further information

Information on the packaging

https://support.industry.siemens.com/cs/ww/en/view/109813875

Information- and Downloadcenter (Catalogs, Brochures,...)

Industry Mall (Online ordering system)

Service&Support (Manuals, Certificates, Characteristics, FAQs,...)

https://support.industry.siemens.com/cs/ww/en/ps/3VT1708-2DC36-0AA0

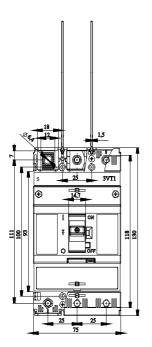
Image database (product images, 2D dimension drawings, 3D models, device circuit diagrams, ...) http://www.automation.siemens.com/bilddb/cax_en.aspx?mlfb=3VT1708-2DC36-0AA0

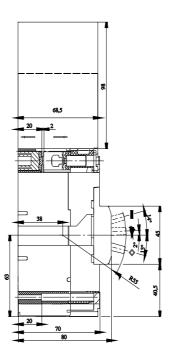
CAx-Online-Generator

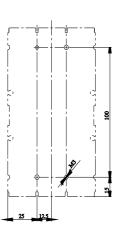
http://www.siemens.com/cax

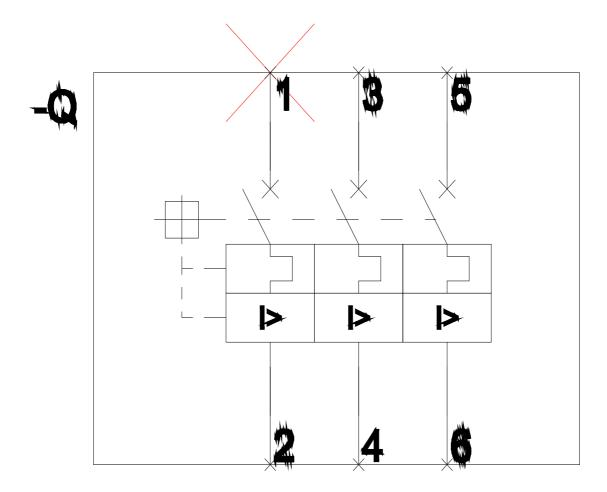
Tender specifications

http://www.siemens.com/specifications









last modified: 8/14/2021 🖸