SIEMENS

Data sheet

3VL5750-2DC36-0AA0

circuit breaker VL630H high breaking capacity Icu=70kA, 415V AC 3-pole, line protection trip unit TM, LI In=500A, rated current IR=400...500A, overload protection, II=2500...5000A, short-circuit protection without auxiliary release without auxiliary/alarm switch

Model	
type of the driving mechanism motor drive	No
design of the overcurrent release	TM
General technical data	
number of poles	3
size of the circuit-breaker	3VL5
mechanical service life (operating cycles) typical	10 000
electrical endurance (operating cycles) typical	5 000
utilization category	A
performance class for circuit breaker	N
reference code according to DIN 40719 extended according to IEC 204-2 according to IEC 750	Q
operating frequency maximum	60 1/s
Voltage	
Rated operational voltage Ue max.	690 V
 insulation voltage rated value 	800 V
• insulation voltage (Ui) at AC rated value	800 V
surge voltage resistance rated value	8 kV
operating voltage	
 rated value maximum 	690 V
 for main current circuit at AC at 50 Hz maximum 	690 V
for main current circuit at AC at 60 Hz maximum	690 V
Protection class	
protection class IP	IP20
protection function of the overcurrent release	LI
Main circuit	
operating frequency	
1 rated value	50 Hz
• 2 rated value	60 Hz
Auxiliary circuit	
number of CO contacts for auxiliary contacts	0
number of NC contacts for auxiliary contacts	0
number of NO contacts for auxiliary contacts	0
Suitability	
suitability for use	system protection
Adjustable parameters	
adjustable current response value current of the current- dependent overload release initial value	400 A
Product details	
product component	
• trip indicator	No
auxiliary switch	No
voltage trigger	No
undervoltage release	No
undervoltage release with leading contact	No
product extension optional motor drive	Yes
Product function	
product function	
 of thermal overload trip unit 	adjustable
auxiliary switch voltage trigger undervoltage release undervoltage release with leading contact product extension optional motor drive Product function product function	No No No Yes

 grounding protection 	No
 for neutral conductors short-circuit and overload proof 	No
 overload protection 	Yes
Short circuit	
operating short-circuit current breaking capacity (lcs)	
 at 240 V rated value 	75 kA
 at 415 V rated value 	70 kA
 at 500 V rated value 	30 kA
at 690 V rated value	10 kA
maximum short-circuit current breaking capacity (Icu)	
 at 240 V rated value 	100 kA
 at 415 V rated value 	70 kA
• at 440 V rated value	50 kA
 at 480 V according to NEMA rated value 	50 kA
 at 500 V rated value 	40 kA
 at 600 V according to NEMA rated value 	30 kA
 at 690 V rated value 	20 kA
Connections	
arrangement of electrical connectors for main current circuit	front side
type of connectable conductor cross-sections for auxiliary contacts	
• solid	0.75 1.5 mm²
finely stranded with core end processing	0,75 1.0 mm²
type of electrical connection for main current circuit	screw-type terminals
Mechanical Design	
height	279.5 mm
width	190 mm
depth	138.5 mm
fastening method	fixed mounting
Environmental conditions	
ambient temperature during operation	
• minimum	0 °C
• maximum	70 °C
ambient temperature during storage	
• minimum	-40 °C
• maximum	80 °C
Approvals Certificates	

Approvals Certificates

General Product Approval

Test Certificates







Confirmation



Special Test Certificate

Marine / Shipping













Marine / Shipping ot

Confirmation Miscellaneous

Miscellaneous

Environmental Confirmations

Environment

Environmental Confirmations

RMRS

Further information

Information on the packaging

https://support.industry.siemens.com/cs/ww/en/view/109813875

Information- and Downloadcenter (Catalogs, Brochures,...)

http://www.siemens.com/lowvoltage/catalogs

Industry Mall (Online ordering system)
https://mall.industry.siemens.com/mall/en/en/Catalog/product?mlfb=3VL5750-2DC36-0AA0

Service&Support (Manuals, Certificates, Characteristics, FAQs,...)

https://support.industry.siemens.com/cs/ww/en/ps/3VL5750-2DC36-0AA0

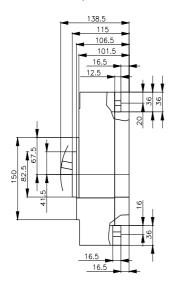
Image database (product images, 2D dimension drawings, 3D models, device circuit diagrams, ...) http://www.automation.siemens.com/bilddb/cax_en.aspx?mlfb=3VL5750-2DC36-0AA0

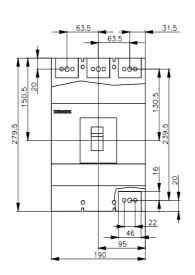
CAx-Online-Generator

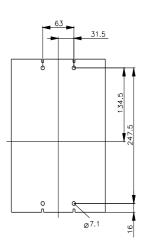
http://www.siemens.com/cax

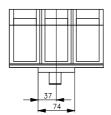
Tender specifications

http://www.siemens.com/specifications









last modified:

6/17/2023