Data sheet

3VL2710-2DK36-0AA0

circuit breaker VL160H high breaking capacity Icu=70kA, 415V AC 3-pole, starter combination Trip Unit magnetic In=100A, rated current II=750...1500A, short-circuit protection with screw terminals without auxiliary release without auxiliary/alarm switch

Model	
type of the driving mechanism motor drive	No
design of the overcurrent release	M
General technical data	
number of poles	3
size of the circuit-breaker	3VL2
mechanical service life (operating cycles) typical	20 000
electrical endurance (operating cycles) typical	10 000
utilization category	A
performance class for circuit breaker	N
reference code according to DIN 40719 extended according to IEC 204-2 according to IEC 750	Q
operating frequency maximum	120 1/s
Voltage	
Rated operational voltage Ue max.	690 V
 insulation voltage rated value 	800 V
• insulation voltage (Ui) at AC rated value	800 V
surge voltage resistance rated value	8 kV
operating voltage	
rated value maximum	690 V
 for main current circuit at AC at 50 Hz maximum 	690 V
 for main current circuit at AC at 60 Hz maximum 	690 V
for main current circuit at DC maximum	500 V
Protection class	
protection class IP	IP20
protection function of the overcurrent release	T
Main circuit	
operating frequency	
• 1 rated value	50 Hz
2 rated value	60 Hz
operating power at AC-3	
at 230 V rated value	18.4 kW
at 400 V rated value	55.4 kW
Auxiliary circuit	
number of CO contacts for auxiliary contacts	0
number of NC contacts for auxiliary contacts	0
number of NO contacts for auxiliary contacts	0
Suitability	
suitability for use	Starter protection
Product details	
product component	
• trip indicator	No
auxiliary switch	No
 voltage trigger 	No
 undervoltage release 	No
undervoltage release with leading contact	No
product extension optional motor drive Product function	Yes

product function		
 of thermal overload trip unit 	without	
 grounding protection 	No	
 for neutral conductors short-circuit and overload proof 	No	
 overload protection 	No	
Short circuit		
operating short-circuit current breaking capacity (lcs)		
• at 240 V rated value	75 kA	
• at 415 V rated value	70 kA	
• at 500 V rated value	30 kA	
at 690 V rated value	6 kA	
maximum short-circuit current breaking capacity (Icu)		
• at 240 V rated value	100 kA	
• at 415 V rated value	70 kA	
• at 440 V rated value	50 kA	
 at 480 V according to NEMA rated value 	50 kA	
• at 500 V rated value	40 kA	
 at 600 V according to NEMA rated value 	12 kA	
• at 690 V rated value	12 kA	
Connections		
arrangement of electrical connectors for main current circuit	front side	
type of connectable conductor cross-sections for main contacts		
 with flexible busbar 	12 x 10 mm	
• solid	2.5 95 mm²	
 finely stranded with core end processing 	2.5 50 mm²	
• stranded	2.5 95 mm²	
type of connectable conductor cross-sections for auxiliary contacts		
• solid	0.75 1.5 mm ²	
finely stranded with core end processing	0,75 1.0 mm²	
type of electrical connection for main current circuit	screw-type terminals	
Mechanical Design		
height	174.5 mm	
width	104.5 mm	
depth	106.5 mm	
fastening method	fixed mounting	
Environmental conditions		
ambient temperature during operation		
• minimum	0 °C	
maximum	70 °C	
ambient temperature during storage		
• minimum	-40 °C	
• maximum	80 °C	
Approvals Certificates		
General Product Approval	other	Environment
Confirmation CE	Miscellaneous Confirmation	Environmental Confirmations

Further information

Information on the packaging

https://support.industry.siemens.com/cs/ww/en/view/109813875

Information- and Downloadcenter (Catalogs, Brochures,...)

http://www.siemens.com/lowvoltage/catalogs

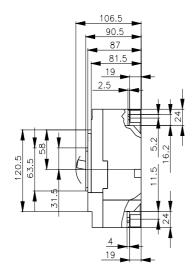
Industry Mall (Online ordering system)

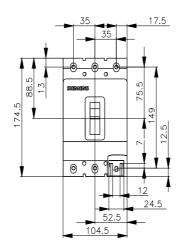
Service&Support (Manuals, Certificates, Characteristics, FAQs,...) https://support.industry.siemens.com/cs/ww/en/ps/3VL2710-2DK36-0AA0

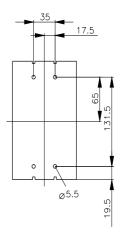
Image database (product images, 2D dimension drawings, 3D models, device circuit diagrams, ...)

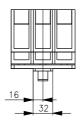
http://www.automation.siemens.com/bilddb/cax_en.aspx?mlfb=3VL2710-2DK36-0AA0

CAx-Online-Generator









last modified: 6/17/2023 🖸