SIEMENS

Data sheet 3TF6933-1DM4

vacuum contactor AC-3e 630 A, 335 kW / 400 V, AC-3 820 A, 450 kW / 400 V, Ue 690 V, 3-pole, Uc: 220 V DC drive: conventional installed with series resistor with reversing contactor 3TC4417-4A DC economy circuit auxiliary contacts 3 NO + 3 NC main circuit: busbar control and auxiliary circuit: screw terminal





product designation	Vacuum contactor
product type designation	3TF6
General technical data	
size of contactor	14
product extension	
 function module for communication 	No
auxiliary switch	No
insulation voltage	
 of main circuit with degree of pollution 3 rated value 	1 000 V
 of auxiliary circuit with degree of pollution 3 rated value 	690 V
surge voltage resistance	
 of main circuit rated value 	8 kV
 of auxiliary circuit rated value 	6 kV
maximum permissible voltage for protective separation	
 in networks with grounded star point between auxiliary and auxiliary circuit 	300 V
 in networks with grounded star point between main and auxiliary circuit 	500 V
shock resistance at rectangular impulse	
• at DC	8.6g / 5 ms, 5.1g / 10 ms
shock resistance with sine pulse	
• at DC	13.5 g / 5 ms, 7.8 g / 10 ms
mechanical service life (operating cycles)	
of contactor typical	5 000 000
reference code according to IEC 81346-2	Q
Substance Prohibitance (Date)	03/01/2017
SVHC substance name	Lead - 7439-92-1
Weight	22.78 kg
Ambient conditions	
installation altitude at height above sea level maximum	2 000 m
ambient temperature	
 during operation 	-25 +55 °C
during storage	-55 +80 °C
relative humidity minimum	10 %
relative humidity during operation	10 95 %
relative humidity at 55 °C according to IEC 60068-2-30 maximum	95 %
Main circuit	
number of poles for main current circuit	3
number of NO contacts for main contacts	3
number of NC contacts for main contacts	0

type of voltage for main current circuit	AC
operating voltage	
• at AC-3 rated value maximum	690 V
at AC-3e rated value maximum	690 V
operational current	
• at AC-1	
— up to 690 V at ambient temperature 40 $^{\circ}\text{C}$ rated value	910 A
— up to 690 V at ambient temperature 55 $^{\circ}\text{C}$ rated value	850 A
• at AC-3	
— at 400 V rated value	820 A
— at 500 V rated value	820 A
— at 690 V rated value	820 A
— at 1000 V rated value	580 A
• at AC-3e	
— at 400 V rated value	630 A
— at 500 V rated value	630 A
— at 690 V rated value	630 A
— at 1000 V rated value	580 A
• at AC-4 at 400 V rated value	690 A
• at AC-6a	
— up to 500 V for current peak value n=20 rated value	675 A
— up to 690 V for current peak value n=20 rated value	675 A
• at AC-6a	
— up to 400 V for current peak value n=30 rated value	450 A
— up to 500 V for current peak value n=30 rated value	450 A
— up to 690 V for current peak value n=30 rated value	450 A
connectable conductor cross-section in main circuit at AC-	
some entre contractor tross-section ill illalli tilituit at At-	
1	
1	600 mm²
	600 mm²
1	600 mm²
at 40 °C minimum permissible operational current for approx. 200000 operating cycles at	600 mm ²
1	
• at 40 °C minimum permissible operational current for approx. 200000 operating cycles at AC-4 • at 400 V rated value	360 A
• at 40 °C minimum permissible operational current for approx. 200000 operating cycles at AC-4 • at 400 V rated value • at 690 V rated value	360 A
• at 40 °C minimum permissible operational current for approx. 200000 operating cycles at AC-4 • at 400 V rated value • at 690 V rated value operating power	360 A
• at 40 °C minimum permissible operational current for approx. 200000 operating cycles at AC-4 • at 400 V rated value • at 690 V rated value operating power • at AC-3	360 A 360 A
• at 40 °C minimum permissible operational current for approx. 200000 operating cycles at AC-4 • at 400 V rated value • at 690 V rated value operating power • at AC-3 — at 230 V rated value	360 A 360 A 260 kW
at 40 °C minimum permissible operational current for approx. 200000 operating cycles at AC-4 at 400 V rated value at 690 V rated value operating power at AC-3 at 230 V rated value at 400 V rated value at 400 V rated value	360 A 360 A 260 kW 450 kW
at 40 °C minimum permissible operational current for approx. 200000 operating cycles at AC-4 at 400 V rated value at 690 V rated value operating power at AC-3 at 230 V rated value at 400 V rated value at 500 V rated value at 500 V rated value	360 A 360 A 260 kW 450 kW
at 40 °C minimum permissible operational current for approx. 200000 operating cycles at AC-4 at 400 V rated value at 690 V rated value operating power at AC-3 at 230 V rated value at 400 V rated value at 690 V rated value	360 A 360 A 260 kW 450 kW 600 kW
• at 40 °C minimum permissible operational current for approx. 200000 operating cycles at AC-4 • at 400 V rated value • at 690 V rated value operating power • at AC-3 — at 230 V rated value — at 400 V rated value — at 500 V rated value — at 690 V rated value — at 690 V rated value — at 1000 V rated value — at 1000 V rated value	360 A 360 A 260 kW 450 kW 600 kW
at 40 °C minimum permissible operational current for approx. 200000 operating cycles at AC-4 at 400 V rated value at 690 V rated value operating power at AC-3 at 230 V rated value at 400 V rated value at 500 V rated value at 690 V rated value at 1000 V rated value at 1000 V rated value at AC-3e	360 A 360 A 260 kW 450 kW 600 kW 800 kW
at 40 °C minimum permissible operational current for approx. 200000 operating cycles at AC-4 at 400 V rated value at 690 V rated value operating power at AC-3 at 230 V rated value at 500 V rated value at 500 V rated value at 690 V rated value at 1000 V rated value at 1000 V rated value at AC-3e at 230 V rated value at 400 V rated value at 400 V rated value at 400 V rated value	360 A 360 A 260 kW 450 kW 600 kW 800 kW 800 kW
at 40 °C minimum permissible operational current for approx. 200000 operating cycles at AC-4 at 400 V rated value at 690 V rated value operating power at AC-3 at 230 V rated value at 400 V rated value at 500 V rated value at 690 V rated value at 690 V rated value at 690 V rated value at 1000 V rated value at 1000 V rated value at 1000 V rated value at 400 V rated value at 690 V rated value	360 A 360 A 260 kW 450 kW 600 kW 800 kW 200 kW 200 kW
at 40 °C minimum permissible operational current for approx. 200000 operating cycles at AC-4 at 400 V rated value at 690 V rated value operating power at AC-3 at 230 V rated value at 400 V rated value at 500 V rated value at 690 V rated value at 690 V rated value at 1000 V rated value at 4C-3e at 230 V rated value at 400 V rated value at 690 V rated value at 1000 V rated value at 690 V rated value at 690 V rated value	360 A 360 A 260 kW 450 kW 600 kW 800 kW 800 kW
at 40 °C minimum permissible operational current for approx. 200000 operating cycles at AC-4 at 400 V rated value at 690 V rated value operating power at AC-3 at 230 V rated value at 400 V rated value at 400 V rated value at 500 V rated value at 690 V rated value at 1000 V rated value at AC-3e at 230 V rated value at 400 V rated value at 690 V rated value at 1000 V rated value	360 A 360 A 260 kW 450 kW 600 kW 800 kW 200 kW 355 kW 600 kW
at 40 °C minimum permissible operational current for approx. 200000 operating cycles at AC-4 at 400 V rated value at 690 V rated value operating power at AC-3 at 230 V rated value at 400 V rated value at 500 V rated value at 690 V rated value at 690 V rated value at 1000 V rated value at 1000 V rated value at 400 V rated value at 400 V rated value at 690 V rated value at 690 V rated value at 400 V rated value at 400 V rated value at 400 V rated value at 690 V rated value at 1000 V rated value	360 A 360 A 260 kW 450 kW 600 kW 800 kW 800 kW 200 kW 355 kW 600 kW 800 kW
at 40 °C minimum permissible operational current for approx. 200000 operating cycles at AC-4 at 400 V rated value at 690 V rated value operating power at AC-3 at 230 V rated value at 400 V rated value at 500 V rated value at 690 V rated value at 690 V rated value at 1000 V rated value at 1000 V rated value at AC-3e at 230 V rated value at 400 V rated value at 690 V rated value at 690 V rated value at 690 V rated value at 1000 V rated value at 1000 V rated value at 690 V rated value at 690 V rated value at 1000 V rated value	360 A 360 A 260 kW 450 kW 600 kW 800 kW 200 kW 355 kW 600 kW
at 40 °C minimum permissible operational current for approx. 200000 operating cycles at AC-4 at 400 V rated value at 690 V rated value operating power at AC-3 at 230 V rated value at 500 V rated value at 690 V rated value at 690 V rated value at 690 V rated value at 1000 V rated value at 1000 V rated value at 400 V rated value at 690 V rated value at 690 V rated value at 1000 V rated value at 1000 V rated value at 1000 V rated value operating apparent power at AC-6a up to 400 V for current peak value n=20 rated value operating apparent power at AC-6a	360 A 360 A 260 kW 450 kW 600 kW 800 kW 800 kW 200 kW 355 kW 600 kW 800 kW
at 40 °C minimum permissible operational current for approx. 200000 operating cycles at AC-4 at 400 V rated value at 690 V rated value operating power at AC-3 at 230 V rated value at 400 V rated value at 500 V rated value at 690 V rated value at 690 V rated value at 1000 V rated value at 1000 V rated value at 1000 V rated value at 400 V rated value at 400 V rated value at 690 V rated value operating apparent power at AC-6a up to 690 V for current peak value n=20 rated value operating apparent power at AC-6a up to 400 V for current peak value n=20 rated value operating apparent power at AC-6a up to 400 V for current peak value n=30 rated value	360 A 360 A 260 kW 450 kW 600 kW 800 kW 800 kW 200 kW 355 kW 600 kW 800 kW
at 40 °C minimum permissible operational current for approx. 200000 operating cycles at AC-4 at 400 V rated value at 690 V rated value operating power at AC-3 at 230 V rated value at 400 V rated value at 400 V rated value at 500 V rated value at 690 V rated value at 690 V rated value at 1000 V rated value at 1000 V rated value at 400 V rated value at 400 V rated value at 400 V rated value at 690 V rated value at 1000 V rated value at 690 V rated value at 1000 V rated value operating apparent power at AC-6a up to 400 V for current peak value n=20 rated value operating apparent power at AC-6a up to 400 V for current peak value n=30 rated value up to 690 V for current peak value n=30 rated value up to 690 V for current peak value n=30 rated value	360 A 360 A 260 kW 450 kW 600 kW 800 kW 800 kW 200 kW 355 kW 600 kW 800 kW 800 kW
at 40 °C minimum permissible operational current for approx. 200000 operating cycles at AC-4 at 400 V rated value at 690 V rated value operating power at AC-3 at 230 V rated value at 400 V rated value at 400 V rated value at 500 V rated value at 690 V rated value at 1000 V rated value at 1000 V rated value at 400 V rated value at 690 V rated value at 690 V rated value at 1000 V rated value at 1000 V rated value at 690 V rated value at 1000 V rated value operating apparent power at AC-6a up to 400 V for current peak value n=20 rated value operating apparent power at AC-6a up to 400 V for current peak value n=30 rated value operating apparent power at AC-6a up to 690 V for current peak value n=30 rated value thermal short-time current limited to 10 s	360 A 360 A 260 kW 450 kW 600 kW 800 kW 800 kW 200 kW 355 kW 600 kW 800 kW 445 kVA 771 kVA
at 40 °C minimum permissible operational current for approx. 200000 operating cycles at AC-4 at 400 V rated value at 690 V rated value operating power at AC-3 at 230 V rated value at 400 V rated value at 400 V rated value at 500 V rated value at 690 V rated value at 690 V rated value at 1000 V rated value at 1000 V rated value at 400 V rated value at 400 V rated value at 400 V rated value at 690 V rated value at 1000 V rated value at 690 V rated value at 1000 V rated value operating apparent power at AC-6a up to 400 V for current peak value n=20 rated value operating apparent power at AC-6a up to 400 V for current peak value n=30 rated value up to 690 V for current peak value n=30 rated value up to 690 V for current peak value n=30 rated value	360 A 360 A 260 kW 450 kW 600 kW 800 kW 800 kW 200 kW 355 kW 600 kW 800 kW 800 kW
at 40 °C minimum permissible operational current for approx. 200000 operating cycles at AC-4 at 400 V rated value at 690 V rated value operating power at AC-3 at 230 V rated value at 400 V rated value at 400 V rated value at 500 V rated value at 690 V rated value at 1000 V rated value at 1000 V rated value at 400 V rated value at 400 V rated value at 400 V rated value at 690 V rated value at 1000 V rated value at 690 V rated value at 1000 V rated value operating apparent power at AC-6a up to 400 V for current peak value n=20 rated value operating apparent power at AC-6a up to 400 V for current peak value n=30 rated value operating apparent power at AC-6a up to 690 V for current peak value n=30 rated value thermal short-time current limited to 10 s power loss [W] at AC-3 at 400 V for rated value of the	360 A 360 A 260 kW 450 kW 600 kW 800 kW 800 kW 200 kW 355 kW 600 kW 800 kW 445 kVA 771 kVA
at 40 °C minimum permissible operational current for approx. 200000 operating cycles at AC-4 at 400 V rated value at 690 V rated value operating power at AC-3 at 230 V rated value at 400 V rated value at 500 V rated value at 690 V rated value at 690 V rated value at 1000 V rated value at 1000 V rated value at 400 V rated value at 400 V rated value at 400 V rated value at 690 V rated value at 1000 V rated value at 1000 V rated value operating apparent power at AC-6a up to 400 V for current peak value n=20 rated value operating apparent power at AC-6a up to 690 V for current peak value n=30 rated value operating apparent power at AC-6a up to 690 V for current peak value n=30 rated value thermal short-time current limited to 10 s power loss [W] at AC-3 at 400 V for rated value of the operational current per conductor	360 A 360 A 260 kW 450 kW 600 kW 800 kW 800 kW 200 kW 355 kW 600 kW 800 kW 445 kVA 771 kVA 297 kVA 514 kVA 7 000 A 70 W
at 40 °C minimum permissible operational current for approx. 200000 operating cycles at AC-4 at 400 V rated value at 690 V rated value at 690 V rated value operating power at AC-3 at 230 V rated value at 500 V rated value at 690 V rated value at 690 V rated value at 1000 V rated value at 1000 V rated value at 1000 V rated value at 400 V rated value at 690 V rated value at 1000 V rated value operating apparent power at AC-6a up to 400 V for current peak value n=20 rated value operating apparent power at AC-6a up to 400 V for current peak value n=30 rated value operating apparent power at AC-6a up to 690 V for current peak value n=30 rated value thermal short-time current limited to 10 s power loss [W] at AC-3 at 400 V for rated value of the operational current per conductor	360 A 360 A 260 kW 450 kW 600 kW 800 kW 800 kW 200 kW 355 kW 600 kW 800 kW 445 kVA 771 kVA 297 kVA 514 kVA 7 000 A 70 W

— at 400 V maximum	500 1/h
— at 690 V maximum	500 1/h
 at AC-2 at AC-3 maximum 	200 1/h
 at AC-2 at AC-3e maximum 	200 1/h
Control circuit/ Control	
type of voltage of the control supply voltage	DC
control supply voltage at DC rated value	220 V
operating range factor control supply voltage rated value of magnet coil at DC	
• initial value	0.8
• full-scale value	1.1
apparent holding power	
at minimum rated control supply voltage at DC	20.6 VA
closing power of magnet coil at DC	960 W
holding power of magnet coil at DC	20.6 W
closing delay	
• at DC	86 280 ms
opening delay	
• at DC	19 25 ms
arcing time	10 15 ms
control version of the switch operating mechanism	Standard A1 - A2
Auxiliary circuit	
number of NC contacts for auxiliary contacts	
attachable	3
instantaneous contact	3
number of NO contacts for auxiliary contacts	·
attachable	3
instantaneous contact	3
operational current at AC-12 maximum	10 A
operational current at AC-12 maximum	
• at 230 V rated value	5.6 A
at 400 V rated value	3.6 A
at 400 V rated value at 500 V rated value	2.5 A
at 500 V rated value at 690 V rated value	2.5 A 2.3 A
	0.33 A
operational current at DC-12 at 440 V rated value operational current at DC-12	0.00 A
•	10.4
at 48 V rated value	10 A
at 48 V rated value at 410 V rated value	10 A
at 110 V rated value	3.2 A
• at 125 V rated value	2.5 A
• at 220 V rated value	0.9 A
• at 600 V rated value	0.22 A
operational current at DC-13	40.4
• at 24 V rated value	10 A
• at 48 V rated value	5 A
• at 110 V rated value	1.14 A
• at 125 V rated value	0.98 A
• at 220 V rated value	0.48 A
at 600 V rated value	0.07 A
contact reliability of auxiliary contacts	one incorrect switching operation of 100 million switching operations (17 V, 5 mA)
UL/CSA ratings	
full-load current (FLA) for 3-phase AC motor	
• at 480 V rated value	820 A
at 600 V rated value	820 A
yielded mechanical performance [hp]	
• for 3-phase AC motor	
— at 200/208 V rated value	290 hp
— at 220/230 V rated value	350 hp
— at 460/480 V rated value	700 hp
— at 575/600 V rated value	860 hp

contact rating of auxiliary contacts according to UL	A600 / Q600
Short-circuit protection	
design of the fuse link	
 for short-circuit protection of the main circuit 	
 — with type of coordination 1 required 	gG: 1250 A (690 V, 100 kA)
— with type of assignment 2 required	gG: 630 A (690 V, 50 kA), aM: 630 A (690 V, 50 kA), BS88: 630 A (690 V, 50 kA)
• for short-circuit protection of the auxiliary switch required	fuse gG: 10 A
nstallation/ mounting/ dimensions	
mounting position	with vertical mounting surface +/-90° rotatable, with vertical mounting surface +/- 22.5° tiltable to the front and back
fastening method	screw fixing
height	295 mm
width	230 mm
depth	237 mm
required spacing	
with side-by-side mounting	
— forwards	20 mm
— upwards	10 mm
— downwards	10 mm
— at the side	10 mm
• for grounded parts	
— forwards	20 mm
— upwards	10 mm
— at the side	10 mm
— downwards	10 mm
for live parts	10 111111
•	20 mm
— forwards	20 mm
— upwards	10 mm
— downwards	10 mm
— at the side	10 mm
Connections/ Terminals	
type of electrical connection	
for main current circuit	Connection bar
for auxiliary and control circuit	screw-type terminals
at contactor for auxiliary contacts	Screw-type terminals
width of connection bar	40 mm
thickness of connection bar	6 mm
diameter of holes	13.5 mm
number of holes	1
type of connectable conductor cross-sections for main contacts	
• stranded	50 240 mm²
finely stranded with core end processing	50 240 mm²
connectable conductor cross-section for main contacts	
finely stranded with core end processing	240 50 mm²
connectable conductor cross-section for auxiliary contacts	
 solid or stranded 	0.5 2.5 mm²
 finely stranded with core end processing 	0.5 2.5 mm²
type of connectable conductor cross-sections	
 for auxiliary contacts 	
— solid	2x (0.5 1.0 mm²), 2x (1.0 2.5 mm²)
 finely stranded with core end processing 	2x (0.5 1.0 mm²), 2x (0.75 2.5 mm²)
• for AWG cables for auxiliary contacts	2x (18 12)
AWG number as coded connectable conductor cross section	
for main contacts	500
for auxiliary contacts	18 12
Safety related data	
product function	
mirror contact according to IEC 60947-4-1	Yes; One NC contact each must be connected in series for the right and left auxiliary switch block respectively

 suitable for safety function 	Yes
•	
service life maximum	20 a
test wear-related service life necessary	Yes
proportion of dangerous failures	
 with low demand rate according to SN 31920 	40 %
 with high demand rate according to SN 31920 	73 %
B10 value with high demand rate according to SN 31920	1 000 000
failure rate [FIT] with low demand rate according to SN 31920	100 FIT
ISO 13849	
device type according to ISO 13849-1	3
overdimensioning according to ISO 13849-2 necessary	Yes
IEC 61508	
safety device type according to IEC 61508-2	Type A
Electrical Safety	
protection class IP on the front according to IEC 60529	IP00
Approvals Certificates	















Functional Saftey	Test Certificates	Marine / Shipping
-------------------	-------------------	-------------------

Type Examination Certificate

Miscellaneous

Special Test Certific-<u>ate</u>

Type Test Certificates/Test Report





Marine / Shipping	other	Dangerous goods
-------------------	-------	-----------------





Miscellaneous

Confirmation

Transport Information

Further information

Information on the packaging

https://support.industry.siemens

Information- and Downloadcenter (Catalogs, Brochures,...)

https://www.siemens.com/ic10

Industry Mall (Online ordering system)

https://mall.industry.siemens.com/mall/en/en/Catalog/product?mlfb=3TF6933-1DM4

Cax online generator

http://support.automation.siemens.com/WW/CAXorder/default.aspx?lang=en&mlfb=3TF6933-1DM4

Service&Support (Manuals, Certificates, Characteristics, FAQs,...)

https://support.industry.siemens.com/cs/ww/en/ps/3TF6933-1DM4

Image database (product images, 2D dimension drawings, 3D models, device circuit diagrams, EPLAN macros, ...)

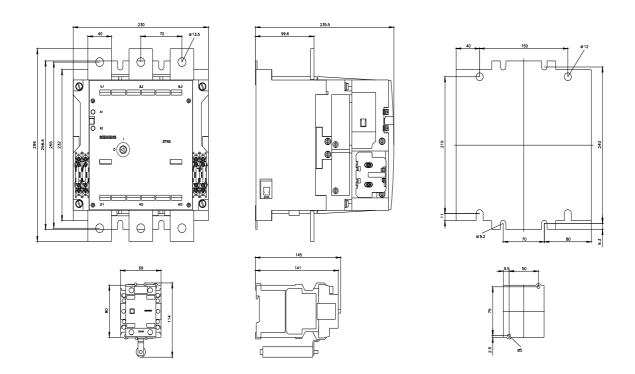
http://www.automation.siemens.com/bilddb/cax_de.aspx?mlfb=3TF6933-1DM4&lang=en

Characteristic: Tripping characteristics, I2t, Let-through current

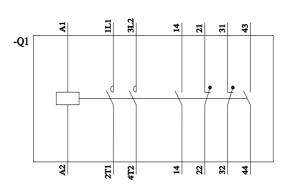
https://support.industry.siemens.com/cs/ww/en/ps/3TF6933-1DM4/char

Further characteristics (e.g. electrical endurance, switching frequency)

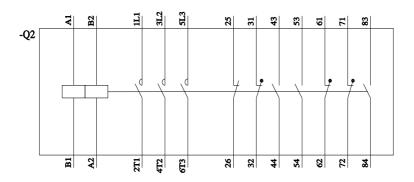
http://www.automation.siemens.com/bilddb/index.aspx?view=Search&mlfb=3TF6933-1DM4&objecttype=14&gridview=view1







3TF6(8,9)33-(1,8)D..



last modified: 6/19/2024 🖸

