## **SIEMENS**

Data sheet 3RW5243-6AC04



EcoTech

SIRIUS soft starter 200-480 V 210 A, 24 V AC/DC Screw terminals Analog output



product brand name	SIRIUS
product category	Hybrid switching devices
product designation	Soft starter
product type designation	3RW52
manufacturer's article number	
<ul> <li>of standard HMI module usable</li> </ul>	3RW5980-0HS00
<ul> <li>of high feature HMI module usable</li> </ul>	3RW5980-0HF00
<ul> <li>of communication module PROFINET standard usable</li> </ul>	3RW5980-0CS00
<ul> <li>of communication module PROFIBUS usable</li> </ul>	3RW5980-0CP00
<ul> <li>of communication module Modbus TCP usable</li> </ul>	3RW5980-0CT00
<ul> <li>of communication module Modbus RTU usable</li> </ul>	3RW5980-0CR00
<ul> <li>of communication module Ethernet/IP</li> </ul>	3RW5980-0CE00
<ul> <li>of circuit breaker usable at 400 V</li> </ul>	3VA2325-7MN32-0AA0; Type of coordination 1, Iq = 65 kA, CLASS 10
<ul> <li>of circuit breaker usable at 500 V</li> </ul>	3VA2325-7MN32-0AA0; Type of coordination 1, Iq = 65 kA, CLASS 10
<ul> <li>of circuit breaker usable at 400 V at inside-delta circuit</li> </ul>	3VA2440-7MN32-0AA0; Type of coordination 1, Iq = 65 kA, CLASS 10
<ul> <li>of circuit breaker usable at 500 V at inside-delta circuit</li> </ul>	3VA2440-7MN32-0AA0; Type of coordination 1, Iq = 65 kA, CLASS 10
<ul> <li>of the gG fuse usable up to 690 V</li> </ul>	2x3NA3354-6; Type of coordination 1, Iq = 65 kA
<ul> <li>of the gG fuse usable at inside-delta circuit up to 500 V</li> </ul>	2x3NA3354-6; Type of coordination 1, Iq = 65 kA
<ul> <li>of full range R fuse link for semiconductor protection usable up to 690 V</li> </ul>	3NE1230-2; Type of coordination 2, Iq = 65 kA
<ul> <li>of back-up R fuse link for semiconductor protection usable up to 690 V</li> </ul>	3NE3333; Type of coordination 2, Iq = 65 kA
General technical data	
starting voltage [%]	30 100 %
stopping voltage [%]	50 %; non-adjustable
about our manner time of a fit about a	0 00-

General technical data	
starting voltage [%]	30 100 %
stopping voltage [%]	50 %; non-adjustable
start-up ramp time of soft starter	0 20 s
current limiting value [%] adjustable	130 700 %
certificate of suitability	
CE marking	Yes
UL approval	Yes
CSA approval	Yes
product component	
HMI-High Feature	No
• is supported HMI-Standard	Yes
is supported HMI-High Feature	Yes
product feature integrated bypass contact system	Yes
number of controlled phases	3
buffering time in the event of power failure	

for main current circuit	100 ms
• for control circuit	100 ms
insulation voltage rated value	600 V
degree of pollution	3, acc. to IEC 60947-4-2
impulse voltage rated value	6 kV
blocking voltage of the thyristor maximum	1 600 V
service factor	1
surge voltage resistance rated value	6 kV
maximum permissible voltage for protective separation	
between main and auxiliary circuit	600 V
shock resistance	15 g / 11 ms, from 12 g / 11 ms with potential contact lifting
utilization category according to IEC 60947-4-2	AC 53a
reference code according to IEC 81346-2	Q
Substance Prohibitance (Date)	02/15/2018
SVHC substance name	Lead - 7439-92-1 Lead monoxide (lead oxide) - 1317-36-8 2-methyl-1-(4-methylthiophenyl)-2-morpholinopropan-1-one - 71868-10-5 Dibutylbis(pentane-2,4-dionato-O,O')tin - 22673-19-4
product function	
• ramp-up (soft starting)	Yes
• ramp-down (soft stop)	Yes
Soft Torque	Yes
<ul> <li>adjustable current limitation</li> </ul>	Yes
pump ramp down	Yes
<ul> <li>intrinsic device protection</li> </ul>	Yes
<ul> <li>motor overload protection</li> </ul>	Yes; Electronic motor overload protection
<ul> <li>evaluation of thermistor motor protection</li> </ul>	No
inside-delta circuit	Yes
• auto-RESET	Yes
manual RESET	Yes
• remote reset	Yes; By turning off the control supply voltage
communication function	Yes
operating measured value display	Yes; Only in conjunction with special accessories
• error logbook	Yes; Only in conjunction with special accessories
via software parameterizable	No
via software configurable	Yes
PROFlenergy	Yes; in connection with the PROFINET Standard communication module
firmware update	Yes
removable terminal for control circuit     terminal control	Yes No
torque control     analog output	Yes; 4 20 mA (default) / 0 10 V (parameterizable with High Feature HMI)
analog output  Power Electronics	166, 4 20 IIIA (delauit) / 0 10 V (parameterizable with high reature fivil)
operational current	
at 40 °C rated value	210 A
at 50 °C rated value	186 A
at 60 °C rated value	170 A
operational current at inside-delta circuit	
at 40 °C rated value	364 A
at 50 °C rated value	322 A
at 60 °C rated value	294 A
operating voltage	
• rated value	200 480 V
at inside-delta circuit rated value	200 480 V
relative negative tolerance of the operating voltage	-15 %
relative positive tolerance of the operating voltage	10 %
relative negative tolerance of the operating voltage at inside-delta circuit	-15 %
relative positive tolerance of the operating voltage at inside-delta circuit	10 %
operating power for 3-phase motors	
• at 230 V at 40 °C rated value	55 kW
• at 230 V at inside-delta circuit at 40 °C rated value	110 kW

• at 400 V at 40 °C rated value	110 kW
• at 400 V at inside-delta circuit at 40 °C rated value	200 kW
Operating frequency 1 rated value	50 Hz
Operating frequency 2 rated value	60 Hz
relative negative tolerance of the operating frequency	-10 %
relative positive tolerance of the operating frequency	10 %
adjustable motor current	
<ul> <li>at rotary coding switch on switch position 1</li> </ul>	90 A
<ul> <li>at rotary coding switch on switch position 2</li> </ul>	98 A
<ul> <li>at rotary coding switch on switch position 3</li> </ul>	106 A
<ul> <li>at rotary coding switch on switch position 4</li> </ul>	114 A
<ul> <li>at rotary coding switch on switch position 5</li> </ul>	122 A
<ul> <li>at rotary coding switch on switch position 6</li> </ul>	130 A
<ul> <li>at rotary coding switch on switch position 7</li> </ul>	138 A
<ul> <li>at rotary coding switch on switch position 8</li> </ul>	146 A
<ul> <li>at rotary coding switch on switch position 9</li> </ul>	154 A
at rotary coding switch on switch position 10	162 A
at rotary coding switch on switch position 11	170 A
at rotary coding switch on switch position 12	178 A
at rotary coding switch on switch position 13	186 A
at rotary coding switch on switch position 14	194 A
at rotary coding switch on switch position 15	202 A
at rotary coding switch on switch position 16	210 A
• minimum	90 A
adjustable motor current	
for inside-delta circuit at rotary coding switch on switch position 1	156 A
<ul> <li>for inside-delta circuit at rotary coding switch on switch position 2</li> </ul>	170 A
<ul> <li>for inside-delta circuit at rotary coding switch on switch position 3</li> </ul>	184 A
<ul> <li>for inside-delta circuit at rotary coding switch on switch position 4</li> </ul>	197 A
<ul> <li>for inside-delta circuit at rotary coding switch on switch position 5</li> </ul>	211 A
<ul> <li>for inside-delta circuit at rotary coding switch on switch position 6</li> </ul>	225 A
<ul> <li>for inside-delta circuit at rotary coding switch on switch position 7</li> </ul>	239 A
<ul> <li>for inside-delta circuit at rotary coding switch on switch position 8</li> </ul>	253 A
<ul> <li>for inside-delta circuit at rotary coding switch on switch position 9</li> </ul>	267 A
for inside-delta circuit at rotary coding switch on switch position 10	281 A
for inside-delta circuit at rotary coding switch on switch position 11     for inside delta circuit at rotary coding switch on switch and for inside delta circuit at rotary coding switch on switch and for inside delta circuit at rotary coding switch an awitch and for inside delta circuit at rotary coding switch an awitch and for inside delta circuit at rotary coding switch an awitch and for inside delta circuit at rotary coding switch an awitch and for inside delta circuit at rotary coding switch an awitch and for inside delta circuit at rotary coding switch and switch an	294 A
for inside-delta circuit at rotary coding switch on switch position 12     for inside delta circuit at rotary coding switch on switch and for inside delta circuit at rotary coding switch on switch and for inside delta circuit at rotary coding switch an awitch and for inside delta circuit at rotary coding switch an awitch and for inside delta circuit at rotary coding switch an awitch and for inside delta circuit at rotary coding switch an awitch and for inside delta circuit at rotary coding switch an awitch and for inside delta circuit at rotary coding switch and switch an	308 A
for inside-delta circuit at rotary coding switch on switch position 13     for inside delta circuit at rotary coding switch on switch	322 A
for inside-delta circuit at rotary coding switch on switch position 14      for inside-delta circuit at rotary coding switch on switch	336 A 350 A
for inside-delta circuit at rotary coding switch on switch position 15     for inside delta circuit at rotary coding switch on switch	
<ul> <li>for inside-delta circuit at rotary coding switch on switch position 16</li> <li>at inside-delta circuit minimum</li> </ul>	364 A 156 A
at inside-detta circuit minimum  minimum load [%]	156 A 15 %; Relative to smallest settable le
	10 /u, INCIALIVE ID SITIALIESI SELLADIE IE
power loss [W] for rated value of the current at AC	75 W
a at 40 °C after startus	/;) VV
• at 40 °C after startup	
• at 50 °C after startup	68 W
at 50 °C after startup     at 60 °C after startup	
• at 50 °C after startup	68 W

• at 60 °C during startup	2 617 W
Control circuit/ Control	
type of voltage of the control supply voltage	AC/DC
control supply voltage at AC	
• at 50 Hz rated value	24 V
• at 60 Hz rated value	24 V
relative negative tolerance of the control supply voltage at	-20 %
AC at 50 Hz	-20 /0
relative positive tolerance of the control supply voltage at AC at 50 Hz	20 %
relative negative tolerance of the control supply voltage at AC at 60 Hz	-20 %
relative positive tolerance of the control supply voltage at AC at 60 Hz	20 %
control supply voltage frequency	50 60 Hz
relative negative tolerance of the control supply voltage	-10 %
frequency	40.07
relative positive tolerance of the control supply voltage frequency	10 %
control supply voltage at DC	24 \/
• rated value	24 V
relative negative tolerance of the control supply voltage at DC	-20 %
relative positive tolerance of the control supply voltage at DC	20 %
control supply current in standby mode rated value	160 mA
holding current in bypass operation rated value	470 mA
inrush current by closing the bypass contacts maximum	7.6 A
inrush current peak at application of control supply voltage maximum	3.3 A
duration of inrush current peak at application of control supply voltage	12.1 ms
design of the overvoltage protection	Varistor
dealers of about already action for the first terms	4.0 (0.00 (100-4.14)) (0.0 (100-4.14) (100-4.14) (100-4.14)
design of short-circuit protection for control circuit	4 A gG fuse (Icu=1 kA), 6 A quick-acting fuse (Icu=1 kA), C1 miniature circuit breaker (Icu= 600 A), C6 miniature circuit breaker (Icu= 300 A); Is not part of scope of supply
Inputs/ Outputs	breaker (Icu= 600 A), C6 miniature circuit breaker (Icu= 300 A); Is not part of
	breaker (Icu= 600 A), C6 miniature circuit breaker (Icu= 300 A); Is not part of
Inputs/ Outputs	breaker (Icu= 600 A), C6 miniature circuit breaker (Icu= 300 A); Is not part of scope of supply
Inputs/ Outputs number of digital inputs	breaker (Icu= 600 A), C6 miniature circuit breaker (Icu= 300 A); Is not part of scope of supply
Inputs/ Outputs number of digital inputs number of digital outputs	breaker (Icu= 600 A), C6 miniature circuit breaker (Icu= 300 A); Is not part of scope of supply  1 3
Inputs/ Outputs  number of digital inputs  number of digital outputs  • not parameterizable	breaker (Icu= 600 A), C6 miniature circuit breaker (Icu= 300 A); Is not part of scope of supply  1 3 2
Inputs/ Outputs  number of digital inputs  number of digital outputs  • not parameterizable  digital output version	breaker (Icu= 600 A), C6 miniature circuit breaker (Icu= 300 A); Is not part of scope of supply  1 3 2 2 normally-open contacts (NO) / 1 changeover contact (CO)
Inputs/ Outputs  number of digital inputs  number of digital outputs  • not parameterizable  digital output version  number of analog outputs	breaker (Icu= 600 A), C6 miniature circuit breaker (Icu= 300 A); Is not part of scope of supply  1 3 2 2 normally-open contacts (NO) / 1 changeover contact (CO)
Inputs/ Outputs  number of digital inputs  number of digital outputs  • not parameterizable  digital output version  number of analog outputs  switching capacity current of the relay outputs	breaker (Icu= 600 A), C6 miniature circuit breaker (Icu= 300 A); Is not part of scope of supply  1 3 2 2 normally-open contacts (NO) / 1 changeover contact (CO) 1
Inputs/ Outputs  number of digital inputs  number of digital outputs  • not parameterizable  digital output version  number of analog outputs  switching capacity current of the relay outputs  • at AC-15 at 250 V rated value	breaker (Icu= 600 A), C6 miniature circuit breaker (Icu= 300 A); Is not part of scope of supply  1 3 2 2 normally-open contacts (NO) / 1 changeover contact (CO) 1
Inputs/ Outputs  number of digital inputs  number of digital outputs  • not parameterizable  digital output version  number of analog outputs  switching capacity current of the relay outputs  • at AC-15 at 250 V rated value  • at DC-13 at 24 V rated value	breaker (Icu= 600 A), C6 miniature circuit breaker (Icu= 300 A); Is not part of scope of supply  1 3 2 2 normally-open contacts (NO) / 1 changeover contact (CO) 1
Inputs/ Outputs  number of digital inputs number of digital outputs  • not parameterizable digital output version number of analog outputs switching capacity current of the relay outputs  • at AC-15 at 250 V rated value • at DC-13 at 24 V rated value Installation/ mounting/ dimensions	breaker (Icu= 600 A), C6 miniature circuit breaker (Icu= 300 A); Is not part of scope of supply  1 3 2 2 normally-open contacts (NO) / 1 changeover contact (CO) 1 3 A 1 A  with vertical mounting surface +/-90° rotatable, with vertical mounting surface
Inputs/ Outputs  number of digital inputs  number of digital outputs  • not parameterizable  digital output version  number of analog outputs  switching capacity current of the relay outputs  • at AC-15 at 250 V rated value  • at DC-13 at 24 V rated value  Installation/ mounting/ dimensions  mounting position	breaker (Icu= 600 A), C6 miniature circuit breaker (Icu= 300 A); Is not part of scope of supply  1 3 2 2 normally-open contacts (NO) / 1 changeover contact (CO) 1 3 A 1 A  with vertical mounting surface +/-90° rotatable, with vertical mounting surface +/- 22.5° tiltable to the front and back
Inputs/ Outputs  number of digital inputs  number of digital outputs  • not parameterizable  digital output version  number of analog outputs  switching capacity current of the relay outputs  • at AC-15 at 250 V rated value  • at DC-13 at 24 V rated value  Installation/ mounting/ dimensions  mounting position	breaker (Icu= 600 A), C6 miniature circuit breaker (Icu= 300 A); Is not part of scope of supply  1 3 2 2 normally-open contacts (NO) / 1 changeover contact (CO) 1 3 A 1 A  with vertical mounting surface +/-90° rotatable, with vertical mounting surface +/- 22.5° tiltable to the front and back screw fixing
Inputs/ Outputs  number of digital inputs  number of digital outputs  • not parameterizable  digital output version  number of analog outputs  switching capacity current of the relay outputs  • at AC-15 at 250 V rated value  • at DC-13 at 24 V rated value  Installation/ mounting/ dimensions  mounting position  fastening method  height	breaker (Icu= 600 A), C6 miniature circuit breaker (Icu= 300 A); Is not part of scope of supply  1 3 2 2 normally-open contacts (NO) / 1 changeover contact (CO) 1 3 A 1 A  with vertical mounting surface +/-90° rotatable, with vertical mounting surface +/- 22.5° tiltable to the front and back screw fixing 393 mm
Inputs/ Outputs  number of digital inputs  number of digital outputs  • not parameterizable  digital output version  number of analog outputs  switching capacity current of the relay outputs  • at AC-15 at 250 V rated value  • at DC-13 at 24 V rated value  Installation/ mounting/ dimensions  mounting position  fastening method  height  width	breaker (Icu= 600 A), C6 miniature circuit breaker (Icu= 300 A); Is not part of scope of supply  1 3 2 2 normally-open contacts (NO) / 1 changeover contact (CO) 1 3 A 1 A  with vertical mounting surface +/-90° rotatable, with vertical mounting surface +/- 22.5° tiltable to the front and back screw fixing 393 mm 210 mm
Inputs/ Outputs  number of digital inputs  number of digital outputs  • not parameterizable  digital output version  number of analog outputs  switching capacity current of the relay outputs  • at AC-15 at 250 V rated value  • at DC-13 at 24 V rated value  Installation/ mounting/ dimensions  mounting position  fastening method  height  width  depth	breaker (Icu= 600 A), C6 miniature circuit breaker (Icu= 300 A); Is not part of scope of supply  1 3 2 2 normally-open contacts (NO) / 1 changeover contact (CO) 1 3 A 1 A  with vertical mounting surface +/-90° rotatable, with vertical mounting surface +/- 22.5° tiltable to the front and back screw fixing 393 mm 210 mm
Inputs/ Outputs  number of digital inputs  number of digital outputs  • not parameterizable  digital output version  number of analog outputs  switching capacity current of the relay outputs  • at AC-15 at 250 V rated value  • at DC-13 at 24 V rated value  Installation/ mounting/ dimensions  mounting position  fastening method  height  width  depth  required spacing with side-by-side mounting	breaker (Icu= 600 A), C6 miniature circuit breaker (Icu= 300 A); Is not part of scope of supply  1 3 2 2 normally-open contacts (NO) / 1 changeover contact (CO) 1 3 A 1 A  with vertical mounting surface +/-90° rotatable, with vertical mounting surface +/- 22.5° tiltable to the front and back screw fixing 393 mm 210 mm 203 mm
Inputs/ Outputs  number of digital inputs  number of digital outputs  • not parameterizable  digital output version  number of analog outputs  switching capacity current of the relay outputs  • at AC-15 at 250 V rated value  • at DC-13 at 24 V rated value  Installation/ mounting/ dimensions  mounting position  fastening method  height  width  depth  required spacing with side-by-side mounting  • forwards	breaker (Icu= 600 A), C6 miniature circuit breaker (Icu= 300 A); Is not part of scope of supply  1 3 2 2 normally-open contacts (NO) / 1 changeover contact (CO) 1 3 A 1 A  with vertical mounting surface +/-90° rotatable, with vertical mounting surface +/- 22.5° tiltable to the front and back screw fixing 393 mm 210 mm 203 mm
Inputs/ Outputs  number of digital inputs  number of digital outputs  • not parameterizable  digital output version  number of analog outputs  switching capacity current of the relay outputs  • at AC-15 at 250 V rated value  • at DC-13 at 24 V rated value  Installation/ mounting/ dimensions  mounting position  fastening method  height  width  depth  required spacing with side-by-side mounting  • forwards  • backwards	breaker (Icu= 600 A), C6 miniature circuit breaker (Icu= 300 A); Is not part of scope of supply  1 3 2 2 normally-open contacts (NO) / 1 changeover contact (CO) 1 3 A 1 A  with vertical mounting surface +/-90° rotatable, with vertical mounting surface +/- 22.5° tiltable to the front and back screw fixing 393 mm 210 mm 203 mm
Inputs/ Outputs  number of digital inputs  number of digital outputs  • not parameterizable  digital output version  number of analog outputs  switching capacity current of the relay outputs  • at AC-15 at 250 V rated value  • at DC-13 at 24 V rated value  Installation/ mounting/ dimensions  mounting position  fastening method  height  width  depth  required spacing with side-by-side mounting  • forwards  • backwards  • upwards	breaker (Icu= 600 A), C6 miniature circuit breaker (Icu= 300 A); Is not part of scope of supply  1 3 2 2 normally-open contacts (NO) / 1 changeover contact (CO) 1  3 A 1 A  with vertical mounting surface +/-90° rotatable, with vertical mounting surface +/- 22.5° tiltable to the front and back screw fixing 393 mm 210 mm 203 mm  10 mm 0 mm 100 mm
Inputs/ Outputs  number of digital inputs  number of digital outputs  • not parameterizable  digital output version  number of analog outputs  switching capacity current of the relay outputs  • at AC-15 at 250 V rated value  • at DC-13 at 24 V rated value  Installation/ mounting/ dimensions  mounting position  fastening method  height  width  depth  required spacing with side-by-side mounting  • forwards  • backwards  • upwards  • downwards	breaker (Icu= 600 A), C6 miniature circuit breaker (Icu= 300 A); Is not part of scope of supply  1 3 2 2 normally-open contacts (NO) / 1 changeover contact (CO) 1 3 A 1 A  with vertical mounting surface +/-90° rotatable, with vertical mounting surface +/- 22.5° tiltable to the front and back screw fixing 393 mm 210 mm 203 mm  10 mm 0 mm 100 mm 75 mm
Inputs/ Outputs  number of digital inputs  number of digital outputs  • not parameterizable  digital output version  number of analog outputs  switching capacity current of the relay outputs  • at AC-15 at 250 V rated value  • at DC-13 at 24 V rated value  Installation/ mounting/ dimensions  mounting position  fastening method  height  width  depth  required spacing with side-by-side mounting  • forwards  • backwards  • upwards  • downwards  • at the side	breaker (Icu= 600 A), C6 miniature circuit breaker (Icu= 300 A); Is not part of scope of supply  1 3 2 2 normally-open contacts (NO) / 1 changeover contact (CO) 1  3 A 1 A  with vertical mounting surface +/-90° rotatable, with vertical mounting surface +/- 22.5° tiltable to the front and back screw fixing 393 mm 210 mm 203 mm  10 mm 0 mm 100 mm 75 mm 5 mm
Inputs/ Outputs  number of digital inputs  number of digital outputs  • not parameterizable  digital output version  number of analog outputs  switching capacity current of the relay outputs  • at AC-15 at 250 V rated value  • at DC-13 at 24 V rated value  Installation/ mounting/ dimensions  mounting position  fastening method  height  width  depth  required spacing with side-by-side mounting  • forwards  • backwards  • upwards  • downwards  • at the side  weight without packaging	breaker (Icu= 600 A), C6 miniature circuit breaker (Icu= 300 A); Is not part of scope of supply  1 3 2 2 normally-open contacts (NO) / 1 changeover contact (CO) 1  3 A 1 A  with vertical mounting surface +/-90° rotatable, with vertical mounting surface +/- 22.5° tiltable to the front and back screw fixing 393 mm 210 mm 203 mm  10 mm 0 mm 100 mm 75 mm 5 mm
Inputs/ Outputs  number of digital inputs  number of digital outputs  • not parameterizable  digital output version  number of analog outputs  switching capacity current of the relay outputs  • at AC-15 at 250 V rated value  • at DC-13 at 24 V rated value  Installation/ mounting/ dimensions  mounting position  fastening method  height  width  depth  required spacing with side-by-side mounting  • forwards  • backwards  • upwards  • downwards  • at the side  weight without packaging  Connections/ Terminals	breaker (Icu= 600 A), C6 miniature circuit breaker (Icu= 300 A); Is not part of scope of supply  1 3 2 2 normally-open contacts (NO) / 1 changeover contact (CO) 1  3 A 1 A  with vertical mounting surface +/-90° rotatable, with vertical mounting surface +/-22.5° tiltable to the front and back screw fixing 393 mm 210 mm 203 mm  10 mm 0 mm 100 mm 75 mm 5 mm
Inputs/ Outputs  number of digital inputs  • not parameterizable  digital output version  number of analog outputs  switching capacity current of the relay outputs  • at AC-15 at 250 V rated value  • at DC-13 at 24 V rated value  Installation/ mounting/ dimensions  mounting position  fastening method  height  width  depth  required spacing with side-by-side mounting  • forwards  • backwards  • upwards  • downwards  • at the side  weight without packaging  Connections/ Terminals  type of electrical connection	breaker (Icu= 600 A), C6 miniature circuit breaker (Icu= 300 A); Is not part of scope of supply  1 3 2 2 normally-open contacts (NO) / 1 changeover contact (CO) 1 3 A 1 A  with vertical mounting surface +/-90° rotatable, with vertical mounting surface +/- 22.5° tiltable to the front and back screw fixing 393 mm 210 mm 203 mm  10 mm 0 mm 100 mm 75 mm 5 mm 9.9 kg

type of connectable conductor cross-sections	
<ul> <li>for DIN cable lug for main contacts stranded</li> </ul>	2x (50 240 mm²)
for DIN cable lug for main contacts finely stranded	2x (70 240 mm²)
type of connectable conductor cross-sections	
<ul> <li>for control circuit solid</li> </ul>	1x (0.5 4.0 mm²), 2x (0.5 2.5 mm²)
<ul> <li>for control circuit finely stranded with core end processing</li> </ul>	1x (0.5 2.5 mm²), 2x (0.5 1.5 mm²)
<ul> <li>for AWG cables for control circuit solid</li> </ul>	1x (20 12), 2x (20 14)
wire length	
<ul> <li>between soft starter and motor maximum</li> </ul>	800 m
<ul> <li>at the digital inputs at AC maximum</li> </ul>	100 m
at the digital inputs at DC maximum	1 000 m
tightening torque	
for main contacts with screw-type terminals	14 24 N·m
for auxiliary and control contacts with screw-type terminals	0.8 1.2 N·m
tightening torque [lbf·in]	
for main contacts with screw-type terminals	124 210 lbf·in
for auxiliary and control contacts with screw-type terminals	7 10.3 lbf·in
Ambient conditions	
installation altitude at height above sea level maximum	5 000 m; Derating as of 1000 m, see catalog
	5 555 III, Detailing as of 1550 III, see calalog
ambient temperature	25 LG0 °C: Plagge cheering at temperatures of 40 °C or shove
during operation     during storage and transport	-25 +60 °C; Please observe derating at temperatures of 40 °C or above -40 +80 °C
during storage and transport	-40 +80 C
environmental category	
during operation according to IEC 60721	3K6 (no ice formation, only occasional condensation), 3C3 (no salt mist), 3S2 (sand must not get into the devices), 3M6
<ul> <li>during storage according to IEC 60721</li> </ul>	1K6 (only occasional condensation), 1C2 (no salt mist), 1S2 (sand must not get inside the devices), 1M4
during transport according to IEC 60721	2K2, 2C1, 2S1, 2M2 (max. fall height 0.3 m)
Environmental footprint	
Siemens Eco Profile (SEP)	Siemens EcoTech
EMC emitted interference	acc. to IEC 60947-4-2: Class A
Communication/ Protocol	
communication module is succeeded	
communication module is supported	
PROFINET standard	Yes
**	Yes Yes
PROFINET standard	
<ul><li>PROFINET standard</li><li>EtherNet/IP</li></ul>	Yes
<ul><li>PROFINET standard</li><li>EtherNet/IP</li><li>Modbus RTU</li></ul>	Yes Yes
<ul> <li>PROFINET standard</li> <li>EtherNet/IP</li> <li>Modbus RTU</li> <li>Modbus TCP</li> </ul>	Yes Yes Yes
<ul> <li>PROFINET standard</li> <li>EtherNet/IP</li> <li>Modbus RTU</li> <li>Modbus TCP</li> <li>PROFIBUS</li> </ul>	Yes Yes Yes
PROFINET standard  EtherNet/IP  Modbus RTU  Modbus TCP  PROFIBUS  UL/CSA ratings	Yes Yes Yes
PROFINET standard  EtherNet/IP  Modbus RTU  Modbus TCP  PROFIBUS  UL/CSA ratings  manufacturer's article number	Yes Yes Yes
PROFINET standard  EtherNet/IP  Modbus RTU  Modbus TCP  PROFIBUS  UL/CSA ratings  manufacturer's article number  of circuit breaker usable for Standard Faults	Yes Yes Yes Yes Yes
PROFINET standard  EtherNet/IP  Modbus RTU  Modbus TCP PROFIBUS  UL/CSA ratings  manufacturer's article number  of circuit breaker usable for Standard Faults — at 460/480 V according to UL — 60/480 V according to UL	Yes Yes Yes Yes Yes  Siemens type: 3VA53, max. 400 A or 3VA54, max. 600 A; Iq = 10 kA Siemens type: 3VA53, max. 400 A or 3VA54, max. 600 A; Iq max = 65 kA
PROFINET standard  EtherNet/IP  Modbus RTU  Modbus TCP  PROFIBUS  UL/CSA ratings  manufacturer's article number  of circuit breaker usable for Standard Faults  at 460/480 V according to UL  60/480 V at inside-delta circuit according to UL	Yes Yes Yes Yes Yes Yes  Siemens type: 3VA53, max. 400 A or 3VA54, max. 600 A; lq = 10 kA Siemens type: 3VA53, max. 400 A or 3VA54, max. 600 A; lq max = 65 kA Siemens type: 3VA53, max. 400 A or 3VA54, max. 600 A; lq = 10 kA
PROFINET standard  EtherNet/IP  Modbus RTU  Modbus TCP  PROFIBUS  UL/CSA ratings  manufacturer's article number  of circuit breaker usable for Standard Faults  at 460/480 V according to UL  60/480 V according to UL  at 460/480 V at inside-delta circuit according to UL  60/480 V at inside-delta circuit according to UL	Yes Yes Yes Yes Yes  Siemens type: 3VA53, max. 400 A or 3VA54, max. 600 A; Iq = 10 kA Siemens type: 3VA53, max. 400 A or 3VA54, max. 600 A; Iq max = 65 kA Siemens type: 3VA53, max. 400 A or 3VA54, max. 600 A; Iq = 10 kA Siemens type: 3VA53, max. 400 A or 3VA54, max. 600 A; Iq max = 65 kA
PROFINET standard  EtherNet/IP  Modbus RTU  Modbus TCP  PROFIBUS  UL/CSA ratings  manufacturer's article number  of circuit breaker usable for Standard Faults  at 460/480 V according to UL  60/480 V according to UL  at 460/480 V at inside-delta circuit according to UL  60/480 V at inside-delta circuit according to UL  at 575/600 V according to UL	Yes Yes Yes Yes Yes  Siemens type: 3VA53, max. 400 A or 3VA54, max. 600 A; Iq = 10 kA Siemens type: 3VA53, max. 400 A or 3VA54, max. 600 A; Iq max = 65 kA Siemens type: 3VA53, max. 400 A or 3VA54, max. 600 A; Iq max = 65 kA Siemens type: 3VA53, max. 400 A or 3VA54, max. 600 A; Iq max = 65 kA Siemens type: 3VA53, max. 400 A or 3VA54, max. 600 A; Iq max = 65 kA Siemens type: 3VA53, max. 400 A or 3VA54, max. 600 A; Iq = 10 kA
PROFINET standard  EtherNet/IP  Modbus RTU  Modbus TCP  PROFIBUS  UL/CSA ratings  manufacturer's article number  of circuit breaker usable for Standard Faults  — at 460/480 V according to UL  — 60/480 V according to UL  — at 460/480 V at inside-delta circuit according to UL  — 60/480 V at inside-delta circuit according to UL  — at 575/600 V according to UL  — at 575/600 V according to UL	Yes Yes Yes Yes Yes  Siemens type: 3VA53, max. 400 A or 3VA54, max. 600 A; Iq = 10 kA Siemens type: 3VA53, max. 400 A or 3VA54, max. 600 A; Iq max = 65 kA Siemens type: 3VA53, max. 400 A or 3VA54, max. 600 A; Iq = 10 kA Siemens type: 3VA53, max. 400 A or 3VA54, max. 600 A; Iq max = 65 kA
PROFINET standard  EtherNet/IP  Modbus RTU  Modbus TCP PROFIBUS  UL/CSA ratings  manufacturer's article number  of circuit breaker usable for Standard Faults — at 460/480 V according to UL — 60/480 V according to UL — at 460/480 V at inside-delta circuit according to UL — 60/480 V at inside-delta circuit according to UL — at 575/600 V according to UL — at 575/600 V at inside-delta circuit according to UL — at 575/600 V at inside-delta circuit according to UL  of the fuse — usable for Standard Faults up to 575/600 V	Yes Yes Yes Yes Yes  Siemens type: 3VA53, max. 400 A or 3VA54, max. 600 A; Iq = 10 kA Siemens type: 3VA53, max. 400 A or 3VA54, max. 600 A; Iq max = 65 kA Siemens type: 3VA53, max. 400 A or 3VA54, max. 600 A; Iq max = 65 kA Siemens type: 3VA53, max. 400 A or 3VA54, max. 600 A; Iq max = 65 kA Siemens type: 3VA53, max. 400 A or 3VA54, max. 600 A; Iq max = 65 kA Siemens type: 3VA53, max. 400 A or 3VA54, max. 600 A; Iq = 10 kA
PROFINET standard  EtherNet/IP  Modbus RTU  Modbus TCP PROFIBUS  UL/CSA ratings  manufacturer's article number  of circuit breaker usable for Standard Faults  at 460/480 V according to UL  60/480 V according to UL  at 460/480 V at inside-delta circuit according to UL  60/480 V at inside-delta circuit according to UL  at 575/600 V according to UL  at 575/600 V at inside-delta circuit according to UL  at 575/600 V at inside-delta circuit according to UL  at 575/600 V at inside-delta circuit according to UL  at 575/600 V at inside-delta circuit according to UL  of the fuse  usable for Standard Faults up to 575/600 V according to UL  usable for High Faults up to 575/600 V according to	Yes Yes Yes Yes Yes Yes  Siemens type: 3VA53, max. 400 A or 3VA54, max. 600 A; lq = 10 kA Siemens type: 3VA53, max. 400 A or 3VA54, max. 600 A; lq max = 65 kA Siemens type: 3VA53, max. 400 A or 3VA54, max. 600 A; lq max = 65 kA Siemens type: 3VA53, max. 400 A or 3VA54, max. 600 A; lq max = 65 kA Siemens type: 3VA53, max. 400 A or 3VA54, max. 600 A; lq = 10 kA Siemens type: 3VA53, max. 400 A or 3VA54, max. 600 A; lq = 10 kA Siemens type: 3VA53, max. 400 A or 3VA54, max. 600 A; lq = 10 kA
PROFINET standard  EtherNet/IP  Modbus RTU  Modbus TCP  PROFIBUS  UL/CSA ratings  manufacturer's article number  of circuit breaker usable for Standard Faults  — at 460/480 V according to UL  — 60/480 V according to UL  — at 460/480 V at inside-delta circuit according to UL  — at 575/600 V according to UL  — at 575/600 V according to UL  — at 575/600 V at inside-delta circuit according to UL  — at 575/600 V at inside-delta circuit according to UL  — at 575/600 V at inside-delta circuit according to UL  — usable for Standard Faults up to 575/600 V according to UL  — usable for High Faults up to 575/600 V according to UL  — usable for Standard Faults at inside-delta circuit up	Yes Yes Yes Yes Yes  Siemens type: 3VA53, max. 400 A or 3VA54, max. 600 A; lq = 10 kA Siemens type: 3VA53, max. 400 A or 3VA54, max. 600 A; lq max = 65 kA Siemens type: 3VA53, max. 400 A or 3VA54, max. 600 A; lq = 10 kA Siemens type: 3VA53, max. 400 A or 3VA54, max. 600 A; lq max = 65 kA Siemens type: 3VA53, max. 400 A or 3VA54, max. 600 A; lq = 10 kA Siemens type: 3VA53, max. 400 A or 3VA54, max. 600 A; lq = 10 kA Type: Class J / L, max. 700 A; lq = 10 kA
PROFINET standard  EtherNet/IP  Modbus RTU  Modbus TCP PROFIBUS  UL/CSA ratings  manufacturer's article number  of circuit breaker usable for Standard Faults  at 460/480 V according to UL  60/480 V according to UL  at 460/480 V at inside-delta circuit according to UL  at 575/600 V according to UL  at 575/600 V at inside-delta circuit according to UL  at 575/600 V at inside-delta circuit according to UL  at 575/600 V at inside-delta circuit according to UL  at 575/600 V at inside-delta circuit according to UL  usable for Standard Faults up to 575/600 V according to UL  usable for High Faults up to 575/600 V according to UL  usable for Standard Faults at inside-delta circuit up to 575/600 V according to UL  usable for Standard Faults at inside-delta circuit up to 575/600 V according to UL  usable for High Faults at inside-delta circuit up to 575/600 V according to UL	Yes Yes Yes Yes Yes  Siemens type: 3VA53, max. 400 A or 3VA54, max. 600 A; Iq = 10 kA Siemens type: 3VA53, max. 400 A or 3VA54, max. 600 A; Iq max = 65 kA Siemens type: 3VA53, max. 400 A or 3VA54, max. 600 A; Iq = 10 kA Siemens type: 3VA53, max. 400 A or 3VA54, max. 600 A; Iq max = 65 kA Siemens type: 3VA53, max. 400 A or 3VA54, max. 600 A; Iq = 10 kA Siemens type: 3VA53, max. 400 A or 3VA54, max. 600 A; Iq = 10 kA Type: Class J / L, max. 700 A; Iq = 10 kA  Type: Class J / L, max. 700 A; Iq = 100 kA
PROFINET standard  EtherNet/IP  Modbus RTU  Modbus TCP  PROFIBUS  UL/CSA ratings  manufacturer's article number  of circuit breaker usable for Standard Faults  at 460/480 V according to UL  60/480 V according to UL  at 460/480 V at inside-delta circuit according to UL  60/480 V at inside-delta circuit according to UL  at 575/600 V according to UL  at 575/600 V at inside-delta circuit according to UL  at 575/600 V at inside-delta circuit according to UL  at 575/600 V at inside-delta circuit according to UL  usable for Standard Faults up to 575/600 V according to UL  usable for High Faults up to 575/600 V according to UL  usable for Standard Faults at inside-delta circuit up to 575/600 V according to UL  usable for High Faults at inside-delta circuit up to 575/600 V according to UL	Yes Yes Yes Yes Yes  Siemens type: 3VA53, max. 400 A or 3VA54, max. 600 A; Iq = 10 kA Siemens type: 3VA53, max. 400 A or 3VA54, max. 600 A; Iq max = 65 kA Siemens type: 3VA53, max. 400 A or 3VA54, max. 600 A; Iq = 10 kA Siemens type: 3VA53, max. 400 A or 3VA54, max. 600 A; Iq max = 65 kA Siemens type: 3VA53, max. 400 A or 3VA54, max. 600 A; Iq = 10 kA Siemens type: 3VA53, max. 400 A or 3VA54, max. 600 A; Iq = 10 kA Type: Class J / L, max. 700 A; Iq = 10 kA  Type: Class J / L, max. 700 A; Iq = 10 kA  Type: Class J / L, max. 700 A; Iq = 10 kA
PROFINET standard  EtherNet/IP  Modbus RTU  Modbus TCP  PROFIBUS  UL/CSA ratings  manufacturer's article number  of circuit breaker usable for Standard Faults  at 460/480 V according to UL  60/480 V according to UL  at 460/480 V at inside-delta circuit according to UL  60/480 V at inside-delta circuit according to UL  at 575/600 V according to UL  at 575/600 V at inside-delta circuit according to UL  at 575/600 V at inside-delta circuit according to UL  usable for Standard Faults up to 575/600 V according to UL  usable for High Faults up to 575/600 V according to UL  usable for Standard Faults at inside-delta circuit up to 575/600 V according to UL  usable for High Faults at inside-delta circuit up to 575/600 V according to UL  usable for High Faults at inside-delta circuit up to 575/600 V according to UL  operating power [hp] for 3-phase motors	Yes Yes Yes Yes Yes Yes  Siemens type: 3VA53, max. 400 A or 3VA54, max. 600 A; Iq = 10 kA Siemens type: 3VA53, max. 400 A or 3VA54, max. 600 A; Iq max = 65 kA Siemens type: 3VA53, max. 400 A or 3VA54, max. 600 A; Iq = 10 kA Siemens type: 3VA53, max. 400 A or 3VA54, max. 600 A; Iq max = 65 kA Siemens type: 3VA53, max. 400 A or 3VA54, max. 600 A; Iq = 10 kA Siemens type: 3VA53, max. 400 A or 3VA54, max. 600 A; Iq = 10 kA Type: Class J / L, max. 700 A; Iq = 10 kA  Type: Class J / L, max. 700 A; Iq = 10 kA  Type: Class J / L, max. 700 A; Iq = 10 kA  Type: Class J / L, max. 700 A; Iq = 10 kA
<ul> <li>PROFINET standard</li> <li>EtherNet/IP</li> <li>Modbus RTU</li> <li>Modbus TCP</li> <li>PROFIBUS</li> </ul> UL/CSA ratings manufacturer's article number <ul> <li>of circuit breaker usable for Standard Faults</li> <li>at 460/480 V according to UL</li> <li>60/480 V according to UL</li> <li>at 460/480 V at inside-delta circuit according to UL</li> <li>60/480 V at inside-delta circuit according to UL</li> <li>at 575/600 V according to UL</li> <li>at 575/600 V at inside-delta circuit according to UL</li> <li>of the fuse</li> <li>usable for Standard Faults up to 575/600 V according to UL</li> <li>usable for High Faults up to 575/600 V according to UL</li> <li>usable for Standard Faults at inside-delta circuit up to 575/600 V according to UL</li> <li>usable for High Faults at inside-delta circuit up to 575/600 V according to UL</li> <li>usable for High Faults at inside-delta circuit up to 575/600 V according to UL</li> </ul> operating power [hp] for 3-phase motors <ul> <li>at 200/208 V at 50 °C rated value</li> </ul>	Yes Yes Yes Yes Yes  Siemens type: 3VA53, max. 400 A or 3VA54, max. 600 A; Iq = 10 kA Siemens type: 3VA53, max. 400 A or 3VA54, max. 600 A; Iq max = 65 kA Siemens type: 3VA53, max. 400 A or 3VA54, max. 600 A; Iq = 10 kA Siemens type: 3VA53, max. 400 A or 3VA54, max. 600 A; Iq max = 65 kA Siemens type: 3VA53, max. 400 A or 3VA54, max. 600 A; Iq = 10 kA Siemens type: 3VA53, max. 400 A or 3VA54, max. 600 A; Iq = 10 kA Siemens type: 3VA53, max. 400 A or 3VA54, max. 600 A; Iq = 10 kA Type: Class J / L, max. 700 A; Iq = 10 kA  Type: Class J / L, max. 700 A; Iq = 10 kA  Type: Class J / L, max. 700 A; Iq = 10 kA  Type: Class J / L, max. 700 A; Iq = 100 kA
PROFINET standard  EtherNet/IP  Modbus RTU  Modbus TCP  PROFIBUS  UL/CSA ratings  manufacturer's article number  of circuit breaker usable for Standard Faults  at 460/480 V according to UL  60/480 V according to UL  at 460/480 V at inside-delta circuit according to UL  60/480 V at inside-delta circuit according to UL  at 575/600 V according to UL  at 575/600 V according to UL  of the fuse  usable for Standard Faults up to 575/600 V according to UL  usable for High Faults up to 575/600 V according to UL  usable for Standard Faults at inside-delta circuit up to 575/600 V according to UL  usable for High Faults at inside-delta circuit up to 575/600 V according to UL  usable for High Faults at inside-delta circuit up to 575/600 V according to UL  operating power [hp] for 3-phase motors  at 200/208 V at 50 °C rated value  at 220/230 V at 50 °C rated value	Yes Yes Yes Yes Yes Yes Yes Siemens type: 3VA53, max. 400 A or 3VA54, max. 600 A; Iq = 10 kA Siemens type: 3VA53, max. 400 A or 3VA54, max. 600 A; Iq max = 65 kA Siemens type: 3VA53, max. 400 A or 3VA54, max. 600 A; Iq = 10 kA Siemens type: 3VA53, max. 400 A or 3VA54, max. 600 A; Iq max = 65 kA Siemens type: 3VA53, max. 400 A or 3VA54, max. 600 A; Iq = 10 kA Siemens type: 3VA53, max. 400 A or 3VA54, max. 600 A; Iq = 10 kA Type: Class J / L, max. 700 A; Iq = 10 kA Type: Class J / L, max. 700 A; Iq = 10 kA Type: Class J / L, max. 700 A; Iq = 10 kA Type: Class J / L, max. 700 A; Iq = 10 kA
<ul> <li>PROFINET standard</li> <li>EtherNet/IP</li> <li>Modbus RTU</li> <li>Modbus TCP</li> <li>PROFIBUS</li> </ul> UL/CSA ratings manufacturer's article number <ul> <li>of circuit breaker usable for Standard Faults</li> <li>at 460/480 V according to UL</li> <li>60/480 V according to UL</li> <li>at 460/480 V at inside-delta circuit according to UL</li> <li>60/480 V at inside-delta circuit according to UL</li> <li>at 575/600 V according to UL</li> <li>at 575/600 V at inside-delta circuit according to UL</li> <li>of the fuse</li> <li>usable for Standard Faults up to 575/600 V according to UL</li> <li>usable for High Faults up to 575/600 V according to UL</li> <li>usable for Standard Faults at inside-delta circuit up to 575/600 V according to UL</li> <li>usable for High Faults at inside-delta circuit up to 575/600 V according to UL</li> <li>usable for High Faults at inside-delta circuit up to 575/600 V according to UL</li> </ul> operating power [hp] for 3-phase motors <ul> <li>at 200/208 V at 50 °C rated value</li> </ul>	Yes Yes Yes Yes Yes  Siemens type: 3VA53, max. 400 A or 3VA54, max. 600 A; lq = 10 kA Siemens type: 3VA53, max. 400 A or 3VA54, max. 600 A; lq max = 65 kA Siemens type: 3VA53, max. 400 A or 3VA54, max. 600 A; lq = 10 kA Siemens type: 3VA53, max. 400 A or 3VA54, max. 600 A; lq max = 65 kA Siemens type: 3VA53, max. 400 A or 3VA54, max. 600 A; lq = 10 kA Siemens type: 3VA53, max. 400 A or 3VA54, max. 600 A; lq = 10 kA Siemens type: 3VA53, max. 400 A or 3VA54, max. 600 A; lq = 10 kA Type: Class J / L, max. 700 A; lq = 10 kA  Type: Class J / L, max. 700 A; lq = 10 kA  Type: Class J / L, max. 700 A; lq = 10 kA  Type: Class J / L, max. 700 A; lq = 100 kA

• at 220/230 V at inside-delta circuit at 50 °C rated value	125 hp
<ul> <li>at 460/480 V at inside-delta circuit at 50 °C rated value</li> </ul>	250 hp
contact rating of auxiliary contacts according to UL	R300-B300
Electrical Safety	
protection class IP on the front according to IEC 60529	IP00; IP20 with cover
touch protection on the front according to IEC 60529	finger-safe, for vertical contact from the front with cover
Approvals Certificates	

## **General Product Approval**







Confirmation





EMV

**Test Certificates** 

Marine / Shipping



<u>KC</u>

Type Test Certificates/Test Report







Marine / Shipping

**Environment** 



Confirmation

Siemens EcoTech



**Environmental Con**firmations

## Further information

Information on the packaging

https://support.industry.siemens.com/cs/ww/en/view/109813875

Information- and Downloadcenter (Catalogs, Brochures,...)

https://www.siemens.com/ic10

Industry Mall (Online ordering system)

https://mall.industry.siemens.com/mall/en/en/Catalog/product?mlfb=3RW5243-6AC04

Cax online generator

http://support.automation.siemens.com/WW/CAXorder/default.aspx?lang=en&mlfb=3RW5243-6AC04

Service&Support (Manuals, Certificates, Characteristics, FAQs,...)

https://support.industry.siemens.com/cs/ww/en/ps/3RW5243-6AC04

Image database (product images, 2D dimension drawings, 3D models, device circuit diagrams, EPLAN macros, ...)

 $\underline{\text{http://www.automation.siemens.com/bilddb/cax\_de.aspx?mlfb=3RW5243-6AC04\&lang=en}$ 

Characteristic: Tripping characteristics, I2t, Let-through current

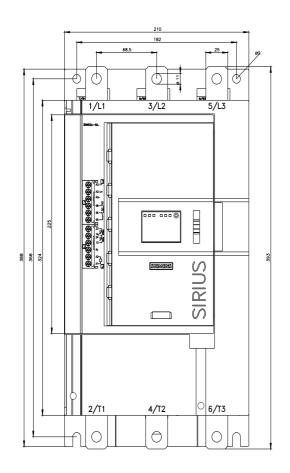
https://support.industry.siemens.com/cs/ww/en/ps/3RW5243-6AC04/char

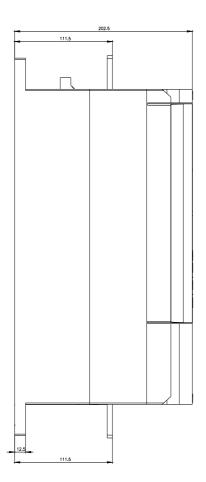
Characteristic: Installation altitude

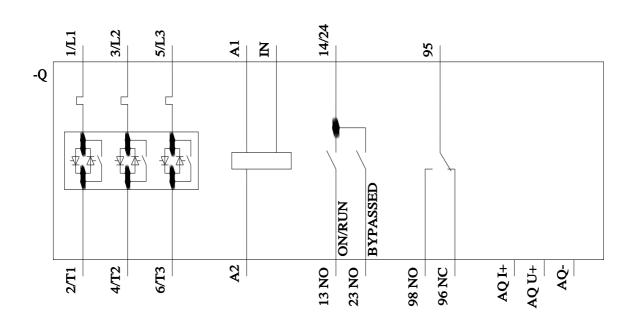
http://www.automation.siemens.com/bilddb/index.aspx?view=Search&mlfb=3RW5243-6AC04&objecttype=14&gridview=view1

Simulation Tool for Soft Starters (STS)

https://support.industry.siemens.com/cs/ww/en/view/101494917







last modified: 4/19/2024 🖸

