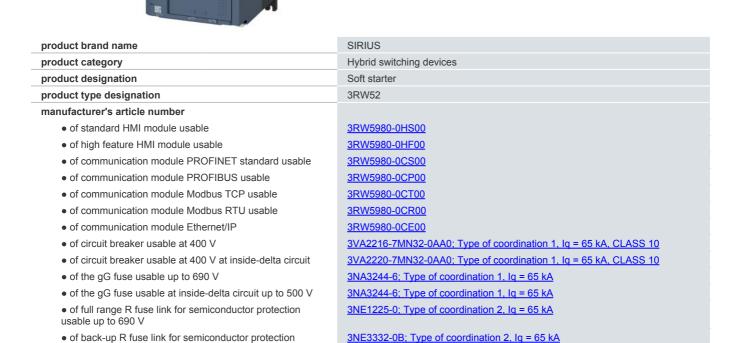
SIEMENS

Data sheet 3RW5234-6AC04



SIRIUS soft starter 200-480 V 113 A, 24 V AC/DC Screw terminals Analog output





General technical data	
starting voltage [%]	30 100 %
stopping voltage [%]	50 %; non-adjustable
start-up ramp time of soft starter	0 20 s
current limiting value [%] adjustable	130 700 %
certificate of suitability	
CE marking	Yes
UL approval	Yes
CSA approval	Yes
product component	
HMI-High Feature	No
 is supported HMI-Standard 	Yes
is supported HMI-High Feature	Yes
product feature integrated bypass contact system	Yes
number of controlled phases	3
buffering time in the event of power failure	
 for main current circuit 	100 ms
for control circuit	100 ms

usable up to 690 V

insulation voltage rated value	600 V
degree of pollution	3, acc. to IEC 60947-4-2
impulse voltage rated value	6 kV
blocking voltage of the thyristor maximum	1 400 V
service factor	1
surge voltage resistance rated value	6 kV
maximum permissible voltage for protective separation	
between main and auxiliary circuit	600 V
shock resistance	15 g / 11 ms, from 12 g / 11 ms with potential contact lifting
utilization category according to IEC 60947-4-2	AC 53a
reference code according to IEC 81346-2	Q
Substance Prohibitance (Date)	02/15/2018
SVHC substance name	Lead - 7439-92-1 Lead monoxide (lead oxide) - 1317-36-8 2-methyl-1-(4-methylthiophenyl)-2-morpholinopropan-1-one - 71868-10-5 Dibutylbis(pentane-2,4-dionato-O,O')tin - 22673-19-4
product function	
ramp-up (soft starting)	Yes
ramp-down (soft stop)	Yes
Soft Torque	Yes
adjustable current limitation	Yes
pump ramp down	Yes
• intrinsic device protection	Yes
 motor overload protection 	Yes; Electronic motor overload protection
 evaluation of thermistor motor protection 	No
• inside-delta circuit	Yes
• auto-RESET	Yes
manual RESET	Yes
• remote reset	Yes; By turning off the control supply voltage
 communication function 	Yes
 operating measured value display 	Yes; Only in conjunction with special accessories
• error logbook	Yes; Only in conjunction with special accessories
 via software parameterizable 	No
 via software configurable 	Yes
PROFlenergy	Yes; in connection with the PROFINET Standard communication module
• firmware update	Yes
removable terminal for control circuit	Yes
• torque control	No
analog output	Yes; 4 20 mA (default) / 0 10 V (parameterizable with High Feature HMI)
Power Electronics	
operational current	
• at 40 °C rated value	113 A
• at 50 °C rated value	101 A
at 60 °C rated value	89 A
operational current at inside-delta circuit	106 A
• at 40 °C rated value	196 A
at 50 °C rated valueat 60 °C rated value	175 A 154 A
operating voltage	1077
• rated value	200 480 V
at inside-delta circuit rated value	200 480 V
relative negative tolerance of the operating voltage	-15 %
relative positive tolerance of the operating voltage	10 %
relative negative tolerance of the operating voltage at inside-delta circuit	-15 %
relative positive tolerance of the operating voltage at inside-delta circuit	10 %
operating power for 3-phase motors	
• at 230 V at 40 °C rated value	30 kW
• at 230 V at inside-delta circuit at 40 °C rated value	55 kW
 at 400 V at 40 °C rated value 	55 kW
 at 400 V at inside-delta circuit at 40 °C rated value 	110 kW

0	50.11-
Operating frequency 1 rated value	50 Hz
Operating frequency 2 rated value	60 Hz
relative negative tolerance of the operating frequency	-10 %
relative positive tolerance of the operating frequency	10 %
adjustable motor current	
 at rotary coding switch on switch position 1 	53 A
 at rotary coding switch on switch position 2 	57 A
 at rotary coding switch on switch position 3 	61 A
 at rotary coding switch on switch position 4 	65 A
 at rotary coding switch on switch position 5 	69 A
 at rotary coding switch on switch position 6 	73 A
 at rotary coding switch on switch position 7 	77 A
 at rotary coding switch on switch position 8 	81 A
 at rotary coding switch on switch position 9 	85 A
 at rotary coding switch on switch position 10 	89 A
 at rotary coding switch on switch position 11 	93 A
 at rotary coding switch on switch position 12 	97 A
 at rotary coding switch on switch position 13 	101 A
 at rotary coding switch on switch position 14 	105 A
 at rotary coding switch on switch position 15 	109 A
 at rotary coding switch on switch position 16 	113 A
• minimum	53 A
adjustable motor current	
 for inside-delta circuit at rotary coding switch on switch position 1 	91.8 A
 for inside-delta circuit at rotary coding switch on switch position 2 	98.7 A
 for inside-delta circuit at rotary coding switch on switch position 3 	106 A
 for inside-delta circuit at rotary coding switch on switch position 4 	113 A
 for inside-delta circuit at rotary coding switch on switch position 5 	120 A
 for inside-delta circuit at rotary coding switch on switch position 6 	126 A
for inside-delta circuit at rotary coding switch on switch position 7 for inside delta circuit at rotary coding switch on switch and	133 A
 for inside-delta circuit at rotary coding switch on switch position 8 for inside-delta circuit at rotary coding switch on switch 	140 A 147 A
position 9 • for inside-delta circuit at rotary coding switch on switch	154 A
position 10 • for inside-delta circuit at rotary coding switch on switch	161 A
position 11 • for inside-delta circuit at rotary coding switch on switch	168 A
position 12 • for inside-delta circuit at rotary coding switch on switch	175 A
position 13 • for inside-delta circuit at rotary coding switch on switch	182 A
position 14 • for inside-delta circuit at rotary coding switch on switch	189 A
position 15 • for inside-delta circuit at rotary coding switch on switch position 16	196 A
at inside-delta circuit minimum	91.8 A
minimum load [%]	15 %; Relative to smallest settable le
power loss [W] for rated value of the current at AC	
• at 40 °C after startup	46 W
• at 50 °C after startup	42 W
at 60 °C after startup	39 W
power loss [W] at AC at current limitation 350 %	
• at 40 °C during startup	1 512 W
at 50 °C during startup at 50 °C during startup	1 291 W
- at oo o during startup	1 20 1 17

Control circuit/ Control	
type of voltage of the control supply voltage	AC/DC
control supply voltage at AC	
• at 50 Hz rated value	24 V
• at 60 Hz rated value	24 V
relative negative tolerance of the control supply voltage at AC at 50 Hz	-20 %
relative positive tolerance of the control supply voltage at AC at 50 Hz	20 %
relative negative tolerance of the control supply voltage at AC at 60 Hz	-20 %
relative positive tolerance of the control supply voltage at AC at 60 Hz	20 %
control supply voltage frequency	50 60 Hz
relative negative tolerance of the control supply voltage	-10 %
relative positive tolerance of the control supply voltage frequency	10 %
control supply voltage at DC	
• rated value	24 V
relative negative tolerance of the control supply voltage at DC	-20 %
relative positive tolerance of the control supply voltage at DC	20 %
control supply current in standby mode rated value	160 mA
holding current in bypass operation rated value	380 mA
inrush current by closing the bypass contacts maximum	7.6 A
inrush current by closing the bypass contacts maximum inrush current peak at application of control supply voltage	3.3 A
maximum	
duration of inrush current peak at application of control supply voltage	12.1 ms
design of the overvoltage protection	Varistor
design of short-circuit protection for control circuit	4 A gG fuse (Icu=1 kA), 6 A quick-acting fuse (Icu=1 kA), C1 miniature circuit breaker (Icu= 600 A), C6 miniature circuit breaker (Icu= 300 A); Is not part of scope of supply
Inputs/ Outputs	
Inputs/ Outputs number of digital inputs	1
· · · · · · · · · · · · · · · · · · ·	1 3
number of digital inputs	
number of digital inputs number of digital outputs • not parameterizable	3 2
number of digital inputs number of digital outputs • not parameterizable digital output version	3 2 2 normally-open contacts (NO) / 1 changeover contact (CO)
number of digital inputs number of digital outputs o not parameterizable digital output version number of analog outputs	3 2
number of digital inputs number of digital outputs • not parameterizable digital output version number of analog outputs switching capacity current of the relay outputs	3 2 2 normally-open contacts (NO) / 1 changeover contact (CO) 1
number of digital inputs number of digital outputs • not parameterizable digital output version number of analog outputs switching capacity current of the relay outputs • at AC-15 at 250 V rated value	3 2 2 normally-open contacts (NO) / 1 changeover contact (CO) 1 3 A
number of digital inputs number of digital outputs not parameterizable digital output version number of analog outputs switching capacity current of the relay outputs at AC-15 at 250 V rated value at DC-13 at 24 V rated value	3 2 2 normally-open contacts (NO) / 1 changeover contact (CO) 1
number of digital inputs number of digital outputs • not parameterizable digital output version number of analog outputs switching capacity current of the relay outputs • at AC-15 at 250 V rated value • at DC-13 at 24 V rated value Installation/ mounting/ dimensions	3 2 2 normally-open contacts (NO) / 1 changeover contact (CO) 1 3 A 1 A
number of digital inputs number of digital outputs • not parameterizable digital output version number of analog outputs switching capacity current of the relay outputs • at AC-15 at 250 V rated value • at DC-13 at 24 V rated value Installation/ mounting/ dimensions mounting position	3 2 2 normally-open contacts (NO) / 1 changeover contact (CO) 1 3 A 1 A with vertical mounting surface +/-90° rotatable, with vertical mounting surface +/- 22.5° tiltable to the front and back
number of digital inputs number of digital outputs • not parameterizable digital output version number of analog outputs switching capacity current of the relay outputs • at AC-15 at 250 V rated value • at DC-13 at 24 V rated value Installation/ mounting/ dimensions mounting position fastening method	3 2 2 normally-open contacts (NO) / 1 changeover contact (CO) 1 3 A 1 A with vertical mounting surface +/-90° rotatable, with vertical mounting surface +/- 22.5° tiltable to the front and back screw fixing
number of digital inputs number of digital outputs • not parameterizable digital output version number of analog outputs switching capacity current of the relay outputs • at AC-15 at 250 V rated value • at DC-13 at 24 V rated value Installation/ mounting/ dimensions mounting position fastening method height	3 2 2 normally-open contacts (NO) / 1 changeover contact (CO) 1 3 A 1 A with vertical mounting surface +/-90° rotatable, with vertical mounting surface +/- 22.5° tiltable to the front and back screw fixing 306 mm
number of digital inputs number of digital outputs • not parameterizable digital output version number of analog outputs switching capacity current of the relay outputs • at AC-15 at 250 V rated value • at DC-13 at 24 V rated value Installation/ mounting/ dimensions mounting position fastening method height width	3 2 2 normally-open contacts (NO) / 1 changeover contact (CO) 1 3 A 1 A with vertical mounting surface +/-90° rotatable, with vertical mounting surface +/- 22.5° tiltable to the front and back screw fixing 306 mm 185 mm
number of digital inputs number of digital outputs • not parameterizable digital output version number of analog outputs switching capacity current of the relay outputs • at AC-15 at 250 V rated value • at DC-13 at 24 V rated value Installation/ mounting/ dimensions mounting position fastening method height	3 2 2 normally-open contacts (NO) / 1 changeover contact (CO) 1 3 A 1 A with vertical mounting surface +/-90° rotatable, with vertical mounting surface +/- 22.5° tiltable to the front and back screw fixing 306 mm
number of digital inputs number of digital outputs • not parameterizable digital output version number of analog outputs switching capacity current of the relay outputs • at AC-15 at 250 V rated value • at DC-13 at 24 V rated value Installation/ mounting/ dimensions mounting position fastening method height width depth required spacing with side-by-side mounting	3 2 2 normally-open contacts (NO) / 1 changeover contact (CO) 1 3 A 1 A with vertical mounting surface +/-90° rotatable, with vertical mounting surface +/- 22.5° tiltable to the front and back screw fixing 306 mm 185 mm 203 mm
number of digital inputs number of digital outputs not parameterizable digital output version number of analog outputs switching capacity current of the relay outputs at AC-15 at 250 V rated value at DC-13 at 24 V rated value Installation/ mounting/ dimensions mounting position fastening method height width depth	3 2 2 normally-open contacts (NO) / 1 changeover contact (CO) 1 3 A 1 A with vertical mounting surface +/-90° rotatable, with vertical mounting surface +/- 22.5° tiltable to the front and back screw fixing 306 mm 185 mm
number of digital inputs number of digital outputs • not parameterizable digital output version number of analog outputs switching capacity current of the relay outputs • at AC-15 at 250 V rated value • at DC-13 at 24 V rated value Installation/ mounting/ dimensions mounting position fastening method height width depth required spacing with side-by-side mounting	3 2 2 normally-open contacts (NO) / 1 changeover contact (CO) 1 3 A 1 A with vertical mounting surface +/-90° rotatable, with vertical mounting surface +/- 22.5° tiltable to the front and back screw fixing 306 mm 185 mm 203 mm
number of digital inputs number of digital outputs • not parameterizable digital output version number of analog outputs switching capacity current of the relay outputs • at AC-15 at 250 V rated value • at DC-13 at 24 V rated value Installation/ mounting/ dimensions mounting position fastening method height width depth required spacing with side-by-side mounting • forwards	3 2 2 normally-open contacts (NO) / 1 changeover contact (CO) 1 3 A 1 A with vertical mounting surface +/-90° rotatable, with vertical mounting surface +/- 22.5° tiltable to the front and back screw fixing 306 mm 185 mm 203 mm
number of digital inputs number of digital outputs • not parameterizable digital output version number of analog outputs switching capacity current of the relay outputs • at AC-15 at 250 V rated value • at DC-13 at 24 V rated value Installation/ mounting/ dimensions mounting position fastening method height width depth required spacing with side-by-side mounting • forwards • backwards	3 2 2 normally-open contacts (NO) / 1 changeover contact (CO) 1 3 A 1 A with vertical mounting surface +/-90° rotatable, with vertical mounting surface +/- 22.5° tiltable to the front and back screw fixing 306 mm 185 mm 203 mm 10 mm 0 mm
number of digital inputs number of digital outputs • not parameterizable digital output version number of analog outputs switching capacity current of the relay outputs • at AC-15 at 250 V rated value • at DC-13 at 24 V rated value Installation/ mounting/ dimensions mounting position fastening method height width depth required spacing with side-by-side mounting • forwards • backwards • upwards	2 normally-open contacts (NO) / 1 changeover contact (CO) 1 3 A 1 A with vertical mounting surface +/-90° rotatable, with vertical mounting surface +/- 22.5° tiltable to the front and back screw fixing 306 mm 185 mm 203 mm 10 mm 0 mm 100 mm
number of digital inputs number of digital outputs • not parameterizable digital output version number of analog outputs switching capacity current of the relay outputs • at AC-15 at 250 V rated value • at DC-13 at 24 V rated value Installation/ mounting/ dimensions mounting position fastening method height width depth required spacing with side-by-side mounting • forwards • backwards • upwards • downwards	2 2 normally-open contacts (NO) / 1 changeover contact (CO) 1 3 A 1 A with vertical mounting surface +/-90° rotatable, with vertical mounting surface +/- 22.5° tiltable to the front and back screw fixing 306 mm 185 mm 203 mm 10 mm 0 mm 100 mm 75 mm
number of digital inputs number of digital outputs • not parameterizable digital output version number of analog outputs switching capacity current of the relay outputs • at AC-15 at 250 V rated value • at DC-13 at 24 V rated value Installation/ mounting/ dimensions mounting position fastening method height width depth required spacing with side-by-side mounting • forwards • backwards • upwards • downwards • at the side	2 normally-open contacts (NO) / 1 changeover contact (CO) 1 3 A 1 A with vertical mounting surface +/-90° rotatable, with vertical mounting surface +/- 22.5° tiltable to the front and back screw fixing 306 mm 185 mm 203 mm 10 mm 0 mm 100 mm 75 mm 5 mm
number of digital inputs number of digital outputs • not parameterizable digital output version number of analog outputs switching capacity current of the relay outputs • at AC-15 at 250 V rated value • at DC-13 at 24 V rated value Installation/ mounting/ dimensions mounting position fastening method height width depth required spacing with side-by-side mounting • forwards • backwards • upwards • downwards • at the side weight without packaging	2 normally-open contacts (NO) / 1 changeover contact (CO) 1 3 A 1 A with vertical mounting surface +/-90° rotatable, with vertical mounting surface +/- 22.5° tiltable to the front and back screw fixing 306 mm 185 mm 203 mm 10 mm 0 mm 100 mm 75 mm 5 mm
number of digital inputs number of digital outputs • not parameterizable digital output version number of analog outputs switching capacity current of the relay outputs • at AC-15 at 250 V rated value • at DC-13 at 24 V rated value Installation/ mounting/ dimensions mounting position fastening method height width depth required spacing with side-by-side mounting • forwards • backwards • upwards • downwards • at the side weight without packaging Connections/ Terminals type of electrical connection	2 2 normally-open contacts (NO) / 1 changeover contact (CO) 1 3 A 1 A with vertical mounting surface +/-90° rotatable, with vertical mounting surface +/- 22.5° tiltable to the front and back screw fixing 306 mm 185 mm 203 mm 10 mm 0 mm 100 mm 75 mm 5 mm 6.6 kg
number of digital inputs number of digital outputs • not parameterizable digital output version number of analog outputs switching capacity current of the relay outputs • at AC-15 at 250 V rated value • at DC-13 at 24 V rated value Installation/ mounting/ dimensions mounting position fastening method height width depth required spacing with side-by-side mounting • forwards • backwards • upwards • downwards • at the side weight without packaging Connections/ Terminals type of electrical connection • for main current circuit	2 2 normally-open contacts (NO) / 1 changeover contact (CO) 1 3 A 1 A with vertical mounting surface +/-90° rotatable, with vertical mounting surface +/- 22.5° tiltable to the front and back screw fixing 306 mm 185 mm 203 mm 10 mm 0 mm 100 mm 75 mm 5 mm 6.6 kg
number of digital inputs number of digital outputs • not parameterizable digital output version number of analog outputs switching capacity current of the relay outputs • at AC-15 at 250 V rated value • at DC-13 at 24 V rated value Installation/ mounting/ dimensions mounting position fastening method height width depth required spacing with side-by-side mounting • forwards • backwards • upwards • downwards • at the side weight without packaging Connections/ Terminals type of electrical connection • for main current circuit • for control circuit	2 2 normally-open contacts (NO) / 1 changeover contact (CO) 1 3 A 1 A with vertical mounting surface +/-90° rotatable, with vertical mounting surface +/- 22.5° tiltable to the front and back screw fixing 306 mm 185 mm 203 mm 10 mm 0 mm 100 mm 75 mm 5 mm 6.6 kg
number of digital inputs number of digital outputs • not parameterizable digital output version number of analog outputs switching capacity current of the relay outputs • at AC-15 at 250 V rated value • at DC-13 at 24 V rated value Installation/ mounting/ dimensions mounting position fastening method height width depth required spacing with side-by-side mounting • forwards • backwards • upwards • downwards • at the side weight without packaging Connections/ Terminals type of electrical connection • for main current circuit	2 2 normally-open contacts (NO) / 1 changeover contact (CO) 1 3 A 1 A with vertical mounting surface +/-90° rotatable, with vertical mounting surface +/- 22.5° tiltable to the front and back screw fixing 306 mm 185 mm 203 mm 10 mm 0 mm 100 mm 75 mm 5 mm 6.6 kg

 for DIN cable lug for main contacts stranded 	2x (16 95 mm²)
• for DIN cable lug for main contacts finely stranded	2x (25 120 mm²)
type of connectable conductor cross-sections	
 for control circuit solid 	1x (0.5 4.0 mm²), 2x (0.5 2.5 mm²)
 for control circuit finely stranded with core end processing 	1x (0.5 2.5 mm²), 2x (0.5 1.5 mm²)
for AWG cables for control circuit solid	1x (20 12), 2x (20 14)
wire length	(===), = (==)
between soft starter and motor maximum	800 m
	100 m
at the digital inputs at AC maximum at the digital inputs at BC maximum	
at the digital inputs at DC maximum	1 000 m
tightening torque	40 44 N
for main contacts with screw-type terminals	10 14 N·m
 for auxiliary and control contacts with screw-type terminals 	0.8 1.2 N·m
tightening torque [lbf·in]	
for main contacts with screw-type terminals	89 124 lbf·in
· ·	
 for auxiliary and control contacts with screw-type terminals 	7 10.3 lbf·in
Ambient conditions	
installation altitude at height above sea level maximum	5 000 m; Derating as of 1000 m, see catalog
·	5 555 III, Defaulting as of 1555 III, See Catalog
ambient temperature	25 ±60 °C: Places observe densiting at temporatives of 40 °C as above
during operation	-25 +60 °C; Please observe derating at temperatures of 40 °C or above
during storage and transport	-40 +80 °C
environmental category	
 during operation according to IEC 60721 	3K6 (no ice formation, only occasional condensation), 3C3 (no salt mist), 3S2 (sand must not get into the devices), 3M6
a during storage according to IEC 60721	1K6 (only occasional condensation), 1C2 (no salt mist), 1S2 (sand must not get
 during storage according to IEC 60721 	inside the devices), 1M4
 during transport according to IEC 60721 	2K2, 2C1, 2S1, 2M2 (max. fall height 0.3 m)
Environmental footprint	1. 1. 1. 1. 1. 1. 1. 1. 1. 1. 1. 1. 1. 1
Siemens Eco Profile (SEP)	Siemens EcoTech
EMC emitted interference	acc. to IEC 60947-4-2: Class A
ENC entitled interference	acc. to IEC 00947-4-2. Class A
Communication/ Protocol	
Communication/ Protocol communication module is supported	
Communication/ Protocol communication module is supported • PROFINET standard	Yes
Communication/ Protocol communication module is supported	
Communication/ Protocol communication module is supported • PROFINET standard	Yes
Communication/ Protocol communication module is supported • PROFINET standard • EtherNet/IP	Yes Yes
Communication/ Protocol communication module is supported • PROFINET standard • EtherNet/IP • Modbus RTU	Yes Yes Yes
Communication/ Protocol communication module is supported • PROFINET standard • EtherNet/IP • Modbus RTU • Modbus TCP	Yes Yes Yes
Communication/ Protocol communication module is supported • PROFINET standard • EtherNet/IP • Modbus RTU • Modbus TCP • PROFIBUS	Yes Yes Yes
Communication/ Protocol communication module is supported • PROFINET standard • EtherNet/IP • Modbus RTU • Modbus TCP • PROFIBUS UL/CSA ratings	Yes Yes Yes
Communication/ Protocol communication module is supported • PROFINET standard • EtherNet/IP • Modbus RTU • Modbus TCP • PROFIBUS UL/CSA ratings manufacturer's article number	Yes Yes Yes
Communication/ Protocol communication module is supported • PROFINET standard • EtherNet/IP • Modbus RTU • Modbus TCP • PROFIBUS UL/CSA ratings manufacturer's article number • of circuit breaker usable for Standard Faults	Yes Yes Yes Yes Yes Yes
Communication/ Protocol communication module is supported • PROFINET standard • EtherNet/IP • Modbus RTU • Modbus TCP • PROFIBUS UL/CSA ratings manufacturer's article number • of circuit breaker usable for Standard Faults — at 460/480 V according to UL — 60/480 V according to UL	Yes Yes Yes Yes Yes Yes Siemens type: 3VA52, max. 250 A; Iq = 10 kA Siemens type: 3VA52, max. 250 A; Iq max = 65 kA
Communication/ Protocol communication module is supported • PROFINET standard • EtherNet/IP • Modbus RTU • Modbus TCP • PROFIBUS UL/CSA ratings manufacturer's article number • of circuit breaker usable for Standard Faults — at 460/480 V according to UL — 60/480 V at inside-delta circuit according to UL	Yes Yes Yes Yes Yes Yes Siemens type: 3VA52, max. 250 A; Iq = 10 kA Siemens type: 3VA52, max. 250 A; Iq max = 65 kA Siemens type: 3VA52, max. 250 A; Iq = 10 kA
communication/ Protocol communication module is supported • PROFINET standard • EtherNet/IP • Modbus RTU • Modbus TCP • PROFIBUS UL/CSA ratings manufacturer's article number • of circuit breaker usable for Standard Faults — at 460/480 V according to UL — 60/480 V at inside-delta circuit according to UL — 60/480 V at inside-delta circuit according to UL	Yes Yes Yes Yes Yes Yes Siemens type: 3VA52, max. 250 A; Iq = 10 kA Siemens type: 3VA52, max. 250 A; Iq max = 65 kA Siemens type: 3VA52, max. 250 A; Iq = 10 kA Siemens type: 3VA52, max. 250 A; Iq max = 65 kA
communication/ Protocol communication module is supported PROFINET standard EtherNet/IP Modbus RTU Modbus TCP PROFIBUS UL/CSA ratings manufacturer's article number of circuit breaker usable for Standard Faults at 460/480 V according to UL 60/480 V at inside-delta circuit according to UL 60/480 V at inside-delta circuit according to UL at 575/600 V according to UL	Yes Yes Yes Yes Yes Yes Siemens type: 3VA52, max. 250 A; Iq = 10 kA Siemens type: 3VA52, max. 250 A; Iq max = 65 kA Siemens type: 3VA52, max. 250 A; Iq max = 65 kA Siemens type: 3VA52, max. 250 A; Iq max = 65 kA Siemens type: 3VA52, max. 250 A; Iq max = 65 kA Siemens type: 3VA52, max. 250 A; Iq = 10 kA
communication/ Protocol communication module is supported PROFINET standard EtherNet/IP Modbus RTU Modbus TCP PROFIBUS UL/CSA ratings manufacturer's article number of circuit breaker usable for Standard Faults at 460/480 V according to UL 60/480 V according to UL at 460/480 V at inside-delta circuit according to UL 60/480 V at inside-delta circuit according to UL at 575/600 V according to UL at 575/600 V at inside-delta circuit according to UL	Yes Yes Yes Yes Yes Yes Siemens type: 3VA52, max. 250 A; Iq = 10 kA Siemens type: 3VA52, max. 250 A; Iq max = 65 kA Siemens type: 3VA52, max. 250 A; Iq = 10 kA Siemens type: 3VA52, max. 250 A; Iq max = 65 kA
communication/ Protocol communication module is supported PROFINET standard EtherNet/IP Modbus RTU Modbus TCP PROFIBUS UL/CSA ratings manufacturer's article number of circuit breaker usable for Standard Faults at 460/480 V according to UL 60/480 V according to UL at 460/480 V at inside-delta circuit according to UL 60/480 V at inside-delta circuit according to UL at 575/600 V according to UL at 575/600 V at inside-delta circuit according to UL at 575/600 V at inside-delta circuit according to UL at 575/600 V at inside-delta circuit according to UL at 575/600 V at inside-delta circuit according to UL at 575/600 V at inside-delta circuit according to UL of the fuse usable for Standard Faults up to 575/600 V	Yes Yes Yes Yes Yes Yes Siemens type: 3VA52, max. 250 A; Iq = 10 kA Siemens type: 3VA52, max. 250 A; Iq max = 65 kA Siemens type: 3VA52, max. 250 A; Iq max = 65 kA Siemens type: 3VA52, max. 250 A; Iq max = 65 kA Siemens type: 3VA52, max. 250 A; Iq max = 65 kA Siemens type: 3VA52, max. 250 A; Iq = 10 kA
communication/ Protocol communication module is supported • PROFINET standard • EtherNet/IP • Modbus RTU • Modbus TCP • PROFIBUS UL/CSA ratings manufacturer's article number • of circuit breaker usable for Standard Faults — at 460/480 V according to UL — 60/480 V according to UL — at 460/480 V at inside-delta circuit according to UL — 60/480 V at inside-delta circuit according to UL — at 575/600 V according to UL — at 575/600 V at inside-delta circuit according to UL • of the fuse — usable for Standard Faults up to 575/600 V according to UL	Yes Yes Yes Yes Yes Yes Siemens type: 3VA52, max. 250 A; Iq = 10 kA Siemens type: 3VA52, max. 250 A; Iq max = 65 kA Siemens type: 3VA52, max. 250 A; Iq max = 65 kA Siemens type: 3VA52, max. 250 A; Iq max = 65 kA Siemens type: 3VA52, max. 250 A; Iq max = 65 kA Siemens type: 3VA52, max. 250 A; Iq = 10 kA Siemens type: 3VA52, max. 250 A; Iq = 10 kA Type: Class RK5 / K5, max. 350 A; Iq = 10 kA
communication/ Protocol communication module is supported PROFINET standard EtherNet/IP Modbus RTU Modbus TCP PROFIBUS UL/CSA ratings manufacturer's article number of circuit breaker usable for Standard Faults at 460/480 V according to UL 60/480 V according to UL at 460/480 V at inside-delta circuit according to UL 60/480 V at inside-delta circuit according to UL at 575/600 V according to UL at 575/600 V at inside-delta circuit according to UL at 575/600 V at inside-delta circuit according to UL at 575/600 V at inside-delta circuit according to UL at 575/600 V at inside-delta circuit according to UL at 575/600 V at inside-delta circuit according to UL of the fuse usable for Standard Faults up to 575/600 V	Yes Yes Yes Yes Yes Yes Siemens type: 3VA52, max. 250 A; Iq = 10 kA Siemens type: 3VA52, max. 250 A; Iq max = 65 kA Siemens type: 3VA52, max. 250 A; Iq = 10 kA Siemens type: 3VA52, max. 250 A; Iq max = 65 kA Siemens type: 3VA52, max. 250 A; Iq max = 65 kA Siemens type: 3VA52, max. 250 A; Iq = 10 kA Siemens type: 3VA52, max. 250 A; Iq = 10 kA Type: Class RK5 / K5, max. 350 A; Iq = 10 kA Type: Class J / L, max. 350 A; Iq = 100 kA
communication/ Protocol communication module is supported PROFINET standard EtherNet/IP Modbus RTU Modbus RTU Modbus TCP PROFIBUS UL/CSA ratings manufacturer's article number of circuit breaker usable for Standard Faults at 460/480 V according to UL 60/480 V according to UL at 460/480 V at inside-delta circuit according to UL 60/480 V at inside-delta circuit according to UL at 575/600 V according to UL at 575/600 V at inside-delta circuit according to UL at 575/600 V at inside-delta circuit according to UL at 575/600 V at inside-delta circuit according to UL at 575/600 V at inside-delta circuit according to UL at 575/600 V at inside-delta circuit according to UL of the fuse usable for Standard Faults up to 575/600 V according to UL usable for High Faults up to 575/600 V according to	Yes Yes Yes Yes Yes Yes Siemens type: 3VA52, max. 250 A; Iq = 10 kA Siemens type: 3VA52, max. 250 A; Iq max = 65 kA Siemens type: 3VA52, max. 250 A; Iq max = 65 kA Siemens type: 3VA52, max. 250 A; Iq max = 65 kA Siemens type: 3VA52, max. 250 A; Iq max = 65 kA Siemens type: 3VA52, max. 250 A; Iq = 10 kA Siemens type: 3VA52, max. 250 A; Iq = 10 kA Type: Class RK5 / K5, max. 350 A; Iq = 10 kA
communication/ Protocol communication module is supported PROFINET standard EtherNet/IP Modbus RTU Modbus TCP PROFIBUS UL/CSA ratings manufacturer's article number of circuit breaker usable for Standard Faults at 460/480 V according to UL 60/480 V according to UL at 460/480 V at inside-delta circuit according to UL 60/480 V at inside-delta circuit according to UL at 575/600 V according to UL at 575/600 V at inside-delta circuit according to UL at 575/600 V at inside-delta circuit according to UL at 575/600 V at inside-delta circuit according to UL usable for Standard Faults up to 575/600 V according to UL usable for High Faults up to 575/600 V according to UL usable for Standard Faults at inside-delta circuit up	Yes Yes Yes Yes Yes Yes Siemens type: 3VA52, max. 250 A; Iq = 10 kA Siemens type: 3VA52, max. 250 A; Iq max = 65 kA Siemens type: 3VA52, max. 250 A; Iq = 10 kA Siemens type: 3VA52, max. 250 A; Iq max = 65 kA Siemens type: 3VA52, max. 250 A; Iq max = 65 kA Siemens type: 3VA52, max. 250 A; Iq = 10 kA Siemens type: 3VA52, max. 250 A; Iq = 10 kA Type: Class RK5 / K5, max. 350 A; Iq = 10 kA Type: Class J / L, max. 350 A; Iq = 100 kA
communication/ Protocol communication module is supported PROFINET standard EtherNet/IP Modbus RTU Modbus TCP PROFIBUS UL/CSA ratings manufacturer's article number of circuit breaker usable for Standard Faults at 460/480 V according to UL 60/480 V according to UL at 460/480 V at inside-delta circuit according to UL 60/480 V at inside-delta circuit according to UL at 575/600 V according to UL at 575/600 V at inside-delta circuit according to UL at 575/600 V at inside-delta circuit according to UL usable for Standard Faults up to 575/600 V according to UL usable for High Faults up to 575/600 V according to UL usable for Standard Faults at inside-delta circuit up to 575/600 V according to UL usable for High Faults at inside-delta circuit up to 575/600 V according to UL usable for High Faults at inside-delta circuit up to	Yes Yes Yes Yes Yes Yes Yes Siemens type: 3VA52, max. 250 A; Iq = 10 kA Siemens type: 3VA52, max. 250 A; Iq max = 65 kA Siemens type: 3VA52, max. 250 A; Iq max = 65 kA Siemens type: 3VA52, max. 250 A; Iq = 10 kA Siemens type: 3VA52, max. 250 A; Iq = 10 kA Siemens type: 3VA52, max. 250 A; Iq = 10 kA Siemens type: 3VA52, max. 250 A; Iq = 10 kA Type: Class RK5 / K5, max. 350 A; Iq = 10 kA Type: Class RK5 / K5, max. 350 A; Iq = 10 kA
communication module is supported PROFINET standard EtherNet/IP Modbus RTU Modbus TCP PROFIBUS UL/CSA ratings manufacturer's article number of circuit breaker usable for Standard Faults at 460/480 V according to UL 60/480 V according to UL at 460/480 V at inside-delta circuit according to UL 60/480 V at inside-delta circuit according to UL at 575/600 V according to UL at 575/600 V at inside-delta circuit according to UL at 575/600 V at inside-delta circuit according to UL at 575/600 V at inside-delta circuit according to UL at 575/600 V according to UL usable for Standard Faults up to 575/600 V according to UL usable for High Faults up to 575/600 V according to UL usable for Standard Faults at inside-delta circuit up to 575/600 V according to UL usable for High Faults at inside-delta circuit up to 575/600 V according to UL	Yes Yes Yes Yes Yes Yes Siemens type: 3VA52, max. 250 A; lq = 10 kA Siemens type: 3VA52, max. 250 A; lq max = 65 kA Siemens type: 3VA52, max. 250 A; lq max = 65 kA Siemens type: 3VA52, max. 250 A; lq max = 65 kA Siemens type: 3VA52, max. 250 A; lq = 10 kA Siemens type: 3VA52, max. 250 A; lq = 10 kA Siemens type: 3VA52, max. 250 A; lq = 10 kA Type: Class RK5 / K5, max. 350 A; lq = 10 kA Type: Class RK5 / K5, max. 350 A; lq = 10 kA
communication module is supported PROFINET standard EtherNet/IP Modbus RTU Modbus TCP PROFIBUS UL/CSA ratings manufacturer's article number of circuit breaker usable for Standard Faults at 460/480 V according to UL 60/480 V according to UL at 460/480 V at inside-delta circuit according to UL 60/480 V at inside-delta circuit according to UL at 575/600 V according to UL at 575/600 V at inside-delta circuit according to UL at 575/600 V at inside-delta circuit according to UL at 575/600 V according to UL usable for Standard Faults up to 575/600 V according to UL usable for High Faults up to 575/600 V according to UL usable for Standard Faults at inside-delta circuit up to 575/600 V according to UL usable for High Faults at inside-delta circuit up to 575/600 V according to UL usable for High Faults at inside-delta circuit up to 575/600 V according to UL operating power [hp] for 3-phase motors	Yes Yes Yes Yes Yes Yes Yes Yes Yes Siemens type: 3VA52, max. 250 A; lq = 10 kA Siemens type: 3VA52, max. 250 A; lq max = 65 kA Siemens type: 3VA52, max. 250 A; lq = 10 kA Siemens type: 3VA52, max. 250 A; lq max = 65 kA Siemens type: 3VA52, max. 250 A; lq = 10 kA Siemens type: 3VA52, max. 250 A; lq = 10 kA Siemens type: 3VA52, max. 250 A; lq = 10 kA Type: Class RK5 / K5, max. 350 A; lq = 10 kA Type: Class RK5 / K5, max. 350 A; lq = 100 kA Type: Class RK5 / K5, max. 350 A; lq = 100 kA Type: Class RK5 / K5, max. 350 A; lq = 100 kA
communication module is supported PROFINET standard EtherNet/IP Modbus RTU Modbus TCP PROFIBUS UL/CSA ratings manufacturer's article number of circuit breaker usable for Standard Faults at 460/480 V according to UL 60/480 V according to UL at 460/480 V at inside-delta circuit according to UL 60/480 V at inside-delta circuit according to UL at 575/600 V according to UL at 575/600 V at inside-delta circuit according to UL usable for Standard Faults up to 575/600 V according to UL usable for High Faults up to 575/600 V according to UL usable for High Faults at inside-delta circuit up to 575/600 V according to UL usable for High Faults at inside-delta circuit up to 575/600 V according to UL usable for High Faults at inside-delta circuit up to 575/600 V according to UL operating power [hp] for 3-phase motors at 200/208 V at 50 °C rated value	Yes
communication/ Protocol communication module is supported • PROFINET standard • EtherNet/IP • Modbus RTU • Modbus TCP • PROFIBUS UL/CSA ratings manufacturer's article number • of circuit breaker usable for Standard Faults — at 460/480 V according to UL — 60/480 V according to UL — at 460/480 V at inside-delta circuit according to UL — 60/480 V at inside-delta circuit according to UL — at 575/600 V according to UL — at 575/600 V at inside-delta circuit according to UL • of the fuse — usable for Standard Faults up to 575/600 V according to UL — usable for High Faults up to 575/600 V according to UL — usable for High Faults at inside-delta circuit up to 575/600 V according to UL — usable for High Faults at inside-delta circuit up to 575/600 V according to UL — usable for High Faults at inside-delta circuit up to 575/600 V according to UL — usable for High Faults at inside-delta circuit up to 575/600 V according to UL — usable for High Faults at inside-delta circuit up to 575/600 V according to UL Operating power [hp] for 3-phase motors • at 200/208 V at 50 °C rated value • at 220/230 V at 50 °C rated value	Yes
communication / Protocol communication module is supported PROFINET standard EtherNet/IP Modbus RTU Modbus TCP PROFIBUS UL/CSA ratings manufacturer's article number of circuit breaker usable for Standard Faults — at 460/480 V according to UL — 60/480 V according to UL — 60/480 V at inside-delta circuit according to UL — at 575/600 V according to UL — at 575/600 V at inside-delta circuit according to UL of the fuse — usable for Standard Faults up to 575/600 V according to UL — usable for High Faults up to 575/600 V according to UL — usable for Standard Faults at inside-delta circuit up to 575/600 V according to UL — usable for High Faults at inside-delta circuit up to 575/600 V according to UL — usable for High Faults at inside-delta circuit up to 575/600 V according to UL — usable for High Faults at inside-delta circuit up to 575/600 V according to UL — usable for Thigh Faults at inside-delta circuit up to 575/600 V according to UL — usable for Thigh Faults at inside-delta circuit up to 575/600 V according to UL — usable for Thigh Faults at inside-delta circuit up to 575/600 V according to UL — usable for Thigh Faults at inside-delta circuit up to 575/600 V according to UL operating power [hp] for 3-phase motors at 200/208 V at 50 °C rated value at 460/480 V at 50 °C rated value	Yes Yes Yes Yes Yes Yes Yes Yes Siemens type: 3VA52, max. 250 A; Iq = 10 kA Siemens type: 3VA52, max. 250 A; Iq max = 65 kA Siemens type: 3VA52, max. 250 A; Iq max = 65 kA Siemens type: 3VA52, max. 250 A; Iq max = 65 kA Siemens type: 3VA52, max. 250 A; Iq = 10 kA Siemens type: 3VA52, max. 250 A; Iq = 10 kA Siemens type: 3VA52, max. 250 A; Iq = 10 kA Type: Class RK5 / K5, max. 350 A; Iq = 10 kA Type: Class J / L, max. 350 A; Iq = 10 kA Type: Class J / L, max. 350 A; Iq = 10 kA Type: Class J / L, max. 350 A; Iq = 100 kA 30 hp 30 hp 75 hp

• at 460/480 V at inside-delta circuit at 50 °C rated value 125 hp R300-B300 contact rating of auxiliary contacts according to UL **Electrical Safety** protection class IP on the front according to IEC 60529 IP00; IP20 with cover touch protection on the front according to IEC 60529 finger-safe, for vertical contact from the front with cover **Approvals Certificates**

General Product Approval







Confirmation





EMV

Test Certificates

Marine / Shipping



<u>KC</u>

Type Test Certificates/Test Report







Marine / Shipping

other

Environment



Confirmation





Environmental Confirmations

Further information

Information on the packaging

https://support.industry.siemens.com/cs/ww/en/view/109813875

Information- and Downloadcenter (Catalogs, Brochures,...)

https://www.siemens.com/ic10

Industry Mall (Online ordering system)

https://mall.industry.siemens.com/mall/en/en/Catalog/product?mlfb=3RW5234-6AC04

Cax online generator

http://support.automation.siemens.com/WW/CAXorder/default.aspx?lang=en&mlfb=3RW5234-6AC04

Service&Support (Manuals, Certificates, Characteristics, FAQs,...)

https://support.industry.siemens.com/cs/ww/en/ps/3RW5234-6AC04

Image database (product images, 2D dimension drawings, 3D models, device circuit diagrams, EPLAN macros, ...)

http://www.automation.siemens.com/bilddb/cax_de.aspx?mlfb=3RW5

Characteristic: Tripping characteristics, I2t, Let-through current

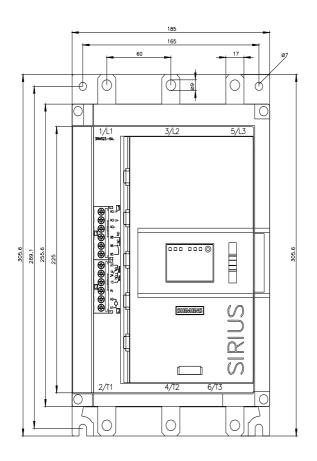
https://support.industry.siemens.com/cs/ww/en/ps/3RW5234-6AC04/char

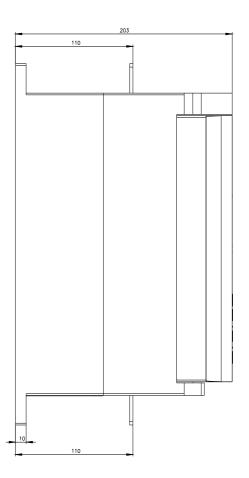
Characteristic: Installation altitude

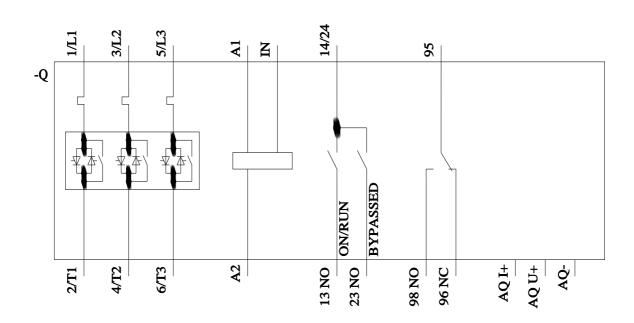
http://www.automation.siemens.com/bilddb/index.aspx?view=Search&mlfb=3RW5234-6AC04&objecttype=14&gridview=view1

Simulation Tool for Soft Starters (STS)

https://support.industry.siemens.com/cs/ww/en/view/101494917







last modified: 4/19/2024 🖸

