## **SIEMENS**

Data sheet 3RW3028-1BB14



SIRIUS soft starter S0 38 A, 18.5 kW/400 V, 40  $^{\circ}\text{C}$  200-480 V AC, 110-230 V AC/DC Screw terminals

General technical data		
product brand name		SIRIUS
product designation		Soft starter
product feature		
integrated bypass contact system		Yes
• thyristors		Yes
product function		
<ul> <li>intrinsic device protection</li> </ul>		No
<ul> <li>motor overload protection</li> </ul>		No
<ul> <li>evaluation of thermistor motor protection</li> </ul>		No
<ul> <li>external reset</li> </ul>		No
adjustable current limitation		No
• inside-delta circuit		No
product component motor brake output		No
insulation voltage rated value	V	600
degree of pollution		3, acc. to IEC 60947-4-2
blocking voltage of the thyristor maximum	V	1 600
reference code according to EN 61346-2		Q
reference code according to DIN 40719 extended according to IEC 204-2 according to IEC 750		G
Power Electronics		
operational current		
<ul> <li>at 40 °C rated value</li> </ul>	Α	38
<ul> <li>at 50 °C rated value</li> </ul>	Α	34
at 60 °C rated value	Α	31
yielded mechanical performance for 3-phase motors		
● at 230 V		
<ul> <li>at standard circuit at 40 °C rated value</li> </ul>	kW	11
● at 400 V		
<ul> <li>at standard circuit at 40 °C rated value</li> </ul>	kW	18.5
yielded mechanical performance [hp] for 3-phase AC motor at 200/208 V at standard circuit at 50 °C rated value	hp	10
operating frequency rated value	Hz	50 60
relative negative tolerance of the operating frequency	%	-10
relative positive tolerance of the operating frequency	%	10
operating voltage at standard circuit rated value	V	200 480
relative negative tolerance of the operating voltage at standard circuit	%	-15
relative positive tolerance of the operating voltage at standard circuit	%	10
minimum load [%]	%	10

continuous operating current [% of le] at 40 °C	%	115
power loss [W] at operational current at 40 °C during	W	19
operation typical		
Control circuit/ Control		
type of voltage of the control supply voltage		AC/DC
control supply voltage frequency 1 rated value	Hz	50
control supply voltage frequency 2 rated value	Hz	60
relative negative tolerance of the control supply voltage frequency	%	-10
relative positive tolerance of the control supply voltage frequency	%	10
control supply voltage 1 at AC at 50 Hz	V	110 230
control supply voltage 1 at AC at 60 Hz	V	110 230
relative negative tolerance of the control supply voltage at	%	-15
AC at 50 Hz relative positive tolerance of the control supply voltage at	%	10
AC at 50 Hz relative negative tolerance of the control supply voltage at	%	-15
AC at 60 Hz  relative positive tolerance of the control supply voltage at		10
AC at 60 Hz		
control supply voltage 1 at DC	V	110 230
relative negative tolerance of the control supply voltage at DC	%	-15
relative positive tolerance of the control supply voltage at DC	%	10
display version for fault signal		red
Mechanical data		
size of engine control device		S0
width	mm	45
height	mm	125
depth	mm	150
·	- 11111	
fastening method		screw and snap-on mounting
mounting position		With vertical mounting surface +/-10° rotatable, with vertical mounting surface +/- 10° tiltable to the front and back
required spacing with side-by-side mounting		
• upwards	mm	60
at the side	mm	15
		40
• downwards	mm	
wire length maximum	m	300
number of poles for main current circuit		3
Connections/ Terminals		
type of electrical connection		
for main current circuit		screw-type terminals
for auxiliary and control circuit		screw-type terminals
number of NC contacts for auxiliary contacts		0
number of NO contacts for auxiliary contacts		1
number of CO contacts for auxiliary contacts		0
type of connectable conductor cross-sections for main contacts for box terminal using the front clamping point		
• solid		2x (1 2.5 mm²), 2x (2.5 6 mm²)
finely stranded with core end processing		2x (1 2.5 mm²), 2x (2.5 6 mm²)
type of connectable conductor cross-sections for AWG cables for main contacts for box terminal		
using the front clamping point		1x 8, 2x (16 10)
type of connectable conductor cross-sections for auxiliary		0, 28 (10 10)
contacts		
• solid		2x (0.5 2.5 mm²)
finely stranded with core end processing		2x (0.5 1.5 mm²)
type of connectable conductor cross-sections for AWG cables		
		2v (20 14)
for auxiliary contacts		2x (20 14)
for auxiliary contacts finely stranded with core end processing		2x (20 16)
Ambient conditions		

installation altitude at height above sea level	m	5 000
environmental category		
<ul> <li>during transport according to IEC 60721</li> </ul>		2K2, 2C1, 2S1, 2M2 (max. fall height 0.3 m)
<ul> <li>during storage according to IEC 60721</li> </ul>		1K6 (only occasional condensation), 1C2 (no salt mist), 1S2 (sand must not get inside the devices), 1M4
during operation according to IEC 60721		3K6 (no formation of ice, no condensation), 3C3 (no salt mist), 3S2 (sand must not get into the devices), 3M6
ambient temperature		
<ul> <li>during operation</li> </ul>	°C	-25 +60
during storage	°C	-40 +80
derating temperature	°C	40
protection class IP on the front according to IEC 60529		IP20
touch protection on the front according to IEC 60529		finger-safe, for vertical contact from the front
JL/CSA ratings		
yielded mechanical performance [hp] for 3-phase AC motor		
• at 220/230 V		
<ul> <li>at standard circuit at 50 °C rated value</li> </ul>	hp	10
● at 460/480 V		
<ul> <li>at standard circuit at 50 °C rated value</li> </ul>	hp	25
contact rating of auxiliary contacts according to UL		B300 / R300
Approvals Certificates		

**General Product Approval** 





Confirmation







**EMV Test Certificates Environment** 



<u>KC</u>

Type Test Certificates/Test Report

Confirmation

**Miscellaneous** 



## **Environment**

**Environmental Confirmations** 

Simulation Tool for Soft Starters (STS)

https://support.industry.siemens.com/cs/ww/en/view/101494917

Information on the packaging

https://support.industry.siemens.com/cs/ww/en/view/109813875

Information- and Downloadcenter (Catalogs, Brochures,...)

Industry Mall (Online ordering system)

https://mall.industry.siemens.com/mall/en/en/Catalog/product?mlfb=3RW3028-1BB14

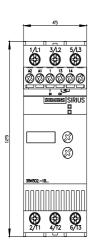
Cax online generator

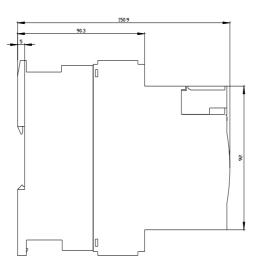
http://support.automation.siemens.com/WW/CAXorder/default.aspx?lang=en&mlfb=3RW3028-1BB14

Service&Support (Manuals, Certificates, Characteristics, FAQs,...)

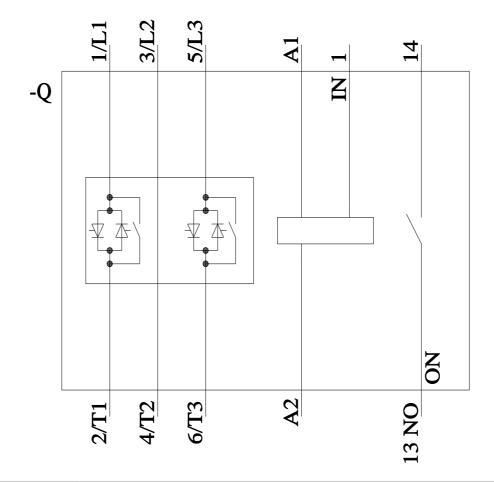
 $Image\ database\ (product\ images,\ 2D\ dimension\ drawings,\ 3D\ models,\ device\ circuit\ diagrams,\ EPLAN\ macros,\ ...)$ 

http://www.automation.siemens.com/bilddb/cax\_de.aspx?mlfb=3RW3028-1BB14&lang=en









last modified:

6/28/2024