SIEMENS

Data sheet 3RV2342-4FC10



Circuit breaker size S3 for starter combination Rated current 40 A N-release 520 A screw terminal Increased switching capacity 100 kA



| product brand name | SIRIUS |
|---|--------------------------|
| product designation | Circuit breaker |
| design of the product | For starter combinations |
| product type designation | 3RV2 |
| General technical data | |
| size of the circuit-breaker | S3 |
| size of contactor can be combined company-specific | S3 |
| product extension auxiliary switch | Yes |
| power loss [W] for rated value of the current | |
| at AC in hot operating state | 23 W |
| at AC in hot operating state per pole | 7.7 W |
| insulation voltage with degree of pollution 3 at AC rated value | 1 000 V |
| surge voltage resistance rated value | 8 kV |
| shock resistance according to IEC 60068-2-27 | 25g / 11 ms Sinus |
| mechanical service life (operating cycles) | |
| of the main contacts typical | 25 000 |
| of auxiliary contacts typical | 25 000 |
| electrical endurance (operating cycles) typical | 25 000 |
| reference code according to IEC 81346-2 | Q |
| Substance Prohibitance (Date) | 03/01/2017 |
| SVHC substance name | Lead - 7439-92-1 |
| Ambient conditions | |
| installation altitude at height above sea level maximum | 2 000 m |
| ambient temperature | |
| during operation | -20 +60 °C |
| during storage | -50 +80 °C |
| during transport | -50 +80 °C |
| relative humidity during operation | 10 95 % |
| Main circuit | |
| number of poles for main current circuit | 3 |
| operating voltage | |
| rated value | 20 690 V |
| at AC-3 rated value maximum | 690 V |
| at AC-3e rated value maximum | 690 V |
| operating frequency rated value | 50 60 Hz |
| operational current rated value | 40 A |
| operational current | |

| • at AC-3 at 400 V rated value | 40 A |
|---|--|
| at AC-3e at 400 V rated value | 40 A |
| operating power | |
| • at AC-3 | |
| — at 230 V rated value | 11 kW |
| — at 400 V rated value | 18.5 kW |
| — at 500 V rated value | 22 kW |
| — at 690 V rated value | 37 kW |
| • at AC-3e | |
| — at 230 V rated value | 11 kW |
| — at 400 V rated value | 18.5 kW |
| — at 500 V rated value | 22 kW |
| — at 690 V rated value | 37 kW |
| operating frequency | |
| • at AC-3 maximum | 15 1/h |
| • at AC-3e maximum | 15 1/h |
| Protective and monitoring functions | |
| product function | |
| ground fault detection | No |
| phase failure detection | No |
| design of the overload release | thermal |
| maximum short-circuit current breaking capacity (Icu) | |
| at AC at 240 V rated value | 100 kA |
| at AC at 400 V rated value at AC at 400 V rated value | 100 kA |
| at AC at 500 V rated value at AC at 500 V rated value | 18 kA |
| at AC at 500 V rated value at AC at 690 V rated value | 12 kA |
| operating short-circuit current breaking capacity (lcs) at AC | 12 M |
| • at 240 V rated value | 100 kA |
| | |
| • at 400 V rated value | 50 kA |
| • at 500 V rated value | 9 kA |
| at 690 V rated value | 6 kA |
| response value current of instantaneous short-circuit trip unit | 520 A |
| UL/CSA ratings | |
| full-load current (FLA) for 3-phase AC motor | 40.4 |
| • at 480 V rated value | 40 A |
| at 600 V rated value | 40 A |
| yielded mechanical performance [hp] | |
| • for single-phase AC motor | |
| — at 110/120 V rated value | 3 hp |
| — at 230 V rated value | 7.5 hp |
| • for 3-phase AC motor | |
| — at 200/208 V rated value | 15 hp |
| — at 220/230 V rated value | 15 hp |
| — at 460/480 V rated value | 30 hp |
| — at 575/600 V rated value | 40 hp |
| Short-circuit protection | |
| product function short circuit protection | Yes |
| design of the short-circuit trip | magnetic |
| Installation/ mounting/ dimensions | |
| mounting position | any |
| fastening method | screw and snap-on mounting onto 35 mm DIN rail according to DIN EN 60715 |
| height | 165 mm |
| width | 70 mm |
| depth | 176 mm |
| required spacing | |
| with side-by-side mounting at the side | 0 mm |
| • for grounded parts at 400 V | |
| — downwards | 70 mm |
| — upwards | 70 mm |
| — at the side | 10 mm |
| | |

| for live parts at 400 V | |
|--|----------------------------------|
| — downwards | 70 mm |
| | 70 mm |
| — upwards | |
| — at the side | 10 mm |
| • for grounded parts at 500 V | |
| — downwards | 110 mm |
| — upwards | 110 mm |
| — at the side | 10 mm |
| • for live parts at 500 V | |
| — downwards | 110 mm |
| — upwards | 110 mm |
| — at the side | 10 mm |
| for grounded parts at 690 V | |
| — downwards | 150 mm |
| — upwards | 150 mm |
| — backwards | 0 mm |
| — at the side | 30 mm |
| — forwards | 0 mm |
| • for live parts at 690 V | |
| — downwards | 150 mm |
| — upwards | 150 mm |
| — backwards | 0 mm |
| — at the side | 30 mm |
| — forwards | 0 mm |
| Connections/ Terminals | |
| type of electrical connection | |
| for main current circuit | screw-type terminals |
| arrangement of electrical connectors for main current | Top and bottom |
| circuit | |
| type of connectable conductor cross-sections | |
| for main contacts | |
| — solid | 2x (2.5 16 mm²) |
| — solid or stranded | 2x (2,5 50 mm²), 1x (10 70 mm²) |
| finely stranded with core end processing | 2x (2.5 35 mm²), 1x (2.5 50 mm²) |
| finely stranded without core end processing | 2x (10 35 mm²), 1x (10 50 mm²) |
| tightening torque | |
| for main contacts for ring cable lug | 4.5 6 N·m |
| outer diameter of the usable ring cable lug maximum | 19 mm |
| tightening torque | |
| for main contacts with screw-type terminals | 4.5 6 N·m |
| Safety related data | |
| product function suitable for safety function | Yes |
| suitability for use | |
| safety-related switching on | No |
| • safety-related switching OFF | Yes |
| service life maximum | 10 a |
| test wear-related service life necessary | Yes |
| proportion of dangerous failures | |
| with low demand rate according to SN 31920 | 40 % |
| with high demand rate according to SN 31920 | 50 % |
| B10 value with high demand rate according to SN 31920 | 5 000 |
| failure rate [FIT] with low demand rate according to SN 31920 | 50 FIT |
| ISO 13849 | |
| device type according to ISO 13849-1 | 3 |
| overdimensioning according to ISO 13849-2 necessary | Yes |
| IEC 61508 | |
| safety device type according to IEC 61508-2 | Type A |
| T1 value | |
| • for proof test interval or service life according to IEC 61508 | 10 a |

| Electrical Safety | | |
|---|--|--|
| protection class IP on the front according to IEC 60529 | IP20 | |
| touch protection on the front according to IEC 60529 | finger-safe, for vertical contact from the front | |
| Display | | |
| display version for switching status | Handle | |
| Approvals Certificates | | |

General Product Approval





Confirmation





<u>KC</u>

General Product Approval

Test Certificates

Marine / Shipping



Type Test Certificates/Test Report

Special Test Certificate







Marine / Shipping

LRS





Miscellaneous

other

Confirmation



Railway

Environment

Special Test Certificate

Confirmation



Siemens EcoTech Environmental Confirmations

Further information

Information on the packaging

https://support.industry.siemens.com/cs/ww/en/view/109813875

Information- and Downloadcenter (Catalogs, Brochures,...)

https://www.siemens.com/ic10

Industry Mall (Online ordering system)

https://mall.industry.siemens.com/mall/en/en/Catalog/product?mlfb=3RV2342-4FC10

Cax online generator

http://support.automation.siemens.com/WW/CAXorder/default.aspx?lang=en&mlfb=3RV2342-4FC10

Service&Support (Manuals, Certificates, Characteristics, FAQs,...)

https://support.industry.siemens.com/cs/ww/en/ps/3RV2342-4FC10

Image database (product images, 2D dimension drawings, 3D models, device circuit diagrams, EPLAN macros, ...)

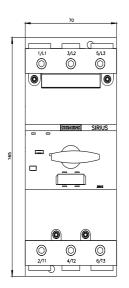
 $\underline{\text{http://www.automation.siemens.com/bilddb/cax_de.aspx?mlfb=3RV2342-4FC10\&lang=en}}$

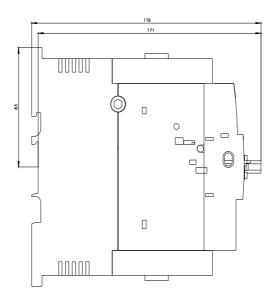
Characteristic: Tripping characteristics, I²t, Let-through current


https://support.industry.siemens.com/cs/ww/en/ps/3RV2342-4FC10/char

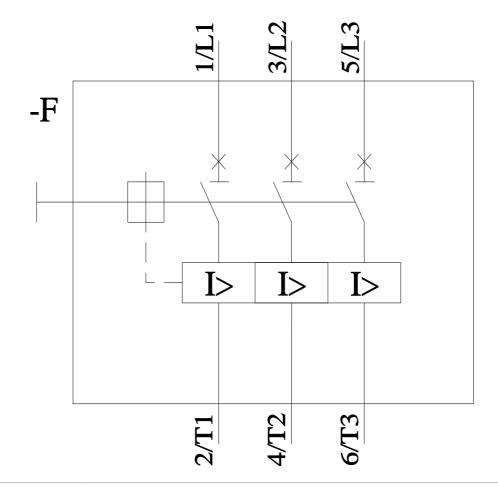
Further characteristics (e.g. electrical endurance, switching frequency)

http://www.automation.siemens.com/bilddb/index.aspx?view=Search&mlfb=3RV2342-4FC10&objecttype=14&gridview=view1









last modified:

4/12/2024

