## **SIEMENS**

Data sheet 3RV2341-4MC10



Circuit breaker size S3 for starter combination Rated current 100 A N-release 1300 A screw terminal Standard switching capacity





product brand name	SIRIUS	
product designation	Circuit breaker	
design of the product	For starter combinations	
product type designation	3RV2	
General technical data		
size of the circuit-breaker	S3	
size of contactor can be combined company-specific	S3	
product extension auxiliary switch	Yes	
power loss [W] for rated value of the current		
<ul> <li>at AC in hot operating state</li> </ul>	44 W	
at AC in hot operating state per pole	14.7 W	
insulation voltage with degree of pollution 3 at AC rated value	1 000 V	
surge voltage resistance rated value	8 kV	
shock resistance according to IEC 60068-2-27	25g / 11 ms Sinus	
mechanical service life (operating cycles)		
<ul> <li>of the main contacts typical</li> </ul>	25 000	
of auxiliary contacts typical	25 000	
electrical endurance (operating cycles) typical	25 000	
reference code according to IEC 81346-2	Q	
Substance Prohibitance (Date)	03/01/2017	
SVHC substance name	Lead - 7439-92-1	
Ambient conditions		
installation altitude at height above sea level maximum	2 000 m	
ambient temperature		
<ul> <li>during operation</li> </ul>	-20 +60 °C	
during storage	-50 +80 °C	
during transport	-50 +80 °C	
relative humidity during operation	10 95 %	
Main circuit		
number of poles for main current circuit	3	
operating voltage		
rated value	20 690 V	
• at AC-3 rated value maximum	690 V	
at AC-3e rated value maximum	690 V	
operating frequency rated value	50 60 Hz	
operational current rated value	100 A	
operational current		

<ul> <li>at AC-3 at 400 V rated value</li> </ul>	100 A
at AC-3e at 400 V rated value	100 A
operating power	
• at AC-3	
— at 230 V rated value	30 kW
— at 400 V rated value	45 kW
— at 500 V rated value	55 kW
— at 690 V rated value	90 kW
• at AC-3e	
— at 230 V rated value	30 kW
— at 400 V rated value	45 kW
— at 500 V rated value	55 kW
— at 690 V rated value	90 kW
operating frequency	
• at AC-3 maximum	15 1/h
at AC-3e maximum	15 1/h
Protective and monitoring functions	10 1/11
product function	
•	No
ground fault detection     phase failure detection	
phase failure detection	No
maximum short-circuit current breaking capacity (Icu)	400 l-4
at AC at 240 V rated value	100 kA
at AC at 400 V rated value	65 kA
<ul> <li>at AC at 500 V rated value</li> </ul>	8 kA
at AC at 690 V rated value	5 kA
operating short-circuit current breaking capacity (Ics) at AC	
• at 240 V rated value	100 kA
<ul> <li>at 400 V rated value</li> </ul>	30 kA
<ul> <li>at 500 V rated value</li> </ul>	4 kA
at 690 V rated value	3 kA
response value current of instantaneous short-circuit trip unit	1 300 A
response value current of instantaneous short-circuit trip unit	
UL/CSA ratings	
UL/CSA ratings	100 A
UL/CSA ratings full-load current (FLA) for 3-phase AC motor	
UL/CSA ratings  full-load current (FLA) for 3-phase AC motor  ● at 480 V rated value	100 A
UL/CSA ratings  full-load current (FLA) for 3-phase AC motor  • at 480 V rated value  • at 600 V rated value	100 A
UL/CSA ratings  full-load current (FLA) for 3-phase AC motor  • at 480 V rated value  • at 600 V rated value  yielded mechanical performance [hp]	100 A
UL/CSA ratings  full-load current (FLA) for 3-phase AC motor  • at 480 V rated value  • at 600 V rated value  yielded mechanical performance [hp]  • for single-phase AC motor	100 A 100 A 7.5 hp
ull-load current (FLA) for 3-phase AC motor  • at 480 V rated value  • at 600 V rated value  yielded mechanical performance [hp]  • for single-phase AC motor  — at 110/120 V rated value  — at 230 V rated value	100 A 100 A
UL/CSA ratings  full-load current (FLA) for 3-phase AC motor  ● at 480 V rated value  ● at 600 V rated value  yielded mechanical performance [hp]  ● for single-phase AC motor  — at 110/120 V rated value	100 A 100 A 7.5 hp
ull-load current (FLA) for 3-phase AC motor  • at 480 V rated value  • at 600 V rated value  yielded mechanical performance [hp]  • for single-phase AC motor  — at 110/120 V rated value  — at 230 V rated value  • for 3-phase AC motor	100 A 100 A 7.5 hp 20 hp
full-load current (FLA) for 3-phase AC motor  • at 480 V rated value  • at 600 V rated value  yielded mechanical performance [hp]  • for single-phase AC motor  — at 110/120 V rated value  — at 230 V rated value  • for 3-phase AC motor  — at 200/208 V rated value  — at 220/230 V rated value	100 A 100 A 7.5 hp 20 hp 30 hp 40 hp
full-load current (FLA) for 3-phase AC motor  • at 480 V rated value  • at 600 V rated value  yielded mechanical performance [hp]  • for single-phase AC motor  — at 110/120 V rated value  — at 230 V rated value  • for 3-phase AC motor  — at 200/208 V rated value  — at 220/230 V rated value  — at 460/480 V rated value	100 A 100 A 7.5 hp 20 hp 30 hp 40 hp 75 hp
full-load current (FLA) for 3-phase AC motor  • at 480 V rated value  • at 600 V rated value  yielded mechanical performance [hp]  • for single-phase AC motor  — at 110/120 V rated value  — at 230 V rated value  • for 3-phase AC motor  — at 200/208 V rated value  — at 220/230 V rated value  — at 460/480 V rated value  — at 575/600 V rated value	100 A 100 A 7.5 hp 20 hp 30 hp 40 hp
full-load current (FLA) for 3-phase AC motor  • at 480 V rated value  • at 600 V rated value  yielded mechanical performance [hp]  • for single-phase AC motor  — at 110/120 V rated value  — at 230 V rated value  • for 3-phase AC motor  — at 200/208 V rated value  — at 220/230 V rated value  — at 460/480 V rated value  — at 575/600 V rated value  Short-circuit protection	100 A 100 A 7.5 hp 20 hp 30 hp 40 hp 75 hp 100 hp
full-load current (FLA) for 3-phase AC motor  • at 480 V rated value  • at 600 V rated value  yielded mechanical performance [hp]  • for single-phase AC motor  — at 110/120 V rated value  — at 230 V rated value  • for 3-phase AC motor  — at 200/208 V rated value  — at 220/230 V rated value  — at 460/480 V rated value  — at 575/600 V rated value  Short-circuit protection	100 A 100 A 7.5 hp 20 hp 30 hp 40 hp 75 hp 100 hp
full-load current (FLA) for 3-phase AC motor  • at 480 V rated value  • at 600 V rated value  yielded mechanical performance [hp]  • for single-phase AC motor  — at 110/120 V rated value  — at 230 V rated value  • for 3-phase AC motor  — at 200/208 V rated value  — at 220/230 V rated value  — at 460/480 V rated value  — at 575/600 V rated value  Short-circuit protection  product function short circuit protection  design of the short-circuit trip	100 A 100 A 7.5 hp 20 hp 30 hp 40 hp 75 hp 100 hp
full-load current (FLA) for 3-phase AC motor  • at 480 V rated value  • at 600 V rated value  yielded mechanical performance [hp]  • for single-phase AC motor  — at 110/120 V rated value  — at 230 V rated value  • for 3-phase AC motor  — at 200/208 V rated value  — at 220/230 V rated value  — at 460/480 V rated value  — at 575/600 V rated value  Short-circuit protection  product function short circuit protection  design of the short-circuit trip  Installation/ mounting/ dimensions	100 A 100 A 7.5 hp 20 hp 30 hp 40 hp 75 hp 100 hp  Yes magnetic
full-load current (FLA) for 3-phase AC motor  • at 480 V rated value  • at 600 V rated value  yielded mechanical performance [hp]  • for single-phase AC motor  — at 110/120 V rated value  — at 230 V rated value  • for 3-phase AC motor  — at 200/208 V rated value  — at 220/230 V rated value  — at 460/480 V rated value  — at 575/600 V rated value  Short-circuit protection  product function short circuit protection design of the short-circuit trip Installation/ mounting/ dimensions mounting position	100 A 100 A 7.5 hp 20 hp 30 hp 40 hp 75 hp 100 hp  Yes magnetic any
full-load current (FLA) for 3-phase AC motor  • at 480 V rated value  • at 600 V rated value  yielded mechanical performance [hp]  • for single-phase AC motor  — at 110/120 V rated value  — at 230 V rated value  • for 3-phase AC motor  — at 200/208 V rated value  — at 220/230 V rated value  — at 460/480 V rated value  — at 575/600 V rated value  Short-circuit protection  product function short circuit protection design of the short-circuit trip Installation/ mounting/ dimensions mounting position fastening method	100 A 100 A 7.5 hp 20 hp 30 hp 40 hp 75 hp 100 hp  Yes magnetic  any screw and snap-on mounting onto 35 mm DIN rail according to DIN EN 60715
full-load current (FLA) for 3-phase AC motor  • at 480 V rated value  • at 600 V rated value  yielded mechanical performance [hp]  • for single-phase AC motor  — at 110/120 V rated value  — at 230 V rated value  • for 3-phase AC motor  — at 200/208 V rated value  — at 220/230 V rated value  — at 460/480 V rated value  — at 575/600 V rated value  Short-circuit protection  product function short circuit protection  design of the short-circuit trip  Installation/ mounting/ dimensions  mounting position  fastening method  height	100 A 100 A 7.5 hp 20 hp 30 hp 40 hp 75 hp 100 hp  Yes magnetic  any screw and snap-on mounting onto 35 mm DIN rail according to DIN EN 60715 165 mm
full-load current (FLA) for 3-phase AC motor  • at 480 V rated value  • at 600 V rated value  yielded mechanical performance [hp]  • for single-phase AC motor  — at 110/120 V rated value  — at 230 V rated value  • for 3-phase AC motor  — at 200/208 V rated value  — at 220/230 V rated value  — at 460/480 V rated value  — at 575/600 V rated value  Short-circuit protection  product function short circuit protection  design of the short-circuit trip  Installation/ mounting/ dimensions  mounting position  fastening method  height  width	100 A 100 A 7.5 hp 20 hp 30 hp 40 hp 75 hp 100 hp  Yes magnetic  any screw and snap-on mounting onto 35 mm DIN rail according to DIN EN 60715 165 mm 70 mm
full-load current (FLA) for 3-phase AC motor  • at 480 V rated value • at 600 V rated value  yielded mechanical performance [hp]  • for single-phase AC motor  — at 110/120 V rated value  — at 230 V rated value  • for 3-phase AC motor  — at 200/208 V rated value  — at 220/230 V rated value  — at 460/480 V rated value  — at 575/600 V rated value  Short-circuit protection  product function short circuit protection  design of the short-circuit trip  Installation/ mounting/ dimensions  mounting position  fastening method  height  width  depth	100 A 100 A 7.5 hp 20 hp 30 hp 40 hp 75 hp 100 hp  Yes magnetic  any screw and snap-on mounting onto 35 mm DIN rail according to DIN EN 60715 165 mm
full-load current (FLA) for 3-phase AC motor  • at 480 V rated value  • at 600 V rated value  yielded mechanical performance [hp]  • for single-phase AC motor  — at 110/120 V rated value  — at 230 V rated value  • for 3-phase AC motor  — at 200/208 V rated value  — at 220/230 V rated value  — at 460/480 V rated value  — at 575/600 V rated value  Short-circuit protection  product function short circuit protection design of the short-circuit trip Installation/ mounting/ dimensions mounting position fastening method height width depth required spacing	100 A 100 A 100 A 7.5 hp 20 hp 30 hp 40 hp 75 hp 100 hp  Yes magnetic  any screw and snap-on mounting onto 35 mm DIN rail according to DIN EN 60715 165 mm 70 mm 176 mm
full-load current (FLA) for 3-phase AC motor  • at 480 V rated value  • at 600 V rated value  yielded mechanical performance [hp]  • for single-phase AC motor  — at 110/120 V rated value  — at 230 V rated value  • for 3-phase AC motor  — at 200/208 V rated value  — at 220/230 V rated value  — at 460/480 V rated value  — at 575/600 V rated value  Short-circuit protection  product function short circuit protection  design of the short-circuit trip  Installation/ mounting/ dimensions  mounting position  fastening method  height  width  depth  required spacing  • with side-by-side mounting at the side	100 A 100 A 7.5 hp 20 hp 30 hp 40 hp 75 hp 100 hp  Yes magnetic  any screw and snap-on mounting onto 35 mm DIN rail according to DIN EN 60715 165 mm 70 mm
full-load current (FLA) for 3-phase AC motor  • at 480 V rated value  • at 600 V rated value  yielded mechanical performance [hp]  • for single-phase AC motor  — at 110/120 V rated value  — at 230 V rated value  • for 3-phase AC motor  — at 200/208 V rated value  — at 220/230 V rated value  — at 460/480 V rated value  — at 575/600 V rated value  Short-circuit protection  product function short circuit protection design of the short-circuit trip Installation/ mounting/ dimensions mounting position fastening method height width depth required spacing	100 A 100 A 100 A 7.5 hp 20 hp 30 hp 40 hp 75 hp 100 hp  Yes magnetic  any screw and snap-on mounting onto 35 mm DIN rail according to DIN EN 60715 165 mm 70 mm 176 mm
full-load current (FLA) for 3-phase AC motor  • at 480 V rated value  • at 600 V rated value  yielded mechanical performance [hp]  • for single-phase AC motor  — at 110/120 V rated value  — at 230 V rated value  • for 3-phase AC motor  — at 200/208 V rated value  — at 220/230 V rated value  — at 460/480 V rated value  — at 575/600 V rated value  Short-circuit protection  product function short circuit protection  design of the short-circuit trip  Installation/ mounting/ dimensions  mounting position  fastening method  height  width  depth  required spacing  • with side-by-side mounting at the side	100 A 100 A 100 A 7.5 hp 20 hp 30 hp 40 hp 75 hp 100 hp  Yes magnetic  any screw and snap-on mounting onto 35 mm DIN rail according to DIN EN 60715 165 mm 70 mm 176 mm
full-load current (FLA) for 3-phase AC motor  • at 480 V rated value  • at 600 V rated value  yielded mechanical performance [hp]  • for single-phase AC motor  — at 110/120 V rated value  • for 3-phase AC motor  — at 200/208 V rated value  • for 3-phase AC motor  — at 220/230 V rated value  — at 460/480 V rated value  — at 575/600 V rated value  Short-circuit protection  product function short circuit protection  design of the short-circuit trip  Installation/ mounting/ dimensions  mounting position  fastening method  height  width  depth  required spacing  • with side-by-side mounting at the side  • for grounded parts at 400 V	100 A 100 A 100 A 7.5 hp 20 hp 30 hp 40 hp 75 hp 100 hp  Yes magnetic  any screw and snap-on mounting onto 35 mm DIN rail according to DIN EN 60715 165 mm 70 mm 176 mm  0 mm
full-load current (FLA) for 3-phase AC motor  • at 480 V rated value  • at 600 V rated value  yielded mechanical performance [hp]  • for single-phase AC motor  — at 110/120 V rated value  • at 230 V rated value  • for 3-phase AC motor  — at 200/208 V rated value  — at 220/230 V rated value  — at 460/480 V rated value  — at 575/600 V rated value  Short-circuit protection  product function short circuit protection  design of the short-circuit trip  Installation/ mounting/ dimensions  mounting position  fastening method  height  width  depth  required spacing  • with side-by-side mounting at the side  • for grounded parts at 400 V  — downwards	100 A 100 A 100 A 7.5 hp 20 hp 30 hp 40 hp 75 hp 100 hp  Yes magnetic  any screw and snap-on mounting onto 35 mm DIN rail according to DIN EN 60715 165 mm 70 mm 176 mm 0 mm 70 mm
full-load current (FLA) for 3-phase AC motor  • at 480 V rated value  • at 600 V rated value  yielded mechanical performance [hp]  • for single-phase AC motor  — at 110/120 V rated value  — at 230 V rated value  • for 3-phase AC motor  — at 200/208 V rated value  — at 220/230 V rated value  — at 460/480 V rated value  — at 575/600 V rated value  Short-circuit protection  product function short circuit protection design of the short-circuit trip Installation/ mounting/ dimensions  mounting position fastening method height width depth  required spacing  • with side-by-side mounting at the side • for grounded parts at 400 V  — downwards — upwards	100 A 100 A 100 A 7.5 hp 20 hp 30 hp 40 hp 75 hp 100 hp  Yes magnetic  any screw and snap-on mounting onto 35 mm DIN rail according to DIN EN 60715 165 mm 70 mm 176 mm 0 mm 70 mm 70 mm

— downwards	70 mm
— upwards	70 mm
— at the side	10 mm
<ul> <li>for grounded parts at 500 V</li> </ul>	
— downwards	110 mm
— upwards	110 mm
— at the side	10 mm
• for live parts at 500 V	
— downwards	110 mm
— upwards	110 mm
— at the side	10 mm
● for grounded parts at 690 V	
— downwards	150 mm
— upwards	150 mm
— backwards	0 mm
— at the side	30 mm
— forwards	0 mm
• for live parts at 690 V	
— downwards	150 mm
— upwards	150 mm
— backwards	0 mm
— at the side	30 mm
— forwards	0 mm
Connections/ Terminals	
type of electrical connection	
for main current circuit	screw-type terminals
arrangement of electrical connectors for main current	Top and bottom
circuit	
type of connectable conductor cross-sections	
<ul> <li>for main contacts</li> </ul>	
— solid	2x (2.5 16 mm²)
<ul> <li>solid or stranded</li> </ul>	2x (2,5 50 mm²), 1x (10 70 mm²)
<ul> <li>finely stranded with core end processing</li> </ul>	2x (2.5 35 mm²), 1x (2.5 50 mm²)
<ul> <li>finely stranded without core end processing</li> </ul>	2x (10 35 mm²), 1x (10 50 mm²)
tightening torque	
for main contacts for ring cable lug	4.5 6 N·m
outer diameter of the usable ring cable lug maximum	19 mm
tightening torque	
<ul> <li>for main contacts with screw-type terminals</li> </ul>	4.5 6 N·m
Safety related data	
product function suitable for safety function	Yes
suitability for use	
<ul> <li>safety-related switching on</li> </ul>	No
safety-related switching OFF	Yes
service life maximum	10 a
test wear-related service life necessary	Yes
proportion of dangerous failures	
<ul> <li>with low demand rate according to SN 31920</li> </ul>	40 %
<ul> <li>with high demand rate according to SN 31920</li> </ul>	50 %
B10 value with high demand rate according to SN 31920	5 000
failure rate [FIT] with low demand rate according to SN	50 FIT
31920	
ISO 13849 device type according to ISO 13849-1	3
	Yes
overdimensioning according to ISO 13849-2 necessary IEC 61508	165
	Type A
safety device type according to IEC 61508-2  T1 value	Type A
for proof test interval or service life according to IEC	10 a
61508	
Electrical Safety	

protection class IP on the front according to IEC 60529

touch protection on the front according to IEC 60529

Display

display version for switching status

Approvals Certificates

## General Product Approval







Confirmation



<u>KC</u>

General Product Approval

**Test Certificates** 

Marine / Shipping



Special Test Certificate

Type Test Certificates/Test Report







Marine / Shipping

other







**Miscellaneous** 

Confirmation



Railway

Environment

Special Test Certificate

Confirmation



Siemens EcoTech



Environmental Confirmations

## **Further information**

Information on the packaging

https://support.industry.siemens.com/cs/ww/en/view/109813875

Information- and Downloadcenter (Catalogs, Brochures,...)

https://www.siemens.com/ic10

Industry Mall (Online ordering system)

https://mall.industry.siemens.com/mall/en/en/Catalog/product?mlfb=3RV2341-4MC10

Cax online generator

http://support.automation.siemens.com/WW/CAXorder/default.aspx?lang=en&mlfb=3RV2341-4MC10

Service&Support (Manuals, Certificates, Characteristics, FAQs,...)

https://support.industry.siemens.com/cs/ww/en/ps/3RV2341-4MC10

 $Image\ database\ (product\ images,\ 2D\ dimension\ drawings,\ 3D\ models,\ device\ circuit\ diagrams,\ EPLAN\ macros,\ ...)$ 

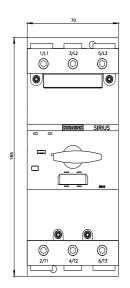
 $\underline{\text{http://www.automation.siemens.com/bilddb/cax\_de.aspx?mlfb=3RV2341-4MC10\&lang=en}$ 

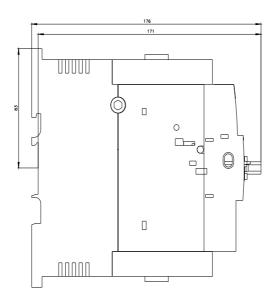
Characteristic: Tripping characteristics,  $I^2t$ , Let-through current


https://support.industry.siemens.com/cs/ww/en/ps/3RV2341-4MC10/char

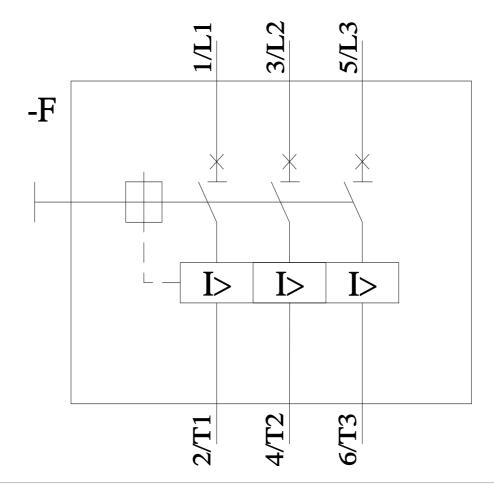
Further characteristics (e.g. electrical endurance, switching frequency)

http://www.automation.siemens.com/bilddb/index.aspx?view=Search&mlfb=3RV2341-4MC10&objecttype=14&gridview=view1









last modified:

4/12/2024

