SIEMENS

Data sheet 3RV1011-1BA10



Circuit breaker size S00 for motor protection, CLASS 10 A-release 1.4...2 A N-release 26 A Screw terminal Standard switching capacity

product brand name	SIRIUS
product designation	Circuit breaker
design of the product	For motor protection
product type designation	3RV1
General technical data	O.C.
size of the circuit-breaker	\$00
size of contactor can be combined company-specific	S00
product extension auxiliary switch	Yes
power loss [W] for rated value of the current	165
at AC in hot operating state	7.25 W
at AC in hot operating state per pole	2.4 W
insulation voltage with degree of pollution 3 at AC rated value	690 V
surge voltage resistance rated value	6 kV
mechanical service life (operating cycles)	- O NV
of the main contacts typical	100 000
of auxiliary contacts typical	100 000
electrical endurance (operating cycles) typical	100 000
reference code according to IEC 81346-2	Q
Substance Prohibitance (Date)	01/01/2013
SVHC substance name	Lead - 7439-92-1
Ambient conditions	
installation altitude at height above sea level maximum	2 000 m
ambient temperature	
during operation	-20 +60 °C
during storage	-50 +80 °C
during transport	-50 +80 °C
relative humidity during operation	10 95 %
Main circuit	
number of poles for main current circuit	3
adjustable current response value current of the current- dependent overload release	1.4 2 A
operating voltage	
• rated value	20 690 V
 at AC-3 rated value maximum 	690 V
 at AC-3e rated value maximum 	690 V
operating frequency rated value	50 60 Hz
operational current rated value	2 A
operational current	
• at AC-3 at 400 V rated value	2 A

operating power	
• at AC-3	
— at 230 V rated value	0.4 kW
— at 400 V rated value	0.75 kW
— at 500 V rated value	0.8 kW
— at 690 V rated value	1.1 kW
• at AC-3e	
— at 230 V rated value	0.4 kW
— at 400 V rated value	0.75 kW
— at 500 V rated value	0.8 kW
— at 690 V rated value	1.1 kW
operating frequency	
• at AC-3 maximum	15 1/h
at AC-3e maximum	15 1/h
Auxiliary circuit	
number of CO contacts for auxiliary contacts	0
Protective and monitoring functions	
product function	
ground fault detection	No
phase failure detection	Yes
·	Yes CLASS 10
trip class design of the overload release	thermal
	riermai
maximum short-circuit current breaking capacity (Icu)	100 kA
at AC at 400 V rated value	100 kA
at AC at 400 V rated value	100 kA
at AC at 500 V rated value	10 kA
at AC at 690 V rated value	2 kA
operating short-circuit current breaking capacity (lcs) at AC	
at 240 V rated value	100 kA
at 400 V rated value	100 kA
at 500 V rated value	100 kA
at 690 V rated value	2 kA
response value current of instantaneous short-circuit trip unit	26 A
UL/CSA ratings	
full-load current (FLA) for 3-phase AC motor	
at 480 V rated value	2 A
at 600 V rated value	2 A
yielded mechanical performance [hp]	
 for single-phase AC motor 	
— at 230 V rated value	0.13 hp
 for 3-phase AC motor 	
— at 460/480 V rated value	1 hp
— at 575/600 V rated value	1 hp
Short-circuit protection	
product function short circuit protection	Yes
design of the short-circuit trip	magnetic
design of the fuse link for IT network for short-circuit	
protection of the main circuit	
• at 240 V	none required
• at 400 V	gL/gG 35 A
• at 500 V	gL/gG 25 A
• at 690 V	gL/gG 25 A
Installation/ mounting/ dimensions	
mounting position	any
fastening method	screw and snap-on mounting onto 35 mm DIN rail according to DIN EN 60715
height	90 mm
width	45 mm
depth	75 mm
required spacing	
• for grounded parts at 400 V	
— downwards	20 mm

— upwards	20 mm
— at the side	9 mm
• for live parts at 400 V	
— downwards	20 mm
— upwards	20 mm
— at the side	9 mm
• for grounded parts at 500 V	
— downwards	20 mm
— upwards	20 mm
— at the side	9 mm
• for live parts at 500 V	
— downwards	20 mm
— upwards	20 mm
— at the side	9 mm
• for grounded parts at 690 V	· ·····
— downwards	20 mm
— upwards	20 mm
— backwards	0 mm
— at the side	9 mm
— forwards	0 mm
for live parts at 690 V	
— downwards	20 mm
— upwards	20 mm
— upwards — backwards	0 mm
— at the side	9 mm
— forwards	0 mm
Connections/ Terminals	Offiliti
type of electrical connection	across to the action of a
for main current circuit	screw-type terminals
arrangement of electrical connectors for main current circuit	Top and bottom
type of connectable conductor cross-sections	
• for main contacts	
for main contacts — solid or stranded	2x (0,5 1,5 mm²), 2x (0,75 2,5 mm²), 2x (1 4 mm²)
— solid or stranded	2x (0,5 1,5 mm²), 2x (0,75 2,5 mm²), 2x (1 4 mm²) 2x (0.5 1.5 mm²), 2x (0.75 2.5 mm²)
solid or stranded finely stranded with core end processing	2x (0,5 1,5 mm²), 2x (0,75 2,5 mm²), 2x (1 4 mm²) 2x (0.5 1.5 mm²), 2x (0.75 2.5 mm²)
— solid or stranded — finely stranded with core end processing type of connectable conductor cross-sections	
solid or stranded finely stranded with core end processing	2x (0.5 1.5 mm²), 2x (0.75 2.5 mm²)
solid or stranded finely stranded with core end processing type of connectable conductor cross-sections • for auxiliary contacts solid or stranded	
solid or stranded finely stranded with core end processing type of connectable conductor cross-sections • for auxiliary contacts solid or stranded tightening torque	2x (0.5 1.5 mm²), 2x (0.75 2.5 mm²) 2x (0.5 1.5 mm²), 2x (0.75 2.5 mm²)
solid or stranded finely stranded with core end processing type of connectable conductor cross-sections • for auxiliary contacts solid or stranded tightening torque • for main contacts with screw-type terminals	2x (0.5 1.5 mm²), 2x (0.75 2.5 mm²) 2x (0.5 1.5 mm²), 2x (0.75 2.5 mm²) 0.8 1.2 N·m
— solid or stranded — finely stranded with core end processing type of connectable conductor cross-sections • for auxiliary contacts — solid or stranded tightening torque • for main contacts with screw-type terminals • for auxiliary contacts with screw-type terminals	2x (0.5 1.5 mm²), 2x (0.75 2.5 mm²) 2x (0.5 1.5 mm²), 2x (0.75 2.5 mm²) 0.8 1.2 N·m 0.8 1.2 N·m
solid or stranded finely stranded with core end processing type of connectable conductor cross-sections • for auxiliary contacts solid or stranded tightening torque • for main contacts with screw-type terminals • for auxiliary contacts with screw-type terminals size of the screwdriver tip	2x (0.5 1.5 mm²), 2x (0.75 2.5 mm²) 2x (0.5 1.5 mm²), 2x (0.75 2.5 mm²) 0.8 1.2 N·m
solid or stranded finely stranded with core end processing type of connectable conductor cross-sections • for auxiliary contacts solid or stranded tightening torque • for main contacts with screw-type terminals • for auxiliary contacts with screw-type terminals size of the screwdriver tip design of the thread of the connection screw	2x (0.5 1.5 mm²), 2x (0.75 2.5 mm²) 2x (0.5 1.5 mm²), 2x (0.75 2.5 mm²) 0.8 1.2 N·m 0.8 1.2 N·m Pozidriv size 2
solid or stranded finely stranded with core end processing type of connectable conductor cross-sections • for auxiliary contacts solid or stranded tightening torque • for main contacts with screw-type terminals • for auxiliary contacts with screw-type terminals size of the screwdriver tip design of the thread of the connection screw • for main contacts	2x (0.5 1.5 mm²), 2x (0.75 2.5 mm²) 2x (0.5 1.5 mm²), 2x (0.75 2.5 mm²) 0.8 1.2 N·m 0.8 1.2 N·m
— solid or stranded — finely stranded with core end processing type of connectable conductor cross-sections • for auxiliary contacts — solid or stranded tightening torque • for main contacts with screw-type terminals • for auxiliary contacts with screw-type terminals size of the screwdriver tip design of the thread of the connection screw • for main contacts Safety related data	2x (0.5 1.5 mm²), 2x (0.75 2.5 mm²) 2x (0.5 1.5 mm²), 2x (0.75 2.5 mm²) 0.8 1.2 N·m 0.8 1.2 N·m Pozidriv size 2 M3
— solid or stranded — finely stranded with core end processing type of connectable conductor cross-sections • for auxiliary contacts — solid or stranded tightening torque • for main contacts with screw-type terminals • for auxiliary contacts with screw-type terminals size of the screwdriver tip design of the thread of the connection screw • for main contacts Safety related data product function suitable for safety function	2x (0.5 1.5 mm²), 2x (0.75 2.5 mm²) 2x (0.5 1.5 mm²), 2x (0.75 2.5 mm²) 0.8 1.2 N·m 0.8 1.2 N·m Pozidriv size 2
solid or stranded finely stranded with core end processing type of connectable conductor cross-sections • for auxiliary contacts solid or stranded tightening torque • for main contacts with screw-type terminals • for auxiliary contacts with screw-type terminals size of the screwdriver tip design of the thread of the connection screw • for main contacts Safety related data product function suitable for safety function suitability for use	2x (0.5 1.5 mm²), 2x (0.75 2.5 mm²) 2x (0.5 1.5 mm²), 2x (0.75 2.5 mm²) 0.8 1.2 N·m 0.8 1.2 N·m Pozidriv size 2 M3
— solid or stranded — finely stranded with core end processing type of connectable conductor cross-sections • for auxiliary contacts — solid or stranded tightening torque • for main contacts with screw-type terminals • for auxiliary contacts with screw-type terminals size of the screwdriver tip design of the thread of the connection screw • for main contacts Safety related data product function suitable for safety function suitability for use • safety-related switching on	2x (0.5 1.5 mm²), 2x (0.75 2.5 mm²) 2x (0.5 1.5 mm²), 2x (0.75 2.5 mm²) 0.8 1.2 N·m 0.8 1.2 N·m Pozidriv size 2 M3 Yes
— solid or stranded — finely stranded with core end processing type of connectable conductor cross-sections • for auxiliary contacts — solid or stranded tightening torque • for main contacts with screw-type terminals • for auxiliary contacts with screw-type terminals size of the screwdriver tip design of the thread of the connection screw • for main contacts Safety related data product function suitable for safety function suitability for use • safety-related switching OFF	2x (0.5 1.5 mm²), 2x (0.75 2.5 mm²) 2x (0.5 1.5 mm²), 2x (0.75 2.5 mm²) 0.8 1.2 N·m 0.8 1.2 N·m Pozidriv size 2 M3 Yes No Yes
— solid or stranded — finely stranded with core end processing type of connectable conductor cross-sections • for auxiliary contacts — solid or stranded tightening torque • for main contacts with screw-type terminals • for auxiliary contacts with screw-type terminals size of the screwdriver tip design of the thread of the connection screw • for main contacts Safety related data product function suitable for safety function suitability for use • safety-related switching on • safety-related switching OFF service life maximum	2x (0.5 1.5 mm²), 2x (0.75 2.5 mm²) 2x (0.5 1.5 mm²), 2x (0.75 2.5 mm²) 0.8 1.2 N·m 0.8 1.2 N·m Pozidriv size 2 M3 Yes No Yes 10 a
— solid or stranded — finely stranded with core end processing type of connectable conductor cross-sections • for auxiliary contacts — solid or stranded tightening torque • for main contacts with screw-type terminals • for auxiliary contacts with screw-type terminals size of the screwdriver tip design of the thread of the connection screw • for main contacts Safety related data product function suitable for safety function suitability for use • safety-related switching on • safety-related switching OFF service life maximum test wear-related service life necessary	2x (0.5 1.5 mm²), 2x (0.75 2.5 mm²) 2x (0.5 1.5 mm²), 2x (0.75 2.5 mm²) 0.8 1.2 N·m 0.8 1.2 N·m Pozidriv size 2 M3 Yes No Yes
— solid or stranded — finely stranded with core end processing type of connectable conductor cross-sections • for auxiliary contacts — solid or stranded tightening torque • for main contacts with screw-type terminals • for auxiliary contacts with screw-type terminals size of the screwdriver tip design of the thread of the connection screw • for main contacts Safety related data product function suitable for safety function suitability for use • safety-related switching on • safety-related switching OFF service life maximum test wear-related service life necessary proportion of dangerous failures	2x (0.5 1.5 mm²), 2x (0.75 2.5 mm²) 2x (0.5 1.5 mm²), 2x (0.75 2.5 mm²) 0.8 1.2 N·m 0.8 1.2 N·m Pozidriv size 2 M3 Yes No Yes 10 a Yes
— solid or stranded — finely stranded with core end processing type of connectable conductor cross-sections • for auxiliary contacts — solid or stranded tightening torque • for main contacts with screw-type terminals • for auxiliary contacts with screw-type terminals size of the screwdriver tip design of the thread of the connection screw • for main contacts Safety related data product function suitable for safety function suitability for use • safety-related switching on • safety-related switching OFF service life maximum test wear-related service life necessary proportion of dangerous failures • with low demand rate according to SN 31920	2x (0.5 1.5 mm²), 2x (0.75 2.5 mm²) 2x (0.5 1.5 mm²), 2x (0.75 2.5 mm²) 0.8 1.2 N·m 0.8 1.2 N·m Pozidriv size 2 M3 Yes No Yes 10 a Yes
— solid or stranded — finely stranded with core end processing type of connectable conductor cross-sections • for auxiliary contacts — solid or stranded tightening torque • for main contacts with screw-type terminals • for auxiliary contacts with screw-type terminals size of the screwdriver tip design of the thread of the connection screw • for main contacts Safety related data product function suitable for safety function suitability for use • safety-related switching on • safety-related switching OFF service life maximum test wear-related service life necessary proportion of dangerous failures • with low demand rate according to SN 31920 • with high demand rate according to SN 31920	2x (0.5 1.5 mm²), 2x (0.75 2.5 mm²) 2x (0.5 1.5 mm²), 2x (0.75 2.5 mm²) 0.8 1.2 N·m 0.8 1.2 N·m Pozidriv size 2 M3 Yes No Yes 10 a Yes
— solid or stranded — finely stranded with core end processing type of connectable conductor cross-sections • for auxiliary contacts — solid or stranded tightening torque • for main contacts with screw-type terminals • for auxiliary contacts with screw-type terminals size of the screwdriver tip design of the thread of the connection screw • for main contacts Safety related data product function suitable for safety function suitability for use • safety-related switching on • safety-related switching OFF service life maximum test wear-related service life necessary proportion of dangerous failures • with low demand rate according to SN 31920 • with high demand rate according to SN 31920 B10 value with high demand rate according to SN 31920	2x (0.5 1.5 mm²), 2x (0.75 2.5 mm²) 2x (0.5 1.5 mm²), 2x (0.75 2.5 mm²) 0.8 1.2 N·m 0.8 1.2 N·m Pozidriv size 2 M3 Yes No Yes 10 a Yes 40 % 50 % 5 000
— solid or stranded — finely stranded with core end processing type of connectable conductor cross-sections • for auxiliary contacts — solid or stranded tightening torque • for main contacts with screw-type terminals • for auxiliary contacts with screw-type terminals size of the screwdriver tip design of the thread of the connection screw • for main contacts Safety related data product function suitable for safety function suitability for use • safety-related switching on • safety-related switching OFF service life maximum test wear-related service life necessary proportion of dangerous failures • with low demand rate according to SN 31920 • with high demand rate according to SN 31920 failure rate [FIT] with low demand rate according to SN 31920 failure rate [FIT] with low demand rate according to SN 31920	2x (0.5 1.5 mm²), 2x (0.75 2.5 mm²) 2x (0.5 1.5 mm²), 2x (0.75 2.5 mm²) 0.8 1.2 N·m 0.8 1.2 N·m Pozidriv size 2 M3 Yes No Yes 10 a Yes
— solid or stranded — finely stranded with core end processing type of connectable conductor cross-sections • for auxiliary contacts — solid or stranded tightening torque • for main contacts with screw-type terminals • for auxiliary contacts with screw-type terminals size of the screwdriver tip design of the thread of the connection screw • for main contacts Safety related data product function suitable for safety function suitability for use • safety-related switching on • safety-related switching OFF service life maximum test wear-related service life necessary proportion of dangerous failures • with low demand rate according to SN 31920 • with high demand rate according to SN 31920 B10 value with high demand rate according to SN 31920 ISO 13849	2x (0.5 1.5 mm²), 2x (0.75 2.5 mm²) 2x (0.5 1.5 mm²), 2x (0.75 2.5 mm²) 0.8 1.2 N·m 0.8 1.2 N·m Pozidriv size 2 M3 Yes No Yes 10 a Yes 40 % 50 % 5 000 50 FIT
— solid or stranded — finely stranded with core end processing type of connectable conductor cross-sections • for auxiliary contacts — solid or stranded tightening torque • for main contacts with screw-type terminals • for auxiliary contacts with screw-type terminals size of the screwdriver tip design of the thread of the connection screw • for main contacts Safety related data product function suitable for safety function suitability for use • safety-related switching on • safety-related switching OFF service life maximum test wear-related service life necessary proportion of dangerous failures • with low demand rate according to SN 31920 • with high demand rate according to SN 31920 B10 value with high demand rate according to SN 31920 failure rate [FIT] with low demand rate according to SN 31920 ISO 13849 device type according to ISO 13849-1	2x (0.5 1.5 mm²), 2x (0.75 2.5 mm²) 2x (0.5 1.5 mm²), 2x (0.75 2.5 mm²) 0.8 1.2 N·m 0.8 1.2 N·m Pozidriv size 2 M3 Yes No Yes 40 % 50 % 5 000 50 FIT
— solid or stranded — finely stranded with core end processing type of connectable conductor cross-sections • for auxiliary contacts — solid or stranded tightening torque • for main contacts with screw-type terminals • for auxiliary contacts with screw-type terminals size of the screwdriver tip design of the thread of the connection screw • for main contacts Safety related data product function suitable for safety function suitability for use • safety-related switching on • safety-related switching OFF service life maximum test wear-related service life necessary proportion of dangerous failures • with low demand rate according to SN 31920 • with high demand rate according to SN 31920 B10 value with high demand rate according to SN 31920 failure rate [FIT] with low demand rate according to SN 31920 ISO 13849 device type according to ISO 13849-1 overdimensioning according to ISO 13849-2 necessary	2x (0.5 1.5 mm²), 2x (0.75 2.5 mm²) 2x (0.5 1.5 mm²), 2x (0.75 2.5 mm²) 0.8 1.2 N·m 0.8 1.2 N·m Pozidriv size 2 M3 Yes No Yes 10 a Yes 40 % 50 % 5 000 50 FIT
— solid or stranded — finely stranded with core end processing type of connectable conductor cross-sections • for auxiliary contacts — solid or stranded tightening torque • for main contacts with screw-type terminals • for auxiliary contacts with screw-type terminals size of the screwdriver tip design of the thread of the connection screw • for main contacts Safety related data product function suitable for safety function suitability for use • safety-related switching on • safety-related switching OFF service life maximum test wear-related service life necessary proportion of dangerous failures • with low demand rate according to SN 31920 • with high demand rate according to SN 31920 B10 value with high demand rate according to SN 31920 failure rate [FIT] with low demand rate according to SN 31920 ISO 13849 device type according to ISO 13849-1	2x (0.5 1.5 mm²), 2x (0.75 2.5 mm²) 2x (0.5 1.5 mm²), 2x (0.75 2.5 mm²) 0.8 1.2 N·m 0.8 1.2 N·m Pozidriv size 2 M3 Yes No Yes 40 % 50 % 5 000 50 FIT

safety device type according to IEC 61508-2	Type A
Electrical Safety	
protection class IP on the front according to IEC 60529	IP20
touch protection on the front according to IEC 60529	finger-safe, for vertical contact from the front
Display	
display version for switching status	Rocker switch
Approvals Certificates	
General Product Approval	







Confirmation



<u>KC</u>

General Product Approval

For use in hazardous locations

Test Certificates

Marine / Shipping







Type Test Certificates/Test Report

Special Test Certificate



Marine / Shipping















other

Railway Environment

Miscellaneous

Confirmation



Special Test Certificate Environmental Confirmations

Further information

Information on the packaging

https://support.industry.siemens.com/cs/ww/en/view/109813875

Information- and Downloadcenter (Catalogs, Brochures,...)

https://www.siemens.com/ic10

Industry Mall (Online ordering system)

https://mall.industry.siemens.com/mall/en/en/Catalog/product?mlfb=3RV1011-1BA10

Cax online generator

 $\underline{\text{http://support.automation.siemens.com/WW/CAXorder/default.aspx?lang=en\&mlfb=3RV1011-1BA10}$

Service&Support (Manuals, Certificates, Characteristics, FAQs,...)

https://support.industry.siemens.com/cs/ww/en/ps/3RV1011-1BA10

 $Image\ database\ (product\ images,\ 2D\ dimension\ drawings,\ 3D\ models,\ device\ circuit\ diagrams,\ EPLAN\ macros,\ ...)$

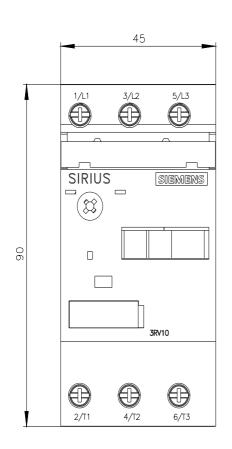
http://www.automation.siemens.com/bilddb/cax_de.aspx?mlfb=3RV1011-1BA10&lang=en

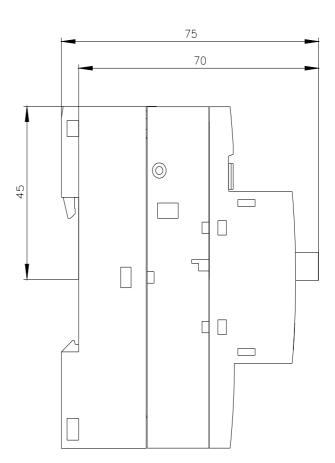
Characteristic: Tripping characteristics, I2t, Let-through current

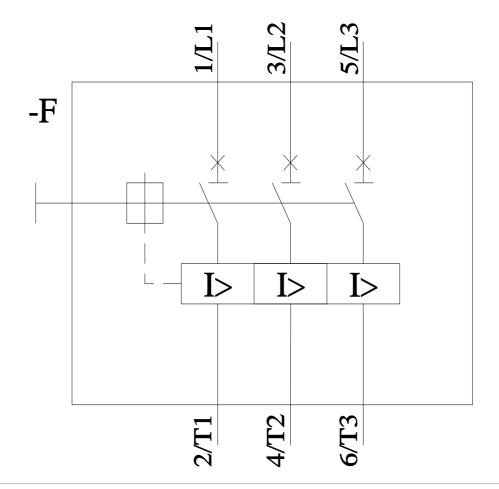
https://support.industry.siemens.com/cs/ww/en/ps/3RV1011-1BA10/char

Further characteristics (e.g. electrical endurance, switching frequency)

http://www.automation.siemens.com/bilddb/index.aspx?view=Search&mlfb=3RV1011-1BA10&objecttype=14&gridview=view1







last modified: 4/12/2024 🖸

