## **SIEMENS**

Data sheet 3RV1011-1AA10



Circuit breaker size S00 for motor protection, CLASS 10 A-release 1.1...1.6 A N-release 21 A Screw terminal Standard switching capacity

product brand name	SIRIUS
product designation	Circuit breaker
design of the product	For motor protection
product type designation	3RV1
General technical data	O.C.
size of the circuit-breaker	\$00
size of contactor can be combined company-specific	S00
product extension auxiliary switch	Yes
power loss [W] for rated value of the current	165
at AC in hot operating state	7.25 W
	7.25 W 2.4 W
at AC in hot operating state per pole  including voltage with degree of pollution 3 at AC reted volume.	690 V
insulation voltage with degree of pollution 3 at AC rated value	
surge voltage resistance rated value	6 kV
mechanical service life (operating cycles)	400,000
of the main contacts typical	100 000
of auxiliary contacts typical	100 000
electrical endurance (operating cycles) typical	100 000
reference code according to IEC 81346-2	Q
Substance Prohibitance (Date)	01/01/2013
SVHC substance name	Lead - 7439-92-1
Ambient conditions	
installation altitude at height above sea level maximum	2 000 m
ambient temperature	
during operation	-20 +60 °C
during storage	-50 +80 °C
during transport	-50 +80 °C
relative humidity during operation	10 95 %
fain circuit	
number of poles for main current circuit	3
adjustable current response value current of the current- dependent overload release	1.1 1.6 A
operating voltage	
rated value	20 690 V
<ul> <li>at AC-3 rated value maximum</li> </ul>	690 V
• at AC-3e rated value maximum	690 V
operating frequency rated value	50 60 Hz
operating frequency fated value	30 00 HZ
operating frequency fated value	1.6 A
<u> </u>	
operational current rated value	

operating power	
• at AC-3	
— at 230 V rated value	0.3 kW
— at 400 V rated value	0.55 kW
— at 500 V rated value	0.8 kW
— at 690 V rated value	0.8 kW
• at AC-3e	
— at 230 V rated value	0.3 kW
— at 400 V rated value	0.55 kW
— at 500 V rated value	0.8 kW
— at 690 V rated value	0.8 kW
operating frequency	
• at AC-3 maximum	15 1/h
• at AC-3e maximum	15 1/h
Auxiliary circuit	
number of CO contacts for auxiliary contacts	0
Protective and monitoring functions	
product function	
ground fault detection	No
phase failure detection	Yes
trip class	CLASS 10
design of the overload release	thermal
maximum short-circuit current breaking capacity (Icu)	
• at AC at 240 V rated value	100 kA
at AC at 400 V rated value	100 kA
at AC at 500 V rated value	100 kA
at AC at 690 V rated value	2 kA
operating short-circuit current breaking capacity (Ics) at AC	
at 240 V rated value	100 kA
at 400 V rated value	100 kA
at 500 V rated value	100 kA
at 690 V rated value	2 kA
response value current of instantaneous short-circuit trip unit	21 A
UL/CSA ratings	
full-load current (FLA) for 3-phase AC motor	
at 480 V rated value	16 A
at 600 V rated value     at 600 V rated value	1.6 A 1.6 A
yielded mechanical performance [hp]	1.0 A
• for single-phase AC motor	
— at 230 V rated value	0.1 hp
• for 3-phase AC motor	υ. ι τιρ
•	1 hn
<ul><li>— at 460/480 V rated value</li><li>— at 575/600 V rated value</li></ul>	1 hp 0.8 hp
	υ.υ τιρ
Short-circuit protection	Voc
product function short circuit protection	Yes
design of the short-circuit trip	magnetic
design of the fuse link for IT network for short-circuit protection of the main circuit	
• at 240 V	none required
• at 400 V	gL/gG 20 A
• at 500 V	gL/gG 20 A
• at 690 V	gL/gG 20 A
Installation/ mounting/ dimensions	9590 20 A
<u> </u>	any
mounting position	any
fastening method	screw and snap-on mounting onto 35 mm DIN rail according to DIN EN 60715
height	90 mm
width	45 mm
depth	75 mm
required spacing	
• for grounded parts at 400 V	20
— downwards	20 mm

— upwards	20 mm
— at the side	9 mm
• for live parts at 400 V	
— downwards	20 mm
— upwards	20 mm
— at the side	9 mm
• for grounded parts at 500 V	
— downwards	20 mm
— upwards	20 mm
— at the side	9 mm
• for live parts at 500 V	
— downwards	20 mm
— upwards	20 mm
— at the side	9 mm
• for grounded parts at 690 V	· ·····
— downwards	20 mm
— upwards	20 mm
— backwards	0 mm
— at the side	9 mm
— forwards	0 mm
for live parts at 690 V	
— downwards	20 mm
— upwards	20 mm
— upwards — backwards	0 mm
— at the side	9 mm
— forwards	0 mm
Connections/ Terminals	Offiliti
type of electrical connection	across to the action of a
for main current circuit	screw-type terminals
arrangement of electrical connectors for main current circuit	Top and bottom
type of connectable conductor cross-sections	
• for main contacts	
for main contacts     — solid or stranded	2x (0,5 1,5 mm²), 2x (0,75 2,5 mm²), 2x (1 4 mm²)
— solid or stranded	2x (0,5 1,5 mm²), 2x (0,75 2,5 mm²), 2x (1 4 mm²) 2x (0.5 1.5 mm²), 2x (0.75 2.5 mm²)
solid or stranded     finely stranded with core end processing	2x (0,5 1,5 mm²), 2x (0,75 2,5 mm²), 2x (1 4 mm²) 2x (0.5 1.5 mm²), 2x (0.75 2.5 mm²)
— solid or stranded     — finely stranded with core end processing  type of connectable conductor cross-sections	
solid or stranded     finely stranded with core end processing	2x (0.5 1.5 mm²), 2x (0.75 2.5 mm²)
solid or stranded finely stranded with core end processing  type of connectable conductor cross-sections  • for auxiliary contacts solid or stranded	
solid or stranded finely stranded with core end processing  type of connectable conductor cross-sections  • for auxiliary contacts solid or stranded  tightening torque	2x (0.5 1.5 mm²), 2x (0.75 2.5 mm²)  2x (0.5 1.5 mm²), 2x (0.75 2.5 mm²)
solid or stranded finely stranded with core end processing  type of connectable conductor cross-sections  • for auxiliary contacts solid or stranded  tightening torque  • for main contacts with screw-type terminals	2x (0.5 1.5 mm²), 2x (0.75 2.5 mm²)  2x (0.5 1.5 mm²), 2x (0.75 2.5 mm²)  0.8 1.2 N·m
— solid or stranded — finely stranded with core end processing  type of connectable conductor cross-sections  • for auxiliary contacts — solid or stranded  tightening torque  • for main contacts with screw-type terminals • for auxiliary contacts with screw-type terminals	2x (0.5 1.5 mm²), 2x (0.75 2.5 mm²)  2x (0.5 1.5 mm²), 2x (0.75 2.5 mm²)  0.8 1.2 N·m  0.8 1.2 N·m
solid or stranded finely stranded with core end processing  type of connectable conductor cross-sections  • for auxiliary contacts solid or stranded  tightening torque  • for main contacts with screw-type terminals • for auxiliary contacts with screw-type terminals  size of the screwdriver tip	2x (0.5 1.5 mm²), 2x (0.75 2.5 mm²)  2x (0.5 1.5 mm²), 2x (0.75 2.5 mm²)  0.8 1.2 N·m
solid or stranded finely stranded with core end processing  type of connectable conductor cross-sections  • for auxiliary contacts solid or stranded  tightening torque  • for main contacts with screw-type terminals  • for auxiliary contacts with screw-type terminals  size of the screwdriver tip  design of the thread of the connection screw	2x (0.5 1.5 mm²), 2x (0.75 2.5 mm²)  2x (0.5 1.5 mm²), 2x (0.75 2.5 mm²)  0.8 1.2 N·m  0.8 1.2 N·m  Pozidriv size 2
solid or stranded finely stranded with core end processing  type of connectable conductor cross-sections  • for auxiliary contacts solid or stranded  tightening torque  • for main contacts with screw-type terminals • for auxiliary contacts with screw-type terminals  size of the screwdriver tip  design of the thread of the connection screw • for main contacts	2x (0.5 1.5 mm²), 2x (0.75 2.5 mm²)  2x (0.5 1.5 mm²), 2x (0.75 2.5 mm²)  0.8 1.2 N·m  0.8 1.2 N·m
— solid or stranded — finely stranded with core end processing  type of connectable conductor cross-sections  • for auxiliary contacts — solid or stranded  tightening torque  • for main contacts with screw-type terminals • for auxiliary contacts with screw-type terminals  size of the screwdriver tip  design of the thread of the connection screw • for main contacts  Safety related data	2x (0.5 1.5 mm²), 2x (0.75 2.5 mm²)  2x (0.5 1.5 mm²), 2x (0.75 2.5 mm²)  0.8 1.2 N·m  0.8 1.2 N·m  Pozidriv size 2  M3
— solid or stranded — finely stranded with core end processing  type of connectable conductor cross-sections  • for auxiliary contacts — solid or stranded  tightening torque  • for main contacts with screw-type terminals • for auxiliary contacts with screw-type terminals  size of the screwdriver tip  design of the thread of the connection screw • for main contacts  Safety related data  product function suitable for safety function	2x (0.5 1.5 mm²), 2x (0.75 2.5 mm²)  2x (0.5 1.5 mm²), 2x (0.75 2.5 mm²)  0.8 1.2 N·m  0.8 1.2 N·m  Pozidriv size 2
solid or stranded finely stranded with core end processing  type of connectable conductor cross-sections  • for auxiliary contacts solid or stranded  tightening torque  • for main contacts with screw-type terminals • for auxiliary contacts with screw-type terminals  size of the screwdriver tip  design of the thread of the connection screw • for main contacts  Safety related data  product function suitable for safety function suitability for use	2x (0.5 1.5 mm²), 2x (0.75 2.5 mm²)  2x (0.5 1.5 mm²), 2x (0.75 2.5 mm²)  0.8 1.2 N·m  0.8 1.2 N·m  Pozidriv size 2  M3
— solid or stranded — finely stranded with core end processing  type of connectable conductor cross-sections  • for auxiliary contacts — solid or stranded  tightening torque  • for main contacts with screw-type terminals • for auxiliary contacts with screw-type terminals  size of the screwdriver tip  design of the thread of the connection screw • for main contacts  Safety related data  product function suitable for safety function  suitability for use • safety-related switching on	2x (0.5 1.5 mm²), 2x (0.75 2.5 mm²)  2x (0.5 1.5 mm²), 2x (0.75 2.5 mm²)  0.8 1.2 N·m  0.8 1.2 N·m  Pozidriv size 2  M3  Yes
— solid or stranded — finely stranded with core end processing  type of connectable conductor cross-sections  • for auxiliary contacts — solid or stranded  tightening torque  • for main contacts with screw-type terminals • for auxiliary contacts with screw-type terminals  size of the screwdriver tip  design of the thread of the connection screw • for main contacts  Safety related data  product function suitable for safety function  suitability for use • safety-related switching OFF	2x (0.5 1.5 mm²), 2x (0.75 2.5 mm²)  2x (0.5 1.5 mm²), 2x (0.75 2.5 mm²)  0.8 1.2 N·m  0.8 1.2 N·m  Pozidriv size 2  M3  Yes  No  Yes
— solid or stranded — finely stranded with core end processing  type of connectable conductor cross-sections  • for auxiliary contacts — solid or stranded  tightening torque  • for main contacts with screw-type terminals • for auxiliary contacts with screw-type terminals  size of the screwdriver tip  design of the thread of the connection screw • for main contacts  Safety related data  product function suitable for safety function  suitability for use • safety-related switching on • safety-related switching OFF  service life maximum	2x (0.5 1.5 mm²), 2x (0.75 2.5 mm²)  2x (0.5 1.5 mm²), 2x (0.75 2.5 mm²)  0.8 1.2 N·m  0.8 1.2 N·m  Pozidriv size 2  M3  Yes  No  Yes  10 a
— solid or stranded — finely stranded with core end processing  type of connectable conductor cross-sections  • for auxiliary contacts — solid or stranded  tightening torque  • for main contacts with screw-type terminals • for auxiliary contacts with screw-type terminals  size of the screwdriver tip  design of the thread of the connection screw • for main contacts  Safety related data  product function suitable for safety function  suitability for use • safety-related switching on • safety-related switching OFF  service life maximum  test wear-related service life necessary	2x (0.5 1.5 mm²), 2x (0.75 2.5 mm²)  2x (0.5 1.5 mm²), 2x (0.75 2.5 mm²)  0.8 1.2 N·m  0.8 1.2 N·m  Pozidriv size 2  M3  Yes  No  Yes
— solid or stranded — finely stranded with core end processing  type of connectable conductor cross-sections  • for auxiliary contacts — solid or stranded  tightening torque  • for main contacts with screw-type terminals • for auxiliary contacts with screw-type terminals size of the screwdriver tip  design of the thread of the connection screw • for main contacts  Safety related data product function suitable for safety function suitability for use • safety-related switching on • safety-related switching OFF service life maximum test wear-related service life necessary proportion of dangerous failures	2x (0.5 1.5 mm²), 2x (0.75 2.5 mm²)  2x (0.5 1.5 mm²), 2x (0.75 2.5 mm²)  0.8 1.2 N·m  0.8 1.2 N·m  Pozidriv size 2  M3  Yes  No  Yes  10 a  Yes
— solid or stranded — finely stranded with core end processing  type of connectable conductor cross-sections  • for auxiliary contacts — solid or stranded  tightening torque  • for main contacts with screw-type terminals • for auxiliary contacts with screw-type terminals size of the screwdriver tip  design of the thread of the connection screw • for main contacts  Safety related data  product function suitable for safety function  suitability for use • safety-related switching on • safety-related switching OFF  service life maximum  test wear-related service life necessary  proportion of dangerous failures • with low demand rate according to SN 31920	2x (0.5 1.5 mm²), 2x (0.75 2.5 mm²)  2x (0.5 1.5 mm²), 2x (0.75 2.5 mm²)  0.8 1.2 N·m  0.8 1.2 N·m  Pozidriv size 2  M3  Yes  No  Yes  10 a  Yes
— solid or stranded — finely stranded with core end processing  type of connectable conductor cross-sections  • for auxiliary contacts — solid or stranded  tightening torque  • for main contacts with screw-type terminals • for auxiliary contacts with screw-type terminals size of the screwdriver tip  design of the thread of the connection screw • for main contacts  Safety related data  product function suitable for safety function suitability for use • safety-related switching on • safety-related switching OFF service life maximum test wear-related service life necessary proportion of dangerous failures • with low demand rate according to SN 31920 • with high demand rate according to SN 31920	2x (0.5 1.5 mm²), 2x (0.75 2.5 mm²)  2x (0.5 1.5 mm²), 2x (0.75 2.5 mm²)  0.8 1.2 N·m  0.8 1.2 N·m  Pozidriv size 2  M3  Yes  No  Yes  10 a  Yes
— solid or stranded — finely stranded with core end processing  type of connectable conductor cross-sections  • for auxiliary contacts — solid or stranded  tightening torque  • for main contacts with screw-type terminals • for auxiliary contacts with screw-type terminals size of the screwdriver tip  design of the thread of the connection screw • for main contacts  Safety related data  product function suitable for safety function suitability for use • safety-related switching on • safety-related switching OFF service life maximum test wear-related service life necessary proportion of dangerous failures • with low demand rate according to SN 31920 • with high demand rate according to SN 31920  B10 value with high demand rate according to SN 31920	2x (0.5 1.5 mm²), 2x (0.75 2.5 mm²)  2x (0.5 1.5 mm²), 2x (0.75 2.5 mm²)  0.8 1.2 N·m  0.8 1.2 N·m  Pozidriv size 2  M3  Yes  No  Yes  10 a  Yes  40 %  50 %  5 000
— solid or stranded — finely stranded with core end processing  type of connectable conductor cross-sections  • for auxiliary contacts — solid or stranded  tightening torque  • for main contacts with screw-type terminals • for auxiliary contacts with screw-type terminals size of the screwdriver tip  design of the thread of the connection screw • for main contacts  Safety related data  product function suitable for safety function  suitability for use • safety-related switching on • safety-related switching OFF  service life maximum  test wear-related service life necessary  proportion of dangerous failures • with low demand rate according to SN 31920  • with high demand rate according to SN 31920  failure rate [FIT] with low demand rate according to SN 31920  failure rate [FIT] with low demand rate according to SN 31920	2x (0.5 1.5 mm²), 2x (0.75 2.5 mm²)  2x (0.5 1.5 mm²), 2x (0.75 2.5 mm²)  0.8 1.2 N·m  0.8 1.2 N·m  Pozidriv size 2  M3  Yes  No  Yes  10 a  Yes
— solid or stranded — finely stranded with core end processing  type of connectable conductor cross-sections  • for auxiliary contacts — solid or stranded  tightening torque  • for main contacts with screw-type terminals • for auxiliary contacts with screw-type terminals size of the screwdriver tip  design of the thread of the connection screw • for main contacts  Safety related data product function suitable for safety function  suitability for use • safety-related switching on • safety-related switching OFF  service life maximum  test wear-related service life necessary proportion of dangerous failures • with low demand rate according to SN 31920 • with high demand rate according to SN 31920  B10 value with high demand rate according to SN 31920  ISO 13849	2x (0.5 1.5 mm²), 2x (0.75 2.5 mm²)  2x (0.5 1.5 mm²), 2x (0.75 2.5 mm²)  0.8 1.2 N·m  0.8 1.2 N·m  Pozidriv size 2  M3  Yes  No Yes  10 a Yes  40 % 50 % 5 000 50 FIT
— solid or stranded — finely stranded with core end processing  type of connectable conductor cross-sections  • for auxiliary contacts — solid or stranded  tightening torque  • for main contacts with screw-type terminals • for auxiliary contacts with screw-type terminals size of the screwdriver tip  design of the thread of the connection screw • for main contacts  Safety related data product function suitable for safety function suitability for use • safety-related switching on • safety-related switching OFF  service life maximum test wear-related service life necessary proportion of dangerous failures • with low demand rate according to SN 31920 • with high demand rate according to SN 31920  B10 value with high demand rate according to SN 31920  failure rate [FIT] with low demand rate according to SN 31920  ISO 13849 device type according to ISO 13849-1	2x (0.5 1.5 mm²), 2x (0.75 2.5 mm²)  2x (0.5 1.5 mm²), 2x (0.75 2.5 mm²)  0.8 1.2 N·m  0.8 1.2 N·m  Pozidriv size 2  M3  Yes  No Yes  40 % 50 % 5 000 50 FIT
— solid or stranded — finely stranded with core end processing  type of connectable conductor cross-sections  • for auxiliary contacts — solid or stranded  tightening torque  • for main contacts with screw-type terminals • for auxiliary contacts with screw-type terminals size of the screwdriver tip  design of the thread of the connection screw • for main contacts  Safety related data product function suitable for safety function suitability for use • safety-related switching on • safety-related switching OFF service life maximum  test wear-related service life necessary proportion of dangerous failures • with low demand rate according to SN 31920 • with high demand rate according to SN 31920  B10 value with high demand rate according to SN 31920  failure rate [FIT] with low demand rate according to SN 31920  ISO 13849 device type according to ISO 13849-1 overdimensioning according to ISO 13849-2 necessary	2x (0.5 1.5 mm²), 2x (0.75 2.5 mm²)  2x (0.5 1.5 mm²), 2x (0.75 2.5 mm²)  0.8 1.2 N·m  0.8 1.2 N·m  Pozidriv size 2  M3  Yes  No Yes  10 a Yes  40 % 50 % 5 000 50 FIT
— solid or stranded — finely stranded with core end processing  type of connectable conductor cross-sections  • for auxiliary contacts — solid or stranded  tightening torque  • for main contacts with screw-type terminals • for auxiliary contacts with screw-type terminals size of the screwdriver tip  design of the thread of the connection screw • for main contacts  Safety related data product function suitable for safety function suitability for use • safety-related switching on • safety-related switching OFF  service life maximum test wear-related service life necessary proportion of dangerous failures • with low demand rate according to SN 31920 • with high demand rate according to SN 31920  B10 value with high demand rate according to SN 31920  failure rate [FIT] with low demand rate according to SN 31920  ISO 13849 device type according to ISO 13849-1	2x (0.5 1.5 mm²), 2x (0.75 2.5 mm²)  2x (0.5 1.5 mm²), 2x (0.75 2.5 mm²)  0.8 1.2 N·m  0.8 1.2 N·m  Pozidriv size 2  M3  Yes  No Yes  40 % 50 % 5 000 50 FIT

safety device type according to IEC 61508-2	Type A
Electrical Safety	
protection class IP on the front according to IEC 60529	IP20
touch protection on the front according to IEC 60529	finger-safe, for vertical contact from the front
Display	
display version for switching status	Rocker switch
Approvals Certificates	
General Product Approval	





Confirmation





<u>KC</u>

**General Product Ap-**

For use in hazardous locations

**Test Certificates** 

Marine / Shipping







Type Test Certificates/Test Report

**Special Test Certific-**<u>ate</u>



## Marine / Shipping













other

Railway **Environment** 

Confirmation

**Miscellaneous** 



**Special Test Certific-**<u>ate</u>

**Environmental Confirmations** 

## Further information

Information on the packaging

https://support.industry.siemen

Information- and Downloadcenter (Catalogs, Brochures,...)

https://www.siemens.com/ic10

Industry Mall (Online ordering system)

https://mall.industry.siemens.com/mall/en/en/Catalog/product?mlfb=3RV1011-1AA10

Cax online generator

http://support.automation.siemens.com/WW/CAXorder/default.aspx?lang=en&mlfb=3RV1011-1AA10

Service&Support (Manuals, Certificates, Characteristics, FAQs,...)

https://support.industry.siemens.com/cs/ww/en/ps/3RV1011-1AA10

Image database (product images, 2D dimension drawings, 3D models, device circuit diagrams, EPLAN macros, ...)

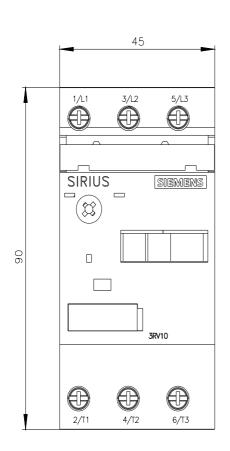
http://www.automation.siemens.com/bilddb/cax\_de.aspx?mlfb=3RV1011-1AA10&lang=en

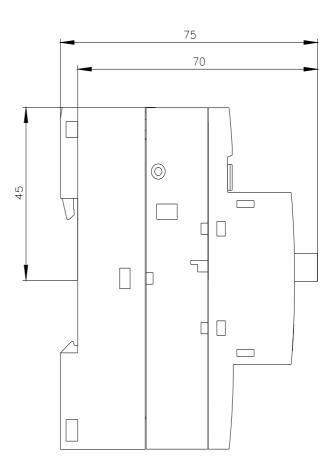
Characteristic: Tripping characteristics, I2t, Let-through current

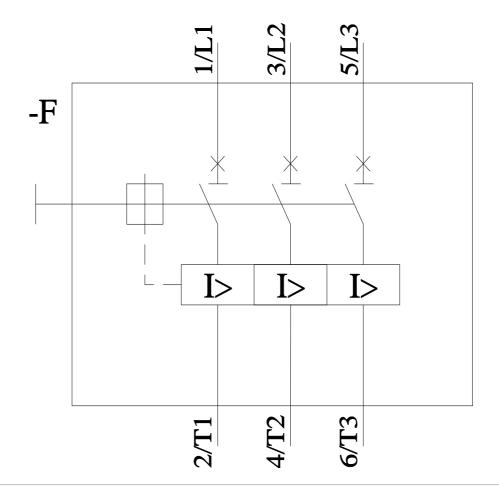
https://support.industry.siemens.com/cs/ww/en/ps/3RV1011-1AA10/c

Further characteristics (e.g. electrical endurance, switching frequency)

http://www.automation.siemens.com/bilddb/index.aspx?view=Search&mlfb=3RV1011-1AA10&objecttype=14&gridview=view1







last modified: 4/12/2024 🖸

