SIEMENS

Data sheet 3RT2038-1NP30



power contactor, AC-3e/AC-3, 80 A, 37 kW / 400 V, 3-pole, 175-280 V AC/DC, 50/60 Hz, with integrated varistor, auxiliary contacts: 1 NO + 1 NC, screw terminal, size: S2

product brand name	SIRIUS
product designation	Power contactor
product type designation	3RT2
General technical data	
size of contactor	S2
product extension	
 function module for communication 	No
auxiliary switch	Yes
power loss [W] for rated value of the current	
 at AC in hot operating state 	17.1 W
 at AC in hot operating state per pole 	5.7 W
 without load current share typical 	1 W
type of calculation of power loss depending on pole	quadratic
insulation voltage	
 of main circuit with degree of pollution 3 rated value 	690 V
 of auxiliary circuit with degree of pollution 3 rated value 	690 V
surge voltage resistance	
of main circuit rated value	6 kV
of auxiliary circuit rated value	6 kV
maximum permissible voltage for protective separation between coil and main contacts according to EN 60947-1	400 V
shock resistance at rectangular impulse	
• at AC	7.7g / 5 ms, 4.5g / 10 ms
• at DC	7.7g / 5 ms, 4.5g / 10 ms
shock resistance with sine pulse	
• at AC	12g / 5 ms, 7g / 10 ms
• at DC	12g / 5 ms, 7g / 10 ms
mechanical service life (operating cycles)	
of contactor typical	10 000 000
 of the contactor with added electronically optimized auxiliary switch block typical 	5 000 000
 of the contactor with added auxiliary switch block typical 	10 000 000
reference code according to IEC 81346-2	Q
Substance Prohibitance (Date)	10/01/2014
SVHC substance name	Lead - 7439-92-1 Lead monoxide (lead oxide) - 1317-36-8
Weight	1.127 kg
Ambient conditions	
installation altitude at height above sea level maximum	2 000 m
ambient temperature	
 during operation 	-25 +60 °C

during storage	-55 +80 °C
relative humidity minimum	10 %
relative humidity at 55 °C according to IEC 60068-2-30	95 %
maximum	
Environmental footprint	
Environmental Product Declaration(EPD)	Yes
Global Warming Potential [CO2 eq] total	107 kg
Global Warming Potential [CO2 eq] during manufacturing	5.88 kg
Global Warming Potential [CO2 eq] during operation	102 kg
Global Warming Potential [CO2 eq] after end of life	-0.988 kg
Main circuit	
number of poles for main current circuit	3
number of NO contacts for main contacts	3
operating voltage	
 at AC-3 rated value maximum 	690 V
at AC-3e rated value maximum	690 V
operational current	
at AC-1 at 400 V at ambient temperature 40 °C rated value	90 A
• at AC-1	00 A
— up to 690 V at ambient temperature 40 °C rated value	90 A
— up to 690 V at ambient temperature 60 °C rated value	80 A
• at AC-3	00 A
— at 400 V rated value	80 A
— at 500 V rated value	80 A
— at 690 V rated value● at AC-3e	58 A
— at 400 V rated value	80 A
— at 500 V rated value	80 A
— at 690 V rated value	58 A
• at AC-4 at 400 V rated value	55 A
at AC-5a up to 690 V rated value	79.2 A
at AC-5b up to 400 V rated value	66.4 A
• at AC-6a	70.4
— up to 230 V for current peak value n=20 rated value	70 A
— up to 400 V for current peak value n=20 rated value	70 A
— up to 500 V for current peak value n=20 rated value	70 A
— up to 690 V for current peak value n=20 rated value	58 A
• at AC-6a	46.7 A
 up to 230 V for current peak value n=30 rated value up to 400 V for current peak value n=30 rated value 	46.7 A 46.7 A
 up to 400 V for current peak value n=30 rated value up to 500 V for current peak value n=30 rated value 	46.7 A 46.7 A
— up to 690 V for current peak value n=30 rated value	46.7 A
minimum cross-section in main circuit at maximum AC-1 rated value	35 mm ²
operational current for approx. 200000 operating cycles at AC-4	
at 400 V rated value	30 A
at 690 V rated value	24 A
operational current	
at 1 current path at DC-1	
— at 24 V rated value	55 A
— at 60 V rated value	23 A
— at 110 V rated value	4.5 A
— at 220 V rated value	1 A
— at 440 V rated value	0.4 A
— at 600 V rated value	0.25 A
 with 2 current paths in series at DC-1 	
— at 24 V rated value	55 A
— at 60 V rated value	45 A

at 110 V ratiod value		
	— at 110 V rated value	45 A
• with 3 current paths in series at DC-1		
### with 3 current paths in series at DC-1 — at 24 V rated value — at 110 V rated value — at 110 V rated value — at 110 V rated value — at 600 V rated value —		
		0.8 A
	 with 3 current paths in series at DC-1 	
	— at 24 V rated value	55 A
al 220 Y rated value	— at 60 V rated value	55 A
	— at 110 V rated value	55 A
at 500 V rated value	— at 220 V rated value	45 A
• at 1 current path at DC-3 at DC-5 — at 22 V rated value — at 200 V rated value — at 400 V rated value — at 400 V rated value — at 400 V rated value — at 600 V rated value — at 100 V rated value — 55 A — at 220 V rated value — 100 V rat	— at 440 V rated value	2.9 A
	— at 600 V rated value	1.4 A
	at 1 current path at DC-3 at DC-5	
at 220 V rated value	— at 24 V rated value	35 A
at 440 V rated value	— at 60 V rated value	6 A
■ with 2 current paths in series at DC-3 at DC-5 ■ at 24 V rated value ■ at 100 V rated value ■ at 200 V rated value ■ at 220 V rated value ■ at 220 V rated value ■ at 200 V rated value ■ at 400 V rated value ■ at 600 V rated value ■ 55 A ■ at 60 V rated value ■ 55 A ■ at 110 V rated value ■ 55 A ■ at 110 V rated value ■ 55 A ■ at 110 V rated value ■ 55 A ■ at 110 V rated value ■ 55 A ■ at 110 V rated value ■ 57 A ■ at 110 V rated value ■ 37 KW ■ at AC-2 at 400 V rated value ■ 37 KW ■ at AC-3 A ■ at 230 V rated value ■ 37 KW ■ at AC-3 A ■ at 230 V rated value ■ 37 KW ■ at AC-3 A ■ at 300 V rated value ■ 37 KW ■ at AC-3 A ■ at 230 V rated value ■ 45 KW ■ at AC-3 A ■ at 200 V rated value ■ 45 KW ■ at AC-3 A ■ at 200 V rated value ■ 45 KW ■ at AC-3 A ■ at 400 V rated value ■ 45 KW ■ at AC-3 A ■ at 400 V rated value ■ 45 KW ■ at AC-3 A ■ at 400 V rated value ■ 45 KW ■ at AC-3 A ■ at 400 V rated value ■ 45 KW ■ at AC-3 A ■ at 400 V rated value ■ 45 KW ■ at 600 V rated value ■ 45 KW ■ at 600 V rated value ■ 45 KW ■ at 600 V rated value ■ 45 KW ■ at 600 V rated value ■ 45 KW ■ at 600 V rated value ■ 45 KW ■ at 600 V rated value ■ 45 KW ■ at 600 V rated value ■ 45 KW ■ at 600 V rated value ■ 45 KW ■ at 600 V rated value ■ 45 KW ■ at 600 V rated value ■ 45 KW ■ at 600 V rated value ■ 45 KW ■ at 600 V rated value ■ 45 KW ■ at 600 V rated value ■ 45 KW ■ at 600 V rated value ■ 45 KW ■ at 600 V rated value ■ 45 KW ■ at 600 V rated value ■ 45 KW ■ at 600 V rated value ■ 45 KW ■ at 600 V rated value ■ 45 KW ■ at 600 V rated value ■ 400 V	— at 220 V rated value	1 A
• with 2 current paths in series at DC-3 at DC-5 — at 224 V rated value — at 10 V rated value — at 110 V rated value — at 120 V rated value — at 1200 V rated value — at 600 V rated value — at 600 V rated value — at 600 V rated value — at 100 V rated value — 55 A — at 220 V rated value — 55 A — at 220 V rated value — 55 A — at 120 V rated value — 55 A — at 100 V rated value — 55 A — at 100 V rated value — 55 A — at 100 V rated value — 57 A — at 100 V rated value — 58 A — at 100 V rated value — 58 A — at 100 V rated value — 58 A — at 100 V rated value — 58 A — at 100 V rated value — 58 A — at 400 V rated value — 58 A — at 200 V rated value — 58 A — at 200 V rated value — 58 A — at 200 V rated value — 58 A — at 200 V rated value — 58 A — at 200 V rated value — 58 A — at 200 V rated value — 58 A — at 200 V rated value — 58 A — at 200 V rated value — 58 A — at 200 V rated value — 58 A — 58 A — at 200 V rated value — 58 A — 69 A	— at 440 V rated value	0.1 A
	— at 600 V rated value	0.06 A
	 with 2 current paths in series at DC-3 at DC-5 	
	— at 24 V rated value	55 A
	— at 60 V rated value	45 A
	— at 110 V rated value	25 A
	— at 220 V rated value	5 A
* with 3 current paths in series at DC-3 at DC-5	— at 440 V rated value	0.27 A
at 24 V rated value 55 A	— at 600 V rated value	0.16 A
- at 60 V rated value 55 A - at 110 V rated value 55 A - at 220 V rated value 0.6 A - at 440 V rated value 0.6 A - at 600 V rated value 0.35 A operating power - at 600 V rated value 37 kW - at 600 V rated value 22 kW - at 600 V rated value 37 kW - at 600 V rated value 45 kW - at 600 V rated value 45 kW operating power for approx. 200000 operating cycles at AC-44 - at 400 V rated value 21.8 kW operating apparent power at AC-6a - up to 230 V for current peak value n=20 rated value 48.8 kW - up to 400 V for current peak value n=20 rated value 60.6 kW - up to 650 V for current peak value n=20 rated value 60.8 kW - up to 650 V for current peak value n=30 rated value 60.8 kW - up to 650 V for current peak value n=30 rated value 53.8 kW operating apparent power at AC-6a - up to 500 V for current peak value n=30 rated value 53.8 kW operating apparent power at AC-6a - up to 500 V for current peak value n=30 rated value 53.8 kW operating apparent power at AC-6a - up to 500 V for current peak value n=30 rated value 53.8 kW operating apparent power at AC-6a - up to 500 V for current peak value n=30 rated value 53.8 kW operating apparent power at AC-6a - up to 500 V for current peak value n=30 rated value 55.8 kW short-time withstand current in cold operating state up to 400 V for current peak value n=30 rated value 55.8 kW short-time withstand current in cold operating state up to 400 V for current peak value n=30 rated value 55.8 kW short-time withstand current in	 with 3 current paths in series at DC-3 at DC-5 	
- at 110 V rated value 25 A	— at 24 V rated value	55 A
	— at 60 V rated value	55 A
— at 440 V rated value	— at 110 V rated value	55 A
operating power • at AC-2 at 400 V rated value • at AC-3 — at 230 V rated value — at 400 V rated value — at 690 V rated value — at 690 V rated value — at 690 V rated value — at 230 V rated value — at 690 V rated value — at 690 V rated value — at 400 V rated value — at 500 V rated value — at 500 V rated value — at 690 V rated value • up to 230 V for current peak value n=20 rated value • up to 500 V for current peak value n=20 rated value • up to 500 V for current peak value n=20 rated value • up to 500 V for current peak value n=30 rated value • up to 500 V for current peak value n=30 rated value • up to 500 V for current peak value n=30 rated value • up to 500 V for current peak value n=30 rated value • up to 500 V for current peak value n=30 rated value • up to 500 V for current peak value n=30 rated value • up to 500 V for current peak value n=30 rated value • up to 500 V for current peak value n=30 rated value • up to 500 V for current peak value n=30 rated value • up to 500 V for current peak value n=30 rated value • up to 500 V for current peak value n=30 rated value • up to 690 V for current peak value n=30 rated value • up to 690 V for current peak value n=30 rated value • up to 690 V for current peak value n=30 rated value • up to 690 V for current peak value n=30 rated value • up to 690 V for current peak value n=30 rated value • up to 690 V for current peak value n=30 rated value • up to 690 V for current peak value n=30 rated value • up to 690 V for current peak value n=30 rated value • up to 690 V for current peak value n=30 rated value • up to 690 V for current peak value n=30 rated value	— at 220 V rated value	25 A
e at AC-2 at 400 V rated value e at AC-3 — at 230 V rated value — at 400 V rated value — at 500 V rated value — at 500 V rated value — at 690 V rated value — at 690 V rated value — at 400 V rated value — at 400 V rated value — at 400 V rated value — at 500 V rated value — at 600 V rated value — 21.8 kW operating power for approx. 200000 operating cycles at AC-4 • at 400 V rated value • at 600 V rated value • at 600 V rated value • 21.8 kW operating apparent power at AC-6a • up to 230 V for current peak value n=20 rated value • up to 500 V for current peak value n=20 rated value • up to 600 V for current peak value n=20 rated value • up to 600 V for current peak value n=20 rated value • up to 500 V for current peak value n=30 rated value • up to 600 V for current peak value n=30 rated value • up to 500 V for current peak value n=30 rated value • up to 600 V for current peak value n=30 rated value • up to 500 V for current peak value n=30 rated value • up to 600 V for current peak value n=30 rated value • up to 600 V for current peak value n=30 rated value • up to 600 V for current peak value n=30 rated value • up to 600 V for current peak value n=30 rated value • up to 600 V for current peak value n=30 rated value • up to 600 V for current peak value n=30 rated value • up to 600 V for current peak value n=30 rated value • up to 600 V for current peak value n=30 rated value • up to 600 V for current peak value n=30 rated value • up to 600 V for current peak value n=30 rated value • up to 500 V for current peak value n=30 rated value • up to 500 V for current peak value n=30 rated value • up to 500 V for current peak value n=30 rated value • up to 500 V for current peak value n=30 rated value • up to 500 V for current peak value n=30 rated value	— at 440 V rated value	0.6 A
at AC-2 at 400 V rated value at AC-3 — at 230 V rated value — at 400 V rated value — at 690 V rated value — at 690 V rated value — at 690 V rated value — at 230 V rated value — at 690 V rated value — at 400 V rated value — at 230 V rated value — at 230 V rated value — at 400 V rated value — at 400 V rated value — at 690 V rated value	— at 600 V rated value	0.35 A
at AC-3 at 230 V rated value at 400 V rated value at 500 V rated value at 690 V rated value at 800 V rated value at AC-3e at 500 V rated value at 500 V rated value at 690 V rated value at 400 V rated value at 690 V rated value at	operating power	
- at 230 V rated value 22 kW - at 400 V rated value 37 kW - at 500 V rated value 45 kW • at AC-3e - at 230 V rated value 22 kW - at 400 V rated value 37 kW - at 690 V rated value 37 kW - at 500 V rated value 37 kW - at 690 V rated value 37 kW - at 690 V rated value 45 kW operating power for approx. 200000 operating cycles at AC-4 • at 400 V rated value 15.8 kW operating apparent power at AC-6a • up to 230 V for current peak value n=20 rated value 48.4 kVA • up to 500 V for current peak value n=20 rated value 69.3 kVA operating apparent power at AC-6a • up to 250 V for current peak value n=20 rated value 69.3 kVA oup to 500 V for current peak value n=30 rated value 69.3 kVA operating apparent power at AC-6a • up to 230 V for current peak value n=30 rated value 69.3 kVA operating apparent power at AC-6a • up to 500 V for current peak value n=30 rated value 69.3 kVA operating apparent power at AC-6a • up to 500 V for current peak value n=30 rated value 69.3 kVA operating apparent power at AC-6a • up to 500 V for current peak value n=30 rated value 78.6 kVA • up to 500 V for current peak value n=30 rated value 78.6 kVA • up to 500 V for current peak value n=30 rated value 78.6 kVA • up to 690 V for current peak value n=30 rated value 78.6 kVA • up to 690 V for current peak value n=30 rated value 78.6 kVA • up to 690 V for current peak value n=30 rated value 78.6 kVA • up to 690 V for current peak value n=30 rated value 78.6 kVA • up to 690 V for current peak value n=30 rated value 78.6 kVA • up to 690 V for current peak value n=30 rated value 78.6 kVA • up to 690 V for current peak value n=30 rated value 78.6 kVA • up to 690 V for current peak value n=30 rated value 78.6 kVA • up to 690 V for current peak value n=30 rated value 78.6 kVA • up to 690 V for current peak value n=30 rated value 79.6 kVA • up to 690 V for current peak value n=30 rated value 79.6 kVA • up to 690 V for current peak value n=30 rated value 79.6 kVA • up to 600 V for current peak value n=30 rated value 79.6 kVA • up to 600 V for cur	 at AC-2 at 400 V rated value 	37 kW
- at 400 V rated value 37 kW - at 500 V rated value 45 kW • at AC-3e - at 230 V rated value 22 kW - at 400 V rated value 37 kW - at 690 V rated value 22 kW - at 400 V rated value 37 kW - at 690 V rated value 45 kW operating power for approx. 200000 operating cycles at AC-4 • at 400 V rated value 45 kW operating power for approx. 200000 operating cycles at AC-4 • at 400 V rated value 21.8 kW operating apparent power at AC-6a • up to 230 V for current peak value n=20 rated value 48.4 kVA • up to 400 V for current peak value n=20 rated value 69.3 kVA operating apparent power at AC-6a • up to 690 V for current peak value n=20 rated value 69.3 kVA operating apparent power at AC-6a • up to 500 V for current peak value n=30 rated value 69.3 kVA operating apparent power at AC-6a • up to 500 V for current peak value n=30 rated value 69.3 kVA operating apparent power at AC-6a • up to 500 V for current peak value n=30 rated value 59.3 kVA operating apparent power at AC-6a • up to 500 V for current peak value n=30 rated value 55.8 kVA sup to 690 V for current peak value n=30 rated value 55.8 kVA short-time withstand current in cold operating state up to 40 °C • limited to 1 s switching at zero current maximum 1 298 A; Use minimum cross-section acc. to AC-1 rated value	• at AC-3	
- at 500 V rated value - at 690 V rated value 45 kW • at AC-3e - at 230 V rated value 22 kW - at 400 V rated value 37 kW - at 500 V rated value 37 kW - at 500 V rated value 45 kW operating power for approx. 200000 operating cycles at AC-4 • at 400 V rated value 9 at 690 V rated value 21.8 kW operating apparent power at AC-6a • up to 230 V for current peak value n=20 rated value 9 up to 500 V for current peak value n=20 rated value 9 up to 500 V for current peak value n=20 rated value 9 up to 690 V for current peak value n=20 rated value 9 up to 330 V for current peak value n=20 rated value 9 up to 690 V for current peak value n=20 rated value 9 up to 500 V for current peak value n=20 rated value 9 up to 330 V for current peak value n=20 rated value 9 up to 500 V for current peak value n=30 rated value 9 up to 500 V for current peak value n=30 rated value 9 up to 500 V for current peak value n=30 rated value 9 up to 500 V for current peak value n=30 rated value 9 up to 690 V for current peak value n=30 rated value 9 up to 690 V for current peak value n=30 rated value 9 up to 690 V for current peak value n=30 rated value 9 up to 690 V for current peak value n=30 rated value 9 up to 690 V for current peak value n=30 rated value 9 up to 690 V for current peak value n=30 rated value 9 up to 800 V for current peak value n=30 rated value 9 up to 690 V for current peak value n=30 rated value 9 up to 800 V for current peak value n=30 rated value 9 up to 800 V for current peak value n=30 rated value 9 up to 800 V for current peak value n=30 rated value 9 up to 800 V for current peak value n=30 rated value 9 up to 800 V for current peak value n=30 rated value 9 up to 800 V for current peak value n=30 rated value 9 up to 800 V for current peak value n=30 rated value 9 up to 800 V for current peak value n=30 rated value 9 up to 800 V for current peak value n=30 rated value 9 up to 800 V for current peak value n=30 rated value 9 up to 800 V for current peak value n=30 rated value 9 up to 800 V for current peak value n=3	— at 230 V rated value	22 kW
- at 690 V rated value • at AC-3e - at 230 V rated value - at 400 V rated value - at 500 V rated value - at 690 V rated value • at 400 V rated value • at 400 V rated value • at 690 V rated value • up to 230 V for current peak value n=20 rated value • up to 690 V for current peak value n=20 rated value • up to 690 V for current peak value n=20 rated value • up to 500 V for current peak value n=20 rated value • up to 690 V for current peak value n=30 rated value • up to 500 V for current peak value n=30 rated value • up to 500 V for current peak value n=30 rated value • up to 500 V for current peak value n=30 rated value • up to 500 V for current peak value n=30 rated value • up to 500 V for current peak value n=30 rated value • up to 500 V for current peak value n=30 rated value • up to 500 V for current peak value n=30 rated value • up to 500 V for current peak value n=30 rated value • up to 690 V for current peak value n=30 rated value • up to 690 V for current peak value n=30 rated value • up to 690 V for current peak value n=30 rated value • up to 690 V for current peak value n=30 rated value • up to 690 V for current peak value n=30 rated value • up to 690 V for current peak value n=30 rated value • up to 690 V for current peak value n=30 rated value • up to 690 V for current peak value n=30 rated value • up to 690 V for current peak value n=30 rated value • up to 690 V for current peak value n=30 rated value • up to 690 V for current peak value n=30 rated value • up to 690 V for current peak value n=30 rated value • up to 690 V for current peak value n=30 rated value • up to 690 V for current peak value n=30 rated value • up to 690 V for current peak value n=30 rated value • up to 690 V for current peak value n=30 rated value • up to 690 V for current peak value n=30 rated value	— at 400 V rated value	37 kW
at AC-3e — at 230 V rated value — at 400 V rated value — at 500 V rated value — at 690 V rated value • at 400 V rated value • at 400 V rated value • at 690 V rated value • up to 230 V for current peak value n=20 rated value • up to 500 V for current peak value n=20 rated value • up to 690 V for current peak value n=20 rated value • up to 690 V for current peak value n=20 rated value • up to 500 V for current peak value n=20 rated value • up to 500 V for current peak value n=30 rated value • up to 500 V for current peak value n=30 rated value • up to 500 V for current peak value n=30 rated value • up to 500 V for current peak value n=30 rated value • up to 690 V for current peak value n=30 rated value • up to 690 V for current peak value n=30 rated value • up to 690 V for current peak value n=30 rated value • up to 690 V for current peak value n=30 rated value • up to 690 V for current peak value n=30 rated value • up to 690 V for current peak value n=30 rated value • up to 690 V for current peak value n=30 rated value • to 55.8 kVA	— at 500 V rated value	37 kW
- at 230 V rated value - at 400 V rated value - at 500 V rated value - at 690 V rated value - at 690 V rated value	— at 690 V rated value	45 kW
- at 400 V rated value - at 500 V rated value - at 690 V rated value - at 690 V rated value operating power for approx. 200000 operating cycles at AC- at 400 V rated value • at 400 V rated value • at 690 V rated value • at 690 V rated value • at 690 V rated value • up to 230 V for current peak value n=20 rated value • up to 500 V for current peak value n=20 rated value • up to 690 V for current peak value n=20 rated value • up to 690 V for current peak value n=20 rated value • up to 400 V for current peak value n=30 rated value • up to 500 V for current peak value n=30 rated value • up to 690 V for current peak value n=30 rated value • up to 690 V for current peak value n=30 rated value • up to 690 V for current peak value n=30 rated value • up to 690 V for current peak value n=30 rated value • up to 690 V for current peak value n=30 rated value • up to 690 V for current peak value n=30 rated value • up to 690 V for current peak value n=30 rated value • up to 690 V for current peak value n=30 rated value • up to 690 V for current peak value n=30 rated value • up to 690 V for current peak value n=30 rated value • to 690 V for current peak value n=30 rated value • to 690 V for current peak value n=30 rated value • to 690 V for current peak value n=30 rated value • to 690 V for current peak value n=30 rated value • to 690 V for current peak value n=30 rated value • to 690 V for current peak value n=30 rated value • to 690 V for current peak value n=30 rated value • to 690 V for current peak value n=30 rated value • to 690 V for current peak value n=30 rated value • to 690 V for current peak value n=30 rated value • to 690 V for current peak value n=30 rated value • to 690 V for current peak value n=30 rated value • to 690 V for current peak value n=30 rated value	• at AC-3e	
- at 500 V rated value - at 690 V rated value operating power for approx. 200000 operating cycles at AC- 4 • at 400 V rated value • at 690 V rated value • up to 230 V for current peak value n=20 rated value • up to 400 V for current peak value n=20 rated value • up to 500 V for current peak value n=20 rated value • up to 500 V for current peak value n=20 rated value • up to 690 V for current peak value n=20 rated value • up to 230 V for current peak value n=30 rated value • up to 230 V for current peak value n=30 rated value • up to 400 V for current peak value n=30 rated value • up to 500 V for current peak value n=30 rated value • up to 500 V for current peak value n=30 rated value • up to 690 V for current peak value n=30 rated value • up to 690 V for current peak value n=30 rated value • up to 690 V for current peak value n=30 rated value • up to 690 V for current peak value n=30 rated value • up to 690 V for current peak value n=30 rated value • up to 690 V for current peak value n=30 rated value • up to 690 V for current peak value n=30 rated value • up to 690 V for current peak value n=30 rated value • up to 690 V for current peak value n=30 rated value • up to 690 V for current peak value n=30 rated value • up to 690 V for current peak value n=30 rated value • up to 690 V for current peak value n=30 rated value • up to 690 V for current peak value n=30 rated value • up to 690 V for current peak value n=30 rated value • up to 690 V for current peak value n=30 rated value • up to 690 V for current peak value n=30 rated value • up to 690 V for current peak value n=30 rated value	— at 230 V rated value	22 kW
- at 690 V rated value operating power for approx. 200000 operating cycles at AC-4 • at 400 V rated value • at 690 V rated value • up to 230 V for current peak value n=20 rated value • up to 400 V for current peak value n=20 rated value • up to 500 V for current peak value n=20 rated value • up to 690 V for current peak value n=20 rated value • 69.3 kVA operating apparent power at AC-6a • up to 230 V for current peak value n=30 rated value • up to 400 V for current peak value n=30 rated value • up to 500 V for current peak value n=30 rated value • up to 500 V for current peak value n=30 rated value • up to 690 V for current peak value n=30 rated value • up to 690 V for current peak value n=30 rated value • up to 690 V for current peak value n=30 rated value • 1298 A; Use minimum cross-section acc. to AC-1 rated value	— at 400 V rated value	37 kW
operating power for approx. 200000 operating cycles at AC- 4 • at 400 V rated value • at 690 V rated value 21.8 kW operating apparent power at AC-6a • up to 230 V for current peak value n=20 rated value • up to 400 V for current peak value n=20 rated value • up to 500 V for current peak value n=20 rated value • up to 690 V for current peak value n=20 rated value • up to 690 V for current peak value n=20 rated value • up to 230 V for current peak value n=20 rated value • up to 230 V for current peak value n=30 rated value • up to 400 V for current peak value n=30 rated value • up to 500 V for current peak value n=30 rated value • up to 500 V for current peak value n=30 rated value • up to 500 V for current peak value n=30 rated value • up to 690 V for current peak value n=30 rated value • up to 690 V for current peak value n=30 rated value • up to 690 V for current peak value n=30 rated value • up to 690 V for current peak value n=30 rated value • up to 690 V for current peak value n=30 rated value 55.8 kVA short-time withstand current in cold operating state up to 40 °C • limited to 1 s switching at zero current maximum 1 298 A; Use minimum cross-section acc. to AC-1 rated value	— at 500 V rated value	37 kW
at 400 V rated value at 690 V rated value 21.8 kW operating apparent power at AC-6a up to 230 V for current peak value n=20 rated value 48.4 kVA up to 400 V for current peak value n=20 rated value 48.4 kVA up to 500 V for current peak value n=20 rated value 60.6 kVA up to 690 V for current peak value n=20 rated value 69.3 kVA operating apparent power at AC-6a up to 230 V for current peak value n=30 rated value 18.6 kVA up to 400 V for current peak value n=30 rated value 32.3 kVA up to 500 V for current peak value n=30 rated value 55.8 kVA short-time withstand current in cold operating state up to 40 °C limited to 1 s switching at zero current maximum 1298 A; Use minimum cross-section acc. to AC-1 rated value	— at 690 V rated value	45 kW
 at 400 V rated value at 690 V rated value 21.8 kW operating apparent power at AC-6a up to 230 V for current peak value n=20 rated value up to 400 V for current peak value n=20 rated value up to 500 V for current peak value n=20 rated value up to 690 V for current peak value n=20 rated value up to 690 V for current peak value n=20 rated value 69.3 kVA Operating apparent power at AC-6a up to 230 V for current peak value n=30 rated value up to 400 V for current peak value n=30 rated value up to 500 V for current peak value n=30 rated value up to 500 V for current peak value n=30 rated value 40.4 kVA up to 690 V for current peak value n=30 rated value 55.8 kVA Short-time withstand current in cold operating state up to 40 °C limited to 1 s switching at zero current maximum 1 298 A; Use minimum cross-section acc. to AC-1 rated value 		
at 690 V rated value operating apparent power at AC-6a up to 230 V for current peak value n=20 rated value up to 400 V for current peak value n=20 rated value up to 500 V for current peak value n=20 rated value up to 690 V for current peak value n=20 rated value up to 690 V for current peak value n=20 rated value operating apparent power at AC-6a up to 230 V for current peak value n=30 rated value up to 400 V for current peak value n=30 rated value up to 500 V for current peak value n=30 rated value up to 500 V for current peak value n=30 rated value sup to 690 V for current peak value n=30 rated value up to 690 V for current peak value n=30 rated value short-time withstand current in cold operating state up to 40 °C e limited to 1 s switching at zero current maximum 1 298 A; Use minimum cross-section acc. to AC-1 rated value		
operating apparent power at AC-6a • up to 230 V for current peak value n=20 rated value • up to 400 V for current peak value n=20 rated value • up to 500 V for current peak value n=20 rated value • up to 690 V for current peak value n=20 rated value • up to 690 V for current peak value n=20 rated value • up to 230 V for current peak value n=30 rated value • up to 400 V for current peak value n=30 rated value • up to 500 V for current peak value n=30 rated value • up to 500 V for current peak value n=30 rated value • up to 690 V for current peak value n=30 rated value • up to 690 V for current peak value n=30 rated value • up to 690 V for current peak value n=30 rated value • up to 690 V for current peak value n=30 rated value • bimited to 1 s switching at zero current maximum 1 298 A; Use minimum cross-section acc. to AC-1 rated value		
 up to 230 V for current peak value n=20 rated value up to 400 V for current peak value n=20 rated value up to 500 V for current peak value n=20 rated value up to 690 V for current peak value n=20 rated value up to 690 V for current peak value n=20 rated value 69.3 kVA Operating apparent power at AC-6a up to 230 V for current peak value n=30 rated value up to 400 V for current peak value n=30 rated value up to 500 V for current peak value n=30 rated value up to 690 V for current peak value n=30 rated value to 40 kVA Short-time withstand current in cold operating state up to 40 °C limited to 1 s switching at zero current maximum 1 298 A; Use minimum cross-section acc. to AC-1 rated value 		21.8 kW
 up to 400 V for current peak value n=20 rated value up to 500 V for current peak value n=20 rated value up to 690 V for current peak value n=20 rated value 69.3 kVA Operating apparent power at AC-6a up to 230 V for current peak value n=30 rated value up to 400 V for current peak value n=30 rated value up to 500 V for current peak value n=30 rated value up to 690 V for current peak value n=30 rated value up to 690 V for current peak value n=30 rated value short-time withstand current in cold operating state up to 40 °C limited to 1 s switching at zero current maximum 1 298 A; Use minimum cross-section acc. to AC-1 rated value 		
up to 500 V for current peak value n=20 rated value up to 690 V for current peak value n=20 rated value 69.3 kVA operating apparent power at AC-6a up to 230 V for current peak value n=30 rated value up to 400 V for current peak value n=30 rated value up to 500 V for current peak value n=30 rated value up to 690 V for current peak value n=30 rated value vup to 690 V for current peak value n=30 rated value short-time withstand current in cold operating state up to 40 °C elimited to 1 s switching at zero current maximum 1 298 A; Use minimum cross-section acc. to AC-1 rated value	· · · · · · · · · · · · · · · · · · ·	
• up to 690 V for current peak value n=20 rated value operating apparent power at AC-6a • up to 230 V for current peak value n=30 rated value • up to 400 V for current peak value n=30 rated value • up to 500 V for current peak value n=30 rated value • up to 690 V for current peak value n=30 rated value • up to 690 V for current peak value n=30 rated value • up to 690 V for current peak value n=30 rated value • limited to 1 s switching at zero current maximum 1 298 A; Use minimum cross-section acc. to AC-1 rated value		
operating apparent power at AC-6a • up to 230 V for current peak value n=30 rated value • up to 400 V for current peak value n=30 rated value • up to 500 V for current peak value n=30 rated value • up to 690 V for current peak value n=30 rated value • up to 690 V for current peak value n=30 rated value 55.8 kVA short-time withstand current in cold operating state up to 40 °C • limited to 1 s switching at zero current maximum 1 298 A; Use minimum cross-section acc. to AC-1 rated value		
 up to 230 V for current peak value n=30 rated value up to 400 V for current peak value n=30 rated value up to 500 V for current peak value n=30 rated value up to 690 V for current peak value n=30 rated value up to 690 V for current peak value n=30 rated value short-time withstand current in cold operating state up to 40 °C limited to 1 s switching at zero current maximum 1 298 A; Use minimum cross-section acc. to AC-1 rated value 		69.3 kVA
 up to 400 V for current peak value n=30 rated value up to 500 V for current peak value n=30 rated value up to 690 V for current peak value n=30 rated value up to 690 V for current peak value n=30 rated value short-time withstand current in cold operating state up to 40 °C limited to 1 s switching at zero current maximum 1 298 A; Use minimum cross-section acc. to AC-1 rated value 		40.014
up to 500 V for current peak value n=30 rated value up to 690 V for current peak value n=30 rated value 55.8 kVA short-time withstand current in cold operating state up to 40 °C • limited to 1 s switching at zero current maximum 1 298 A; Use minimum cross-section acc. to AC-1 rated value		
• up to 690 V for current peak value n=30 rated value 55.8 kVA short-time withstand current in cold operating state up to 40 °C • limited to 1 s switching at zero current maximum 1 298 A; Use minimum cross-section acc. to AC-1 rated value		
short-time withstand current in cold operating state up to 40 °C • limited to 1 s switching at zero current maximum 1 298 A; Use minimum cross-section acc. to AC-1 rated value	· · · · · · · · · · · · · · · · · · ·	
40 °C ● limited to 1 s switching at zero current maximum 1 298 A; Use minimum cross-section acc. to AC-1 rated value		55.8 kVA
	40 °C	
• limited to 5 s switching at zero current maximum 898 A; Use minimum cross-section acc. to AC-1 rated value	-	
	 limited to 5 s switching at zero current maximum 	898 A; Use minimum cross-section acc. to AC-1 rated value

a limited to 10 a quitable at the survey of	CAO As Llea minimum areas acetian ace to AC 4 retails.
limited to 10 s switching at zero current maximum	640 A; Use minimum cross-section acc. to AC-1 rated value
limited to 30 s switching at zero current maximum	414 A; Use minimum cross-section acc. to AC-1 rated value
Iimited to 60 s switching at zero current maximum	333 A; Use minimum cross-section acc. to AC-1 rated value
no-load switching frequency	
• at AC	1 500 1/h
• at DC	1 500 1/h
operating frequency	
• at AC-1 maximum	700 1/h
• at AC-2 maximum	350 1/h
• at AC-3 maximum	500 1/h
at AC-3e maximum	500 1/h
at AC-4 maximum	150 1/h
Control circuit/ Control	
type of voltage of the control supply voltage	AC/DC
control supply voltage at AC	
• at 50 Hz rated value	175 280 V
at 60 Hz rated value	175 280 V
control supply voltage at DC rated value	175 280 V
operating range factor control supply voltage rated value of magnet coil at DC	
initial value	0.8
• full-scale value	1.1
operating range factor control supply voltage rated value of magnet coil at AC	
● at 50 Hz	0.8 1.1
• at 60 Hz	0.8 1.1
design of the surge suppressor	with varistor
inrush current peak	5 A
duration of inrush current peak	30 μs
locked-rotor current mean value	0.2 A
locked-rotor current peak	0.42 A
duration of locked-rotor current	230 ms
holding current mean value	6 mA
apparent pick-up power of magnet coil at AC	
• at 50 Hz	40 VA
• at 60 Hz	40 VA
apparent holding power	
 at minimum rated control supply voltage at DC 	2 VA
 at maximum rated control supply voltage at DC 	2 VA
apparent holding power	
at minimum rated control supply voltage at AC	
— at 50 Hz	2 VA
— at 60 Hz	2 VA
 at maximum rated control supply voltage at AC 	
— at 50 Hz	2 VA
— at 60 Hz	2 VA
apparent holding power of magnet coil at AC	
● at 50 Hz	2 VA
● at 60 Hz	2 VA
inductive power factor with the holding power of the coil	
● at 50 Hz	0.95
● at 60 Hz	0.95
closing power of magnet coil at DC	23 W
holding power of magnet coil at DC	1 W
closing delay	
• at AC	35 110 ms
• at DC	35 110 ms
opening delay	
• at AC	30 55 ms
• at DC	30 55 ms
arcing time	10 20 ms

control version of the switch operating mechanism	Standard A1 - A2
Auxiliary circuit	
number of NC contacts for auxiliary contacts instantaneous	1
contact	
number of NO contacts for auxiliary contacts instantaneous	1
contact	40.4
operational current at AC-12 maximum	10 A
operational current at AC-15	
• at 230 V rated value	10 A
• at 400 V rated value	3 A
• at 500 V rated value	2 A
at 690 V rated value	1 A
operational current at DC-12	
• at 24 V rated value	10 A
 at 48 V rated value 	6 A
 at 60 V rated value 	6 A
 at 110 V rated value 	3 A
• at 125 V rated value	2 A
• at 220 V rated value	1 A
at 600 V rated value	0.15 A
operational current at DC-13	
• at 24 V rated value	10 A
 at 48 V rated value 	2 A
• at 60 V rated value	2 A
at 110 V rated value	1 A
at 125 V rated value	0.9 A
at 220 V rated value	0.3 A
• at 600 V rated value	0.1 A
contact reliability of auxiliary contacts	1 faulty switching per 100 million (17 V, 1 mA)
UL/CSA ratings	
full-load current (FLA) for 3-phase AC motor	
at 480 V rated value	65 A
at 600 V rated value	62 A
yielded mechanical performance [hp]	
for single-phase AC motor	
— at 110/120 V rated value	5 hp
— at 230 V rated value	15 hp
• for 3-phase AC motor	
— at 200/208 V rated value	20 hp
— at 220/230 V rated value	25 hp
— at 460/480 V rated value	50 hp
— at 575/600 V rated value	60 hp
contact rating of auxiliary contacts according to UL	A600 / P600
Short-circuit protection	
design of the fuse link	
for short-circuit protection of the main circuit	0.000 / (000 / (000 /))
with type of coordination 1 required	gG: 250 A (690 V, 100 kA), aM: 160 A (690 V, 100 kA), BS88: 200 A (415 V, 80 kA)
 — with type of assignment 2 required 	gG: 160A (690V,100kA), aM: 80A (690V,100kA), BS88: 125A (415V,80kA)
• for short-circuit protection of the auxiliary switch required	gG: 10 A (500 V, 1 kA)
Installation/ mounting/ dimensions	
mounting position	+/-180° rotation possible on vertical mounting surface; can be tilted forward and backward by +/- 22.5° on vertical mounting surface
fastening method	screw and snap-on mounting onto 35 mm DIN rail according to DIN EN 60715
height	114 mm
width	55 mm
depth	130 mm
<u> </u>	100 11/111
required spacing	
with side-by-side mounting	40
— forwards	10 mm
— upwards	10 mm
— downwards	10 mm

— at the side	0 mm
 for grounded parts 	
— forwards	10 mm
— upwards	10 mm
— at the side	6 mm
— downwards	10 mm
• for live parts	
— forwards	10 mm
— upwards	10 mm
— downwards	10 mm
— at the side	6 mm
Connections/ Terminals	
type of electrical connection	
for main current circuit	screw-type terminals
for auxiliary and control circuit	screw-type terminals
at contactor for auxiliary contacts	Screw-type terminals
of magnet coil	Screw-type terminals
type of connectable conductor cross-sections	Colow type terminals
for main contacts	
	2v /1 35 mm²\ 1v /1 50 mm²\
— solid or stranded	2x (1 35 mm²), 1x (1 50 mm²)
— finely stranded with core end processing	2x (1 25 mm²), 1x (1 35 mm²)
for AWG cables for main contacts	2x (18 2), 1x (18 1)
connectable conductor cross-section for main contacts	
finely stranded with core end processing	1 35 mm²
connectable conductor cross-section for auxiliary contacts	
 solid or stranded 	0.5 2.5 mm ²
finely stranded with core end processing	0.5 2.5 mm ²
type of connectable conductor cross-sections	
 for auxiliary contacts 	
— solid or stranded	2x (0.5 1.5 mm²), 2x (0.75 2.5 mm²)
 finely stranded with core end processing 	2x (0.5 1.5 mm²), 2x (0.75 2.5 mm²)
 for AWG cables for auxiliary contacts 	2x (20 16), 2x (18 14)
AWG number as coded connectable conductor cross section	
for main contacts	18 1
 for auxiliary contacts 	20 14
Safety related data	
product function	
 mirror contact according to IEC 60947-4-1 	Yes
 positively driven operation according to IEC 60947-5-1 	No
suitable for safety function	Yes
suitability for use safety-related switching OFF	Yes
service life maximum	20 a
test wear-related service life necessary	Yes
	100
proportion of dangerous failures	40.0%
with low demand rate according to SN 31920 with high degrand rate according to SN 31920	40 %
with high demand rate according to SN 31920 P40 and the particular demand rate according to SN 31920 P40 and the particular demand rate according to SN 31920 P40 and the particular demand rate according to SN 31920	73 %
B10 value with high demand rate according to SN 31920	1 000 000
failure rate [FIT] with low demand rate according to SN 31920	100 FIT
ISO 13849	
device type according to ISO 13849-1	3
overdimensioning according to ISO 13849-2 necessary	Yes
IEC 61508	
safety device type according to IEC 61508-2	Type A
Electrical Safety	
Electrical Safety protection class IP on the front according to IEC 60529	IP20
	IP20 finger-safe, for vertical contact from the front
protection class IP on the front according to IEC 60529	







Confirmation



Miscellaneous

General Product Approval

EMV

Functional Saftey

Test Certificates

<u>KC</u>





Type Examination Certificate

Special Test Certific-<u>ate</u>

Type Test Certificates/Test Report

Marine / Shipping













other

Railway

Dangerous goods

Environment

Confirmation

Confirmation

Special Test Certificate

Transport Information



Environmental Con-firmations

Information on the packaging

https://support.industry.siemens.com/cs/ww/en/view/109813875

Information- and Downloadcenter (Catalogs, Brochures,...)

https://www.siemens.com/ic10

Industry Mall (Online ordering system)

https://mall.industry.siemens.com/mall/en/en/Catalog/product?mlfb=3RT2038-1NP30

Cax online generator

 $\underline{\text{http://support.automation.siemens.com/WW/CAXorder/default.aspx?lang=en\&mlfb=3RT2038-1NP30}$

Service&Support (Manuals, Certificates, Characteristics, FAQs,...)

https://support.industry.siemens.com/cs/ww/en/ps/3RT2038-1NP30

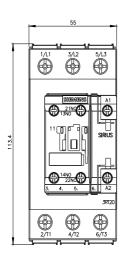
Image database (product images, 2D dimension drawings, 3D models, device circuit diagrams, EPLAN macros, ...)

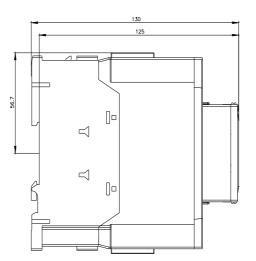
http://www.automation.siemens.com/bilddb/cax_de.aspx?mlfb=3RT2038-1NP30&lang=en

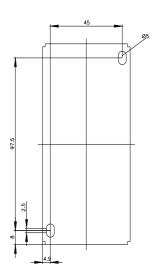
Characteristic: Tripping characteristics, I2t, Let-through current

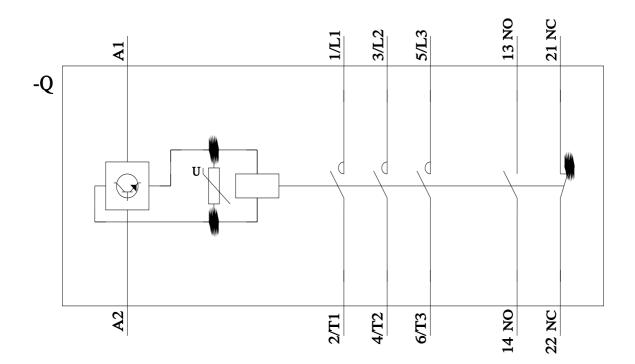
https://support.industry.siemens.com/cs/ww/en/ps/3RT2038-1NP30/char

Further characteristics (e.g. electrical endurance, switching frequency)
http://www.automation.siemens.com/bilddb/index.aspx?view=Search&mlfb=3RT2038-1NP30&objecttype=14&gridview=view1









last modified:

9/21/2024

